

By the female:pressure Trouble Makers

Version

1.5

Date

May 17, 2020

Authors

The Trouble Makers

SUMMARY

Background

The female:pressure FACTS survey is a continuous project, undertaken by volunteer members of the female:pressure network, that quantifies the gender distribution of artists performing at electronic music festivals worldwide. FACTS 2020 is the fourth edition of the survey, which was first published in 2013, and updated in 2015 and 2017.

Methods

Data was provided by the female:pressure Trouble Makers, female:pressure members, and festival organisers. Gender proportions for each festival are assessed for female, male, non-binary, and mixed acts [non-binary for data starting 2017]. The number of acts are counted per slot of stage time. "Acts" include musical and visual artists or bands who appear on stage, as they are listed in the festival's program line-up.

Results

We collected data for 392 festival editions [of 159 different festivals] from 2017 to 2019. Adding this to the previous survey data, female:pressure has collected data for 675 festival editions [241 unique festivals in total] from 2012 to 2019 from 46 countries. The proportion of female acts rose from 9.2% in 2012 to 24.6% in 2019. Larger festivals tend to have lower proportions of female acts. Data for 2017 to 2019 show that publicly funded festivals and festivals with female artistic directors have higher proportions of female acts.

Conclusion

We see a steady rise in female acts in electronic music festivals over the past eight years. However, only 25% of all acts are female in comparison to 65% male acts.

01.

Background p.4

02.

Introduction p.4

03. Methods p.6

Aims and Objectives Data Collection Data Analysis 04.
Results p.8

Gender Proportions of Festival Acts
Gender Proportions Over Time
Gender Proportions for Different Regions
Gender Proportions by Country
Gender Proportions by Size of Line-Up
Gender Proportions by Gender of Festival Curators
Gender Proportions by Funding
Gender Proportions by Audience Size
Top 10 Festivals with Highest Female Proportions
Top 10 Festivals with Highest Male Proportions

05. Discussion p.18

Summary of Results
Comparison with Other Studies
Strengths and Limitations of the Survey
Questions that Remain Unanswered
Suggestions for Festival Organisers, Artistic
Directors, and Artists
Disclaimer

06. Acknowledgements p.22

07.

Appendices p.23

Results for All Festivals by Year [2012 to 2019] **p.23**Results by Country and Year [2012 to 2019] **p.30**Results by Country, Festival and Year [2012 to 2019] **p.32**Ranking of Festivals by Highest Female Proportion [2017 to 2019] **p.39**Ranking of Festivals by Highest Male Proportion [2017 to 2019] **p.45**

01. Background

The female:pressure FACTS survey is a continuous project—undertaken by volunteer members of the female:pressure network—that quantifies the gender distribution of artists performing at electronic music festivals worldwide. FACTS 2020 is the fourth edition of the survey, which was first published in 2013 and updated in 2015 and 2017.

02. Introduction

The FACTS survey was initiated in 2013 to address and quantify the deficit in equal opportunity and visibility for female artists in the electronic music scene. The results of FACTS 2013 indicated that barely 10% of acts at electronic music festivals worldwide identified as female, opening up an international discussion about the state of women's opportunities in electronic music.

In 2015 and 2017, we updated and extended the survey. Although the inequities within the industry had become a popular topic of debate since the 2013 edition, FACTS 2015 demonstrated the continued underrepresentation of female artists at electronic music festivals. FACTS 2017 marked a new, more thorough approach to conducting and presenting the survey as the methods of data collection and analyses were more explicitly defined. The survey was more comprehensive than previous surveys, and the results showed an improving situation regarding the gender balance.

New to FACTS 2020 is the non-binary gender category, as well as data on: the attendance

numbers of a festival edition, whether or not it received public funding, and the gender(s) of its artistic director(s). We collected data from 2017, 2018, and 2019, with more editions from more regions around the globe than in previous FACTS editions. Over the course of 2018 and 2019 our team reached out to all festivals included at least once (in most cases three times), inviting festival organisers to participate by submitting their data. Thirty festival organisers responded, more than double the amount who responded for FACTS 2017. We can only speculate why this is, although we hope it is because of increasing publicity and research about gender equality in the music industry. We are happy to have more festivals responding to our call, as it reduces the amount of data that we need to collect ourselves.

In surveying more festivals in more countries than before, we may better see the extent to which inequality is a systemic issue. Structural sexism perpetuates inequality by creating barriers and disincentives for female and non-binary artists, limiting success in the arts to genres and media aligned with the status quo. While this phenomenon is receiving more media coverage today, we believe that measuring trends through the FACTS survey is necessary to understand developments in the electronic music scene and to hold decision-makers accountable within the industry.

In adding the non-binary* category to this survey, we confronted an important question during the data collection process: How should we address systemic bias in a direct manner without inadvertently reinforcing the reductive language commonly used? We had many discussions regarding the use of the terms "female," "non-binary," and "male," delving into the meanings that societies place upon these terms, and whether it was useful at all to categorise artists in this way. Ultimately, we adopted these three terms, despite being an organization that recognises a spectrum of genders beyond these categories, because the industry as a whole generally does not. To address the industry's inequality, therefore, necessitates the use of language of the industry.

Our FACTS survey, like the female:pressure network, is the result of grassroots activism, conducted independently from any organization and without external funding. The 2020 edition of the survey was undertaken by seven core volunteers, nicknamed the "Trouble Makers," with the aid of 28 helpers.

^{*} https://gender.wikia.org/wiki/non-binary

03. Methods

Aims and Objectives

The aim of the present survey was to assess the gender distribution among artists performing at electronic music festivals around the world.

Specifically, we wanted to:

- assess the gender proportions among artists performing at electronic music festivals taking place in the years 2017, 2018, and 2019;
- assess time trends in gender proportions from 2012 to 2019; and
- assess differences in these gender proportions for regions, countries, and other festival characteristics.

Gender proportions are assessed for female, male, non-binary, and mixed acts [non-binary only for data starting 2017].

Data Collection

Data was collected for all countries worldwide with no restrictions. We used a standardised online form to collect single sets of data for each festival edition.

The survey's focus is on electronic music festivals. The Trouble Makers assembled the list of festivals from previous FACTS surveys, lists of electronic music festivals found online, and suggestions from the female:pressure network and the general public. Festivals were included if they featured a mainly electronic music program. Once a festival was included, all acts were counted regardless of their musical genre.

For each festival, the following data were collected:

- Name of festival;
- World region;
- Country;
- City;
- Year;
- Number of female acts in the line-up;
- Number of male acts in the line-up;

- Number of non-binary acts in the line-up [starting in 2017];
- Number of mixed [two or more genders in one time slot] acts in the line-up;
- Number of unidentified [gender unknown] acts in the line-up;
- Whether public funding was received [starting in 2017];
- Number of attendees [starting in 2017]; and
- Gender of artistic directors [starting in 2017].

The number of acts were counted per slot of stage time. For example: Dasha Rush & Donato Dozzy back-to-back DJ-set: categorised as 1 mixed act. Electric indigo [audio] & Thomas Wagensommerer [video] a/v set: categorised as 1 mixed act. Lucrecia Dalt & Gudrun Gut live: categorised as 1 female act.

"Acts" include musical and visual artists or bands who appear on stage, as they are listed in the festival's program line-up. We did not count installations, film screenings, or discourse programmes.

For the purpose of this survey, gender data is distinguished and collected as female [persons using the pronouns she/her], non-binary [persons using the pronouns they/them, or other combinations], and male [persons using the pronouns he/him]. Transgender artists are categorised according to the gender pronouns used in artist bios, social media, etc. We used publicly available biographical data about the artists to determine what pronouns they used, either by visiting their websites and/or social media, or by searching for articles about the artist. Cis-male artists with female aliases/monikers were categorised as male artists if they use the pronouns he/him. In cases where an artist's pronouns or identity could not be found, the artist was categorised as "unidentified."

Data was provided by the Trouble Makers, female:pressure members, and festival organisers. Festival organisers were emailed standardised letters over the course of two years explaining the background and the purpose of the survey along with an invitation to enter their festival data into a short online form. To minimise data entry errors, we were able to verify about 18% of the newly

collected data [2017 to 2019] by a second or third data count. A margin of tolerance was set at 5% of the mean total number of acts per festival edition. The difference between the first and second count for each gender category should be equal to or less than the tolerance margin, otherwise a third [final] count was done.

Data Analysis

Data was analysed descriptively. Female, male, non-binary, mixed, and unidentified gender proportions are presented numerically and graphically: overall, by year, by country, by region, and by other festival characteristics. In addition, trends over time for specific festivals [with data for several time points] are presented. Mean [i.e., average] percentages are calculated by adding the number of acts for the specific gender divided by the total number of acts [times 100] for each festival. Due to rounding, numbers presented throughout this document may not precisely add up to 100%.

Festivals were also categorised and analysed by the total number of acts. To see if gender proportions vary with the size of the festival, we categorised festivals into three groups: small [up to 25 acts], medium [26 to 50 acts], or large [more than 50 acts], as well as into five more refined groups: very small [less than 20 acts], small [20 to 29 acts], medium [30 to 45 acts], large [46 to 90 acts], or very large [more than 90 acts].

For data from 2017 onwards, festivals were also categorised according to whether public funding was received, the audience size [attendance numbers], and the gender of the festival's artistic directors.

04. Results

In this edition of the survey, we collected data for 392 festival editions (of 159 different festivals) from 2017 to 2019. This includes 134 festival editions in 2017, 131 in 2018, and 127 in 2019. Adding this to the previous data, female:pressure has collected data for 675 festival editions [241 festivals] from 2012 to 2019 [Table 1].

Table 1. Number of festival editions [n,%] by year

Year	Number o	Number of festival editions					
	N	%					
2012	31	4.6					
2013	18	2.7					
2014	45	6.7					
2015	66	9.8					
2016	123	18.2					
2017	134	19.9					
2018	131	19.4					
2019	127	18.8					
Total	675	100.0					

For 2017 to 2019, festivals from 41 countries were included with 286 [73%] festival editions from Europe and 70 [17.9%] from North America. For 2012 to 2019, festivals from 46 countries were included. Data for 96 festivals was collected only once, while data for 24 festivals was collected at two time points [yearly editions]. For 36, 33, 29, 15, and 8 festivals data was provided at 3, 4, 5, 6, or 7 time points respectively.

The mean [i.e., average] festival size was 58 acts with a minimum of three and a maximum of 726 acts per festival. In total, 39,033 acts are included. For the current period of 2017 to 2019, festivals have a mean of 58 acts [minimum of three, maximum of 468] and a total of 22,651 acts.

Gender Proportions of Festival Acts

For the period from 2012 to 2019 overall, 17.3% of acts are female, 74.0% are male, 6.9% are mixed acts, and 1.5% are unidentified [i.e., acts where the gender could not be identified]. For the newly collected data for festivals from 2017 to 2019, there are 20.5% female acts, 0.6% non-binary acts, 70.3% male acts, 6.6% mixed, and 2.0% unidentified acts [Figure 1].

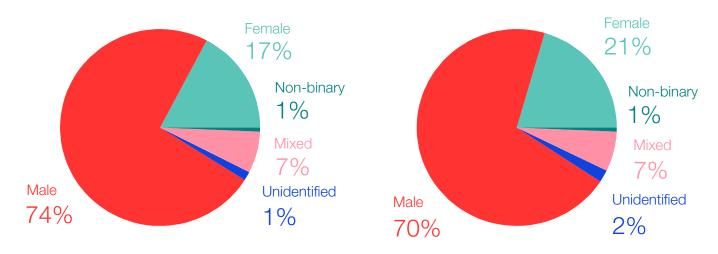


Figure 1. Gender proportions of festival acts [Left: 2012 to 2019. Right: 2017 to 2019]

Gender Proportions Over Time

From 2012 to 2019, there is an increase in the number of female artists and a decrease in the number of male artists [Figures 2 and 3].

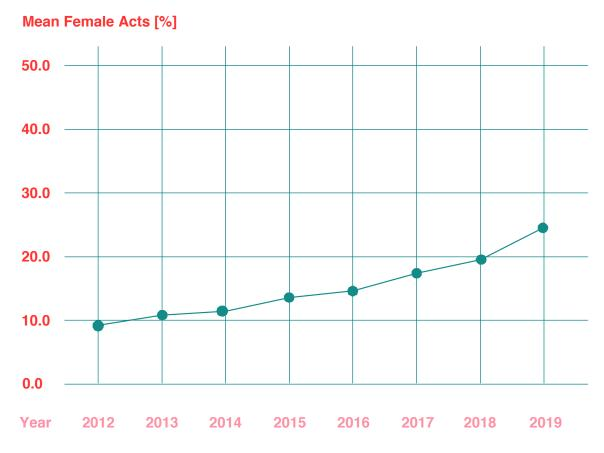
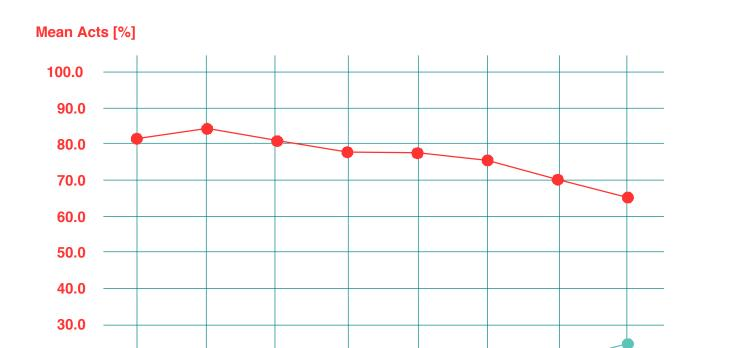


Figure 2. Female acts in % over time [2012 to 2019]






Figure 3. Female, male, non-binary, and mixed acts in % over time [2012 to 2019]

20.0

10.0

0.0

Table 2 shows the number of female, male, non-binary, mixed, and unidentified acts for each year from 2012 to 2019.

Table 2. Female, male, non-binary, mixed, and unidentified acts in % over time

Year	No. of Festivals	Female Mean %	Male Mean %	Non-binary Mean %	Mixed Mean %	Unidentified Mean %
2012	31	9.2%	81.5%		9.0%	0.3%
2013	18	10.9%	84.3%		4.5%	0.3%
2014	45	11.5%	80.9%		6.7%	0.8%
2015	66	13.6%	77.8%	·	7.6%	1.0%
2016	123	14.6%	77.6%		7.0%	0.7%
2017	134	17.4%	75.5%	0.4%	5.3%	1.3%
2018	131	19.5%	70.1%	0.8%	7.4%	2.1%
2019	127	24.6%	65.2%	0.7%	6.9%	2.5%
Total	675	17.3%	74.0%	0.6%	6.9%	1.5%

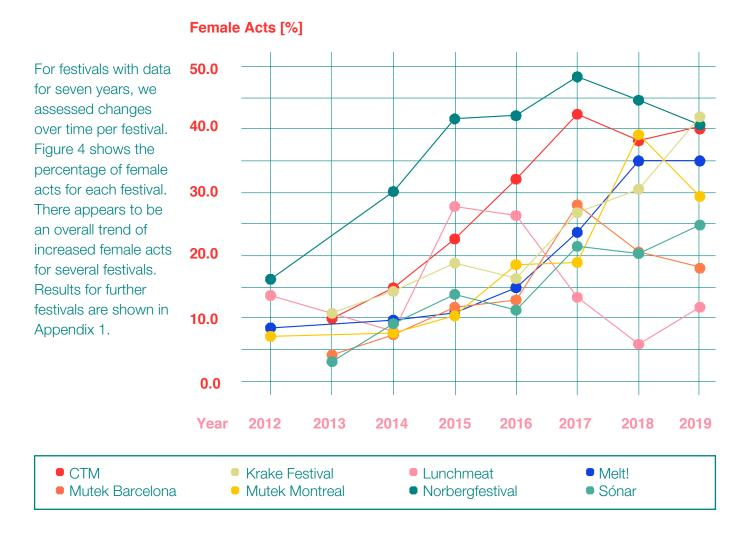


Figure 4. Female acts in % for festivals with data for seven years

Gender Proportions for Different Regions

Comparing festivals across regions from 2017 to 2019, there were 21.3% female acts at all European festivals and 17.9% female acts at North American festivals [Figure 5].

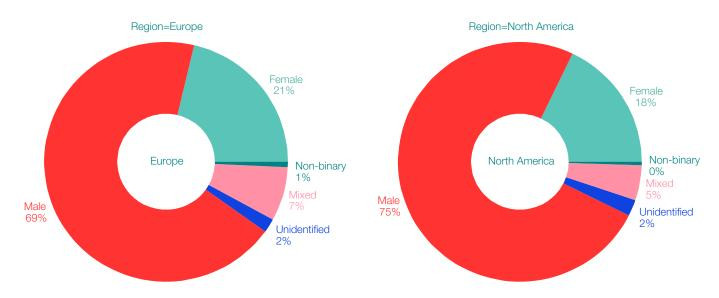


Figure 5. Gender proportions for European [left] and North American [right] festivals [2017 to 2019]

Results for further regions are shown in Table 3.

Table 3. Gender proportions for all regions [2017 to 2019]

Region	No. of Festivals	Female Mean %	Male Mean %	Non-binary Mean %	Mixed Mean %	Unidentified Mean %
Africa	6	23.1%	68.8%	0.6%	3.5%	4.1%
Asia	17	15.3%	73.5%	0.5%	7.3%	3.4%
Europe	286	21.3%	68.8%	0.7%	7.3%	1.9%
North America	70	17.9%	74.7%	0.5%	4.7%	2.2%
Pacific	2	35.9%	61.5%	0.0%	2.6%	0.0%
South America	11	23.5%	70.3%	0.5%	4.7%	1.0%
Total	392	20.5%	70.3%	0.6%	6.6%	2.0%

Gender Proportions by Country

Gender proportions appear quite different when comparing across countries. For example, from 2012 to 2019, festivals in Russia and Mexico have the lowest percentages of female acts [less than 11%] while festivals in Sweden and Austria have the highest percentage [over 20%]. Table 4 shows the proportions of female, non-binary, male, mixed, and unidentified acts by country for 2012 to 2019 and for 2017 to 2019 [only for countries with ten or more festival editions in 2012 to 2019]. Results for further countries are shown in Appendix 2 and results for further countries and festivals are shown in Appendix 3.

Table 4. Gender proportions of acts by country [2012 to 2019 and 2017 to 2019]

						— Ме	an % ——					
Country			2012 to	2019 —					2017 to	2019 —		
	No. of Festivals	Female	Male	Non- binary	Mixed	UI*	No. of Festivals	Female	Male	Non- binary	Mixed	UI*
Austria	36	21.6%	68.3%	1.2%	8.5%	0.9%	21	26.7%	61.3%	1.2%	9.5%	1.3%
Belgium	31	15.1%	77.6%	0.0%	6.2%	1.0%	18	20.2%	72.6%	0.0%	5.5%	1.6%
Canada	22	20.9%	71.4%	0.7%	5.3%	2.0%	12	23.7%	67.5%	0.7%	5.7%	2.5%
Czech Republic	11	12.3%	76.4%	1.0%	9.8%	1.2%	3	10.2%	67.3%	1.0%	18.4%	3.1%
France	46	14.4%	77.9%	0.3%	5.7%	1.9%	27	16.9%	74.1%	0.3%	5.4%	3.3%
Germany	71	18.9%	69.3%	1.8%	9.7%	1.4%	34	26.2%	61.5%	1.8%	8.6%	2.0%
Ireland	11	11.4%	80.4%	0.1%	1.5%	6.5%	11	11.4%	80.4%	0.1%	1.5%	6.5%
Japan	24	12.0%	78.6%	0.5%	6.8%	2.3%	15	15.4%	72.8%	0.5%	7.7%	3.6%
Mexico	29	10.3%	85.9%	0.3%	2.8%	0.9%	17	11.5%	83.6%	0.3%	3.3%	1.3%
Netherlands	33	17.6%	75.7%	0.5%	5.9%	0.6%	21	22.9%	68.9%	0.5%	6.7%	1.0%
Poland	15	18.1%	70.9%	0.8%	10.1%	0.3%	12	18.8%	69.0%	0.8%	11.1%	0.3%
Russia	24	9.8%	83.3%	0.3%	5.0%	1.6%	18	10.2%	82.4%	0.3%	5.2%	1.9%
Spain	72	18.6%	70.3%	0.5%	10.1%	0.7%	37	25.8%	61.5%	0.5%	11.7%	0.6%
Sweden	14	36.8%	54.9%	1.5%	7.0%	0.7%	6	42.4%	46.3%	1.5%	8.9%	0.9%
UK	44	19.3%	68.8%	0.5%	9.4%	2.2%	25	22.4%	65.9%	0.5%	9.3%	1.9%
USA	72	16.3%	77.2%	0.4%	4.5%	1.7%	41	17.7%	74.6%	0.4%	4.8%	2.4%
Total Unidentified	555	17.6%	73.4%	0.7%	7.2%	1.4%	318	21.0%	69.1%	0.7%	7.3%	1.9%

Gender Proportions by Size of Line-Up

To assess if gender proportions vary with the size of the festival line-up, the number of total acts was used to categorise festivals into three groups, and then into five more refined groups. The graph on the left in Figure 6 / Table 5 shows that the number of female acts is similar across the three categories, while the graph on the right side of Figure 6 / Table 6 shows five categories.

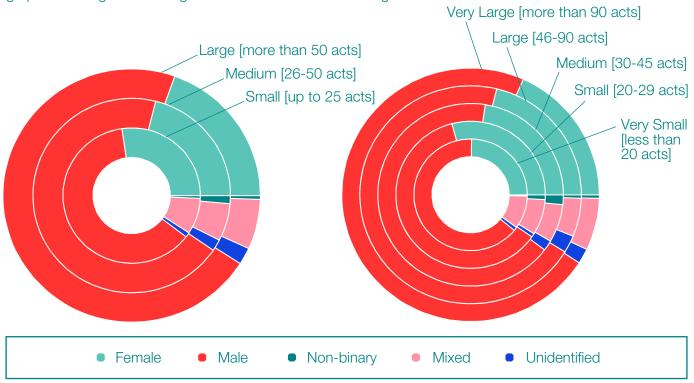


Figure 6. Female, male, non-binary, mixed, and unidentified acts by festival size in three and five categories [2017 to 2019]

Table 5. Gender proportions by festival size in three categories [2017 to 2019]

Festival Size [total number of artists]	No. of Festivals	Female Mean %	Male Mean %	Non-binary Mean %	Mixed Mean %	Unidentified Mean %
Small [up to 25 acts]	121	27.3%	62.3%	0.6%	8.7%	1.1%
Medium [26-50 acts]	115	21.1%	69.4%	1.3%	6.3%	1.9%
Large [more than 50 acts]	156	19.6%	71.4%	0.5%	6.4%	2.1%
Total	392	20.5%	70.3%	0.6%	6.6%	2.0%

Table 6. Gender proportions by festival size in five categories [2017 to 2019]

Festival Size [total number of artists]	No. of Festivals	Female Mean %	Male Mean %	Non-binary Mean %	Mixed Mean %	Unidentified Mean %
Very Small [less than 20 acts]	84	24.7%	64.3%	0.3%	9.6%	1.1%
Small [20-29 acts]	52	29.0%	61.3%	1.0%	7.8%	0.8%
Medium [30-45 acts]	74	22.5%	67.2%	1.7%	6.7%	1.8%
Large [46-90 acts]	106	21.2%	70.0%	0.5%	5.7%	2.6%
Very Large [more than 90 acts]	76	18.3%	72.7%	0.5%	6.6%	1.9%
Total	392	20.5%	70.3%	0.6%	6.6%	2.0%

Gender Proportions by Gender of Festival Curators

To assess an association between the gender of a festival's artistic directors and the gender of the performing acts, Table 7 shows data for 2017 to 2019.

Table 7. Gender proportions by the gender of festival's artistic directors [2017 to 2019]

Festival's artistic directors	No. of Festivals	Female Mean %	Male Mean %	Non-binary Mean %	Mixed Mean %	Unidentified Mean %
All female team	22	44.4%	43.9%	4.2%	6.3%	1.3%
All male team	79	20.4%	70.2%	0.5%	8.0%	0.8%
Mixed team	68	27.7%	58.1%	1.4%	11.4%	1.4%
Unknown	223	17.3%	75.0%	0.3%	4.9%	2.5%
Total	392	20.5%	70.3%	0.6%	6.6%	2.0%

Gender Proportions by Funding

To assess whether gender proportions differ by funding source, we assessed if festivals were publicly funded. Table 8 shows data for 2017 to 2019.

Table 8. Gender proportions by public funding [2017 to 2019]

Public funding	No. of Festivals	Female Mean %	Male Mean %	Non-binary Mean %	Mixed Mean %	Unidentified Mean %
Yes	157	26.2%	62.8%	1.2%	8.5%	1.2%
No	38	17.0%	72.2%	0.3%	8.6%	2.0%
Unknown	197	17.2%	75.2%	0.3%	4.7%	2.6%
Total	392	20.5%	70.3%	0.6%	6.6%	2.0%

Gender Proportions by Audience Size

In addition to categorising festivals by the number of acts, we used the approximate number of visitors (attendance) to classify festivals according to size. Table 9 shows gender proportion by the number of visitors for festivals taking place in 2017 to 2019.

Table 9. Gender proportions by audience size [attendance] [2017 to 2019]

Attendance	No. of Festivals	Female Mean %	Male Mean %	Non-binary Mean %	Mixed Mean %	Unidentified Mean %
<300	14	29.0%	62.5%	1.4%	2.1%	5.1%
300-1000	14	34.6%	55.8%	0.4%	8.5%	0.7%
1000-2000	25	35.1%	50.4%	4.3%	9.4%	0.8%
2000-4000	29	23.3%	65.6%	1.3%	8.3%	1.6%
>4000	110	17.4%	74.4%	0.5%	6.0%	1.6%
Unknown	200	21.5%	68.7%	0.4%	6.9%	2.5%
Total	392	20.5%	70.3%	0.6%	6.6%	2.0%

Top 10 Festivals with the Highest Proportions of Female Acts

For the years 2017, 2018, and 2019, we assessed the festivals with the highest proportion of female acts and ranked them. This was only done for festivals with 20 or more acts. Results for the ten highest ranking festivals are shown in Tables 10 to 12. Results for all festivals are shown in Appendix 4.

Table 10. Top ten festivals with highest proportions of female acts in 2017 [for festivals with at least 20 acts]

Rank	Festival	Country	Total No. of acts	Female	Male	Non-binary	Mixed	Unidentified
1	Heroines of Sound	Germany	20	95.0%	0.0%	0.0%	5.0%	0.0%
2	3hd Festival	Germany	39	64.1%	12.8%	20.5%	2.6%	0.0%
3	Intonal	Sweden	41	53.7%	41.5%	0.0%	4.9%	0.0%
4	Wysing Music Festival	UK	27	51.9%	37.0%	3.7%	7.4%	0.0%
5	Norbergfestival	Sweden	60	48.3%	38.3%	5.0%	8.3%	0.0%
6	Ultrahang Fest	Hungary	39	46.2%	46.2%	0.0%	5.1%	2.6%
7	CTM	Germany	125	42.4%	48.8%	3.2%	5.6%	0.0%
8	Hyperreality	Austria	80	40.0%	46.3%	5.0%	8.8%	0.0%
9	Sustain-Release	USA	26	38.5%	61.5%	0.0%	0.0%	0.0%
10	Cynetart	Germany	22	36.4%	36.4%	0.0%	13.6%	13.6%

Table 11. Top ten festivals with highest proportions of female acts in 2018 [for festivals with at least 20 acts]

Rank	Festival	Country	Total No. of acts	Female	Male	Non-binary	Mixed	Unidentified
1	Heroines of Sound	Germany	21	85.7%	0.0%	9.5%	4.8%	0.0%
2	Wysing Polyphonic	UK	22	77.3%	9.1%	9.1%	4.5%	0.0%
3	Grounded Festival	Slovenia	21	52.4%	42.9%	4.8%	0.0%	0.0%
4	Insomnia	Norway	30	50.0%	43.3%	6.7%	0.0%	0.0%
5	FORM Arcosanti	USA	39	46.2%	35.9%	5.1%	12.8%	0.0%
6	S3kt0r UFO – 30 Jahre Techno	Germany	24	45.8%	54.2%	0.0%	0.0%	0.0%
7	Unsound Adelaide	Australia	20	45.0%	55.0%	0.0%	0.0%	0.0%
8	Norbergfestival	Sweden	65	44.6%	40.0%	1.5%	13.8%	0.0%
9	Hyperreality	Austria	43	44.2%	32.6%	7.0%	16.3%	0.0%
10	Ultrahang Fest	Hungary	40	42.5%	45.0%	2.5%	10.0%	0.0%

Table 12. Top ten festivals with highest proportions of female acts in 2019 [for festivals with at least 20 acts].

Rank	Festival	Country	Total No. of acts	Female	Male	Non-binary	Mixed	Unidentified
1	Heroines of Sound	Germany	22	95.5%	0.0%	0.0%	4.5%	0.0%
2	Hyperreality	Austria	60	63.3%	30.0%	1.7%	5.0%	0.0%
3	Grounded Festival	Slovenia	20	55.0%	40.0%	5.0%	0.0%	0.0%
4	Mutek AR	Argentina	38	50.0%	34.2%	0.0%	13.2%	2.6%
5	FORM Arcosanti	USA	45	48.9%	44.4%	0.0%	6.7%	0.0%
6	Primavera Sound	Spain	295	44.7%	44.1%	0.0%	11.2%	0.0%
7	3hd Festival	Germany	36	44.4%	22.2%	19.4%	13.9%	0.0%
8	Novas Frequencias	Brazil	26	42.3%	46.2%	0.0%	11.5%	0.0%
9	Krake Festival	Germany	50	42.0%	44.0%	0.0%	10.0%	4.0%
10	Re-Textured	UK	48	41.7%	56.3%	0.0%	2.1%	0.0%

Top 10 Festivals with the Highest Proportions of Male Acts

Similarly, we assessed the festivals with the highest proportion of male acts [for festivals with 20 or more acts only]. Results for the ten highest ranking festivals are shown in Tables 13 to 15. Results for all festivals are shown in Appendix 5.

Table 13. Top ten festivals with highest proportions of male acts in 2017 [for festivals with at least 20 acts].

Rank	Festival	Country	Total No. of acts	Female	Male	Non-binary	Mixed	Unidentified
1	4GB	Georgia	46	0.0%	100.0%	0.0%	0.0%	0.0%
2	Apparitions Festival	Mexico	37	2.7%	94.6%	0.0%	2.7%	0.0%
3	Freedom Festival	Colombia	35	2.9%	94.3%	0.0%	0.0%	2.9%
4	Up To Date Festival	Poland	49	4.1%	93.9%	0.0%	2.0%	0.0%
5	Voltt Festival	Netherlands	28	7.1%	92.9%	0.0%	0.0%	0.0%
6	Desert Hearts Spring	USA	41	4.9%	92.7%	0.0%	2.4%	0.0%
7	Dekmantel Selectors	Croatia	76	7.9%	92.1%	0.0%	0.0%	0.0%
8	Rainbow Disco Club	Japan	24	8.3%	91.7%	0.0%	0.0%	0.0%
9	BPM Festival Portugal	Portugal	181	8.3%	91.2%	0.0%	0.0%	0.6%
10	I Love Techno Europe	France	22	9.1%	90.9%	0.0%	0.0%	0.0%

Table 14. Top ten festivals with highest proportion of male acts in 2018 [for festivals with at least 20 acts].

Rank	Festival	Country	Total No. of acts	Female	Male	Non-binary	Mixed	Unidentified
1	Desert Hearts Spring	USA	36	8.3%	91.7%	0.0%	0.0%	0.0%
2	Eclipse Festival	Canada	111	5.4%	91.0%	0.0%	3.6%	0.0%
3	Hotbox	Ireland	55	7.3%	90.9%	0.0%	1.8%	0.0%
4	I Love Techno Europe	France	22	9.1%	90.9%	0.0%	0.0%	0.0%
5	Reperkusound	France	42	7.1%	90.5%	0.0%	2.4%	0.0%
6	Alfa Future People	Russia	79	7.6%	89.9%	0.0%	2.5%	0.0%
7	BPM Festival Portugal	Portugal	157	8.9%	89.8%	0.0%	0.0%	1.3%
8	Outlook	Croatia	371	7.8%	88.7%	0.5%	1.3%	1.6%
9	Awakenings Festival	Netherlands	95	10.5%	88.4%	0.0%	1.1%	0.0%
10	Apparitions Festival	Mexico	47	6.4%	87.2%	0.0%	6.4%	0.0%

Table 15. Top ten festivals with highest proportions of male acts in 2019 [for festivals with at least 20 acts].

		I.	ı	l	ı	l	ı	I.
Rank	Festival	Country	Total No. of acts	Female	Male	Non-binary	Mixed	Unidentified
1	Hotbox	Ireland	50	4.0%	94.0%	0.0%	2.0%	0.0%
2	Desert Hearts Spring	USA	33	6.1%	93.9%	0.0%	0.0%	0.0%
3	Alfa Future People	Russia	63	6.3%	92.1%	0.0%	1.6%	0.0%
4	Rainbow Disco Club	Japan	20	10.0%	90.0%	0.0%	0.0%	0.0%
5	Holy Ship	USA	123	6.5%	89.4%	0.0%	0.0%	4.1%
6	springfestival	Austria	103	11.7%	86.4%	0.0%	1.0%	1.0%
7	BPM Festival Portugal	Portugal	146	10.3%	85.6%	0.0%	1.4%	2.7%
8	Apparitions Festival	Mexico	40	5.0%	85.0%	0.0%	2.5%	7.5%
9	4GB	Georgia	86	8.1%	84.9%	0.0%	0.0%	7.0%
10	Nördik Impakt	France	26	11.5%	84.6%	0.0%	3.8%	0.0%

05. Discussion

Summary of the Results

In our present survey assessing festivals acts from 2017 to 2019, we found that 20.5% of all acts were female, 70.3% were male, 0.6% were non-binary, and 6.6% were mixed. The proportion of female acts overall rose from 9.2% in 2012 to 24.6% in 2019.

We see a steady rise in female acts in electronic music festivals over the past eight years. However, only 25% of all acts are female in comparison to 65% male acts.

Comparison with Other Studies

In October of 2019, the Creative Independent's Willa Köerner and musician René Kladzyk co-authored a survey to gather insight about how to better the music industry. The ten key findings of this survey shed light on the status quo of musicians and industry professionals, particularly in regard to the perceived sustainability of their careers, the state of diversity and inclusion, and necessary future developments. This survey covers a broad spectrum of issues in the music industry from the standpoint of creators, and diversity in line-ups is one of the important aspects. The survey is available at

https://thecreativeindependent.com/music-industry-report

In 2019, Sarah Hildering and Samatha Warren presented research at the Amsterdam Dance Event (ADE) described as "the first-ever independent research into inclusion and diversity within the electronic music industry." The research presented the percentage of women in "traditional music organisations such as the recording, publishing, and distribution sector," and thus differs from FACTS, which presents gender proportion data for electronic music festival line-ups. Information about the presentation is available at

https://www.amsterdam-dance-event.nl/en/news/first-results-of-the-exclusive-research-into-diversity-and-inclusion-within-the-electronic-music-industry/164769/

For International Womens' Day 2019, L'Appel du 8 Mars presented data on gender ratios, mostly pertaining to Parisian clubs and digital music stores. A female:pressure blog post describes that presentation, and is available at

https://femalepressure.wordpress.com/2019/10/04/female-artists-repr esentation-within-the-electronic-music-industry-a-preliminary-study-bylappel-du-8-mars/

The same year [2019], Honey Book presented findings on the average annual earnings for female creatives in the U.S. and Canada. They studied invoices and surveyed freelancers to obtain the data. That report is available at

https://www.honeybook.com/risingtide/2019-gender-pay-gap-report

Also in 2019, Statista Research Department published research on "the gender split of festival-goers in the United Kingdom from 2012 to 2016." This study differs from FACTS in that it provides gender data of festival audiences rather than performers. That research is available at https://www.statista.com/statistics/282836/gender-distribution-of-visitors-to-uk-music-festivals/

In 2018, Pitchfork posted gender data on festival line-ups from 2017 and 2018. The study differs from FACTS in that it focuses mostly on multi-genre line-ups of festivals in the U.S.. Its scope is therefore narrower than that of FACTS. Twenty line-ups were included for 2018, information for which is available at https://pitchfork.com/features/festival-lineups/

Also in 2018, Lazer Guided Reporter posted her research on gender and the music industry. The qualitative research consists of "face-to-face interviews with female members of the music industry [music production, music production lecturing, record label management, composition, DJing], research into festival line ups, and also a content analysis of some major global music magazines." That research is available at https://lazerguidedreporter.com/2018/02/07/researching-gender-in-music-gendered-space-female-visibility-redesigning-environments/

In 2017, the Book More Women project was launched. The site provides a variety of resources, including "Best of" lists that contain "the most

diverse and balanced festival lineups of the year." That project is online at

https://www.bookmorewomen.com/data

In 2020, SACEM [the French Society of Authors, Composers, and Publishers of Music] is launching a study on the gender imbalance among their members in an effort to re-balance their membership and reach gender parity. Updates for that study are posted on

http://sacem.mj.am/nl2/gzvu/m6ml6.html

Strengths and Limitations of the Survey

Categorising festival line-up slots by gender is not as simple as it may seem at first glance, so we developed guidelines for counting as accurately and consistently as possible. Nonetheless, some not-so-easy-to-answer questions inevitably arise. For example: How should we count a slot that is announced under a single, easy to identify artist name, but who actually performed with other musicians, singers, or visual artists with different genders who are not listed in the line-up? Additionally, even if you were present at the performance, you may not have seen everybody on stage. How do ensure accuracy in these instances? Such questions often depend upon insider accounts, leading to varying results for the same festival edition.

Another very frequent phenomenon was the presence of different information about the same festival edition in different media. For instance, a festival's Resident Advisor page often lists a different number of acts than the Facebook event. In addition, programs are frequently updated as plans change, thus various versions can be found online. Quite a few websites or single web pages disappear, or substantially change over time, making it difficult to find the line-up in instances where initial gender counts were submitted a year or two ago.

On the other hand, it is a huge benefit to have so many helpers who are directly involved in the scene, and therefore can supplement online research with first-hand knowledge. With eight years of data collection, we have a better look at trends over time, and have a significant advantage over more recently-started surveys.

We would have liked to conduct more data verification than we did. We reviewed 72 of 392 festival editions for the current survey, but lacked the time and resources to recount more editions. Nevertheless, even if some numbers lack the verification we aimed for, the overall results would be only minorly affected. In addition, we assume that any potential errors in counting festival acts are random rather than systematic. Thus, errors should not systematically bias the results in any one direction, but instead even each other out.

Assessing the new data categories of Attendance, Curators, and Public Funding turned out to be extremely difficult without the help of the festivals' organisers. The publicly available information about these categories is very limited. Most festivals do not disclose the names of their artistic direction team. This again illustrates the importance of communication with festival organisers. We believe that by involving curators and organisers, we can raise awareness and foster reflection about festival curation. In general, we often face a lack of transparency that limits gathering and analyzing data, as well as our ability to catalyse positive action to make the electronic music scene more representative.

Selection bias is probably one of the most significant causes for possible distortion of the results. For example, organisers of festivals with a higher number of female acts might be more willing to take part in the survey, leading to an overestimation of female acts overall. Remedying this bias by counting all electronic music festivals is unfortunately not achievable. In addition, publicly available data for some countries or regions are sparse and thus not representative.

We counted the number of acts for each festival, not the number of persons on stage. Assuming no systematic gender difference in the number of persons in female, non-binary, and male acts, the analysis would yield similar gender proportions if acts or persons are counted. Whether this assumption holds for electronic music is unclear.

Collecting the number of persons and not the number of acts [as we did] might lead to different results.

One reason that we are interested in ascertaining whether a festival received public funding was to see if there is any relationship between public funding and the number of female and non-binary artists on the line-up. For example, the Musicboard in Berlin conditions festival funding on following: "The content of the projects must be based on a 50/50 participation of artists [e.g. booking, workshop organisers, participation of artists]." We do not assume all institutional public funding has such requirements, but there are indications in our data that publicly funded festivals have higher proportions of female acts.

Questions that Remain Unanswered

Electronic music festival line-ups, at least in Europe and North America, are overwhelmingly dominated by white artists. This is particularly troubling, as electronic dance music has its origins in Black and Latinx culture. Without these vanguard DJs, artists, and audiences of colour, we would not even have the subject of our study today. We are very interested in surveys that look into the overall number of people of colour invited to play at such festivals, and the representation of female and non-binary artists of colour specifically.

It would be interesting to know if female and non-binary artists are generally booked in "smaller" time slots. It would be difficult to quantify this data, but perhaps a count of the gender of headliners would shed some light on this topic.

As Lazer Guided Reporter mentions in her study, "There is a limiting of space in the industry where women can be visible in positions of musical control." It would be helpful to have collected more data about festival organisers than we did, but this information was impossible to find for many of the festivals that we included.

Suggestions for Festival Organisers, Artistic Directors, and Artists

- Believe in a multi-faceted and heterogeneous electronic music scene. Strive for a less capitalistic approach to your listeners by supporting a more performance-oriented music culture.
- Book more people of different genders. Book more people of colour. If you believe they are unfamiliar to your audience and/or won't bring in enough money, use your resources to invest in good press work and consider installing local/underground stages and promote a general ethos of inclusivity at your events. Network and collaborate with booking agencies that have diverse rosters and inform yourself about and/or connect with festivals around the world that have diverse line-ups. Inform yourself about maker spaces and workshops that serve underrepresented grounds in music production and skills. These types of community spaces have important knowledge to share.
- On the organisational level, install a mixed-gender team to program your festival's line-up.
- If you are interested in having a diverse line-up that reflects the state of the art in electronic music, you might take actions such as making a public call for participation and specifically make diverse representation a criterion for selection. Be intentional and transparent about your inclusivity goals.
- Support your local underground scene by connecting with record dealers and music journalists who are experts in the field.
- If you have the capacity, include discussion and skill-sharing programs to promote diversity and inclusion in the electronic music industry. Host workshops on topics such as music production, gear selection, music promotion, and other music business skills. By facilitating skill-sharing workshops, you can foster a community where budding artists can connect with one another and the scene. You may even cultivate the skills of artists who may play at your festival in the future. We believe that the relationship between artists and festival promoters will change for the better as a result. Workshops and discussions can be funded in a variety of ways, from ticket sales to donations

- to institutional funding from socio-cultural programs, for example.
- Ensure safe working conditions and accountability at your festival by training personnel in cultural sensitivity and inclusion, so that all artists are treated with respect, regardless of race or gender. Consider often-overlooked details such as cooperative and safe child-care for the families of artists and staff and gender-neutral toilet facilities.
- Initiatives like the Clubcommission Berlin who represent the gateway between clubs, promoters, industry and cultural policy players and engage with the needs and perspectives of the different club and festival stakeholders, could invite these stakeholders collaboratively to establish guidelines that may be developed into a certification. If a festival complies with such guidelines, they would be able to promote their events with the logo and certification. The commission guidelines can be found at

https://www.berlin-music-commission.de/en/all-members/members/clubcommission.html.

- We would like to see widespread adoption of a "Code of Conduct," a guideline for best practices for festivals to accommodate the societal and cultural implications that their programs, advertising, and publications produce, by electronic music festivals. We believe it is never and has never been "just about the music." Festivals have interests such as: obtaining fame or relevance, having economic success, or promoting particular "agendas"—many times of personal importance— such as the advancement of a genre or political worldview, among others. A good example of such a code was posted in 2018 by We Have a Voice at http://wehavevoice.org.
- We have some suggestions for artists themselves. Connect yourself with local and/or global networks and seek out resources for female and non-binary artists, many of which are listed on the female:pressure website at http://www.femalepressure.net/fempress.html.
- To artists in positions of relative cultural power, in particular white cis-men, we applaud those of you who have shown solidarity with female and non-binary colleagues by boycotting festivals when there are line-ups fail to be

diverse or inclusive. We think strategies such as this are effective at making promoters and curators question their policies!

Disclaimer

We performed this survey to the best of our knowledge, trying to validate and cross-check as much data possible, often using festivals' websites showing the line-ups and programmes. We welcome any feedback in case of accidentally erroneous data.

06.

Acknowledgements

Core Survey Team

Angelika Lepper [Utting am Ammersee]
Mary Fischer [Berlin]
Meg Wilhoite [San Francisco]
Michelle Endo [Washington, D.C.]
Stephanie Roll [Berlin]
Susanne Kirchmayr [Vienna]
Tanja Ehmann [Berlin]

Graphic Design

Ale Hop [Berlin]

Press

Noëmie Burel [Berlin]

Data Collection Helpers

Aiko Okamoto [Berlin]

Alice Laurent Camena [Rennes]

Annelyse Gelman [Austin, TX]

Bianca Ludewig [Berlin]

Caro Churchill [Manchester]

Christina Nemec [Vienna]

Claire Lim [New York, NY]

Claire Lift [New York, NY]

Corina MacDonald [Montréal]

Claire Monod [Lyon]

Daniela Seitz [Berlin]

Ece Özel [Istanbul]

Evgenia Nedosekina [Moscow]

Franziska Plückhan [Berlin]

Janina Schütz [Berlin]

Kim Pohas [Los Angeles]

Lisa Schnuppofsky [Montréal]

Maxi Allesch [Vienna]

Natalia San Juan [Barcelona]

Olivia Louvel [London]

Paulina Lasa [Mexico City]

Rona Geffen [Berlin]

Saira Raza [Atlanta, GA]

Sarah Martinus [Berlin]

Sarah Roellinger-Shaikh [Cologne]

Vidisha Saini [New Delhi]

Yulka Plekhanova [Berlin]

Yvonne Kiely [Galway]

Zoey Vero [Berlin]

plus the many individuals who sent data using our online form. Thank you!

07.

Appendices

Appendix 1: Gender proportions for all festivals by year [2012 to 2019]

	Year	Number of Acts	Female	Male	Non-binary	Mixed	Ul
3hd Festival	2015	19	47.4%	47.4%		5.3%	0.0
	2016	23	47.8%	43.5%		8.7%	0.0
	2017	39	64.1%	12.8%	20.5%	2.6% 5.4%	0.0
	2018 2019	37 36	37.8% 44.4%	37.8% 22.2%	18.9% 19.4%	5.4% 13.9%	0.0
4GB	2016	32	3.1%	96.9%	19.470	0.0%	0.0
100	2017	46	0.0%	100.0%	0.0%	0.0%	0.0
	2018	44	9.1%	86.4%	0.0%		4.5
50.\/ (IA' '	2019	86	8.1%	84.9%	0.0%	0.0%	7.0
50 Years of Minimalism Abstrasension	2012 2016	9 25	44.4%	55.6%			0.0
ADStraserision	2017	25 18	0.0% 5.6%	100.0% 83.3%	0.0%	0.0% 5.6%	0.0 5.6
	2018	19	0.0%	94.7%	0.0%	5.3%	0.0
	2019	9	0.0%	77.8%	0.0%	0.0%	22.2
Alfa Future People	2016	41	7.3%	92.7%		0.0%	0.0
	2017	102	7.8%	89.2%	0.0%	2.9% 2.5%	0.0
	2018 2019	79 63	7.6% 6.3%	89.9% 92.1%	0.0% 0.0%	1.6%	0.0
Apparitions Festival	2016	32	3.1%	96.9%	0.076	0.0%	0.0
ppartione r coura	2017	37	2.7%	94.6%	0.0%	2.7%	0.0
	2018	47	6.4%	87.2%	0.0%	6.4%	0.0
	2019	40	5.0%	87.2% 85.0%	0.0%	6.4% 2.5%	7.5
Aquasella	2014	56	8.9%	89.3%		1.8%	0.0
Ars Electronica Astropolis	2012 2019	130	24.6% 14.5%	73.1%	1 00/	2.3% 7.3%	0.0
Astropolis Audio Garden	2019	55 46	14.5% 6.5%	70.9% 80.4%	1.8% 0.0%	7.3% 0.0%	5.5 13.0
adio dalaon	2018	52	3.8%	80.8%	0.0%		15.4
	2019	45	13.3%	66.7%	0.0%	2.2%	17.8
AVA	2016	27	7.4%	85.2%		0.0% 2.2% 7.4%	0.0
	2017	45	17.8%	73.3%	8.9%	0.0%	0.0
	2018	58	24.1%	70.7%	0.0%	1.7%	3.4
Awakenings Festival	2019 2015	68 110	27.9%	64.7%	0.0%	1.5% 3.6% 2.9%	5.9
Awakei iii igs Festivai	2016	103	10.0% 6.8%	86.4% 90.3%	•	2.0%	0.0
	2017	112	15.2%	83.0%	0.0%	1.8%	0.0
	2018	95	10.5%	88.4%	0.0%	1.1%	0.0
	2019	110	16.4%	82.7%	0.0%	0.9%	0.0
Bass Coast	2016	17	17.6%	82.4%		0.0%	0.0
	2017	120	12.5%	79.2%	0.0%	3.3% 2.1%	5.0
	2018 2019	142 140	19.0% 25.7%	69.7%	0.0% 0.0%	2.1% 1.4%	9.2
Beatherder	2018	136	11.0%	72.9% 73.5%	0.0%	14.0%	1.5
South of doi	2019	116	9.5%	81.0%	0.0%	6.0%	3.4
Berlin Atonal	2014	67	3.0%	92.5%		4.5%	0.0
	2015	70	4.3%	90.0%		5.7% 7.9%	0.0
	2016	89	16.9%	75.3%		7.9%	0.0
	2017	98	20.4%	66.3%	0.0%	9.2% 13.2%	4.1
	2018 2019	114 93	32.5% 26.9%	51.8% 55.9%	2.6% 2.2%	14.0%	0.0
Berlin Festival	2013	87	13.8%	75.9%	2.2/0	10.3%	0.0
Berlin Music Week	2014	229	16.2%	72.1%	:	11.8%	0.0
Blue Dot	2018	84	9.5%	64.3%	0.0%	11.8% 25.0%	1.2
	2019	141	27.7%	44.0%	0.0%	22 7%	5.7
						22.1 /0	
	2012	171	2.9%	90.6%		2.3%	4.1
	2017	37	2.9% 10.8%	90.6% 75.7%	0.0%	22.7% 2.3% 2.7%	4.1 10.8
	2017 2018	37 39	2.9% 10.8% 15.4%	90.6% 75.7% 84.6%	0.0%		4.1 10.8 0.0
Boxed Off	2017 2018 2019	37	2.9% 10.8% 15.4% 33.3%	90.6% 75.7% 84.6% 66.7%		0.0% 0.0%	4.1 10.8 0.0 0.0
Boxed Off	2017 2018 2019 2015 2016	37 39 21 24 26	2.9% 10.8% 15.4% 33.3% 4.2% 15.4%	90.6% 75.7% 84.6% 66.7% 83.3% 80.8%	0.0% 0.0%	0.0% 0.0% 12.5% 3.8%	4.1' 10.8' 0.0' 0.0' 0.0' 0.0'
Boxed Off Bozar Electronic Arts Festival	2017 2018 2019 2015 2016 2017	37 39 21 24 26 8	2.9% 10.8% 15.4% 33.3% 4.2% 15.4% 12.5%	90.6% 75.7% 84.6% 66.7% 83.3% 80.8% 62.5%	0.0%	0.0% 0.0% 12.5% 3.8%	4.1' 10.8' 0.0' 0.0' 0.0' 0.0' 0.0'
Boxed Off Bozar Electronic Arts Festival	2017 2018 2019 2015 2016 2017 2015	37 39 21 24 26 8 152	2.9% 10.8% 15.4% 33.3% 4.2% 15.4% 12.5% 5.3%	90.6% 75.7% 84.6% 66.7% 83.3% 80.8% 62.5% 94.1%	0.0% 0.0%	0.0% 0.0% 12.5% 3.8% 25.0% 0.7%	4.1' 10.8' 0.0' 0.0' 0.0' 0.0' 0.0'
Boxed Off Bozar Electronic Arts Festival	2017 2018 2019 2015 2016 2017 2015 2016	37 39 21 24 26 8 152 377	2.9% 10.8% 15.4% 33.3% 4.2% 15.4% 12.5% 5.3% 9.3%	90.6% 75.7% 84.6% 66.7% 83.3% 80.8% 62.5% 94.1%	0.0% 0.0% 0.0%	0.0% 0.0% 12.5% 3.8% 25.0% 0.7%	4.1' 10.8' 0.0' 0.0' 0.0' 0.0' 0.0' 0.0' 0.0'
Boxed Off Bozar Electronic Arts Festival BPM Festival	2017 2018 2019 2015 2016 2017 2015 2016 2017	37 39 21 24 26 8 152 377 468	2.9% 10.8% 15.4% 33.3% 4.2% 15.4% 12.5% 5.3% 9.3% 7.7%	90.6% 75.7% 84.6% 66.7% 83.3% 80.8% 62.5% 94.1%	0.0% 0.0%	0.0% 0.0% 12.5% 3.8% 25.0% 0.7% 1.1%	4.1' 10.8' 0.0 0.0 0.0 0.0 0.0 0.0 0.0 0.8
Boxed Off Bozar Electronic Arts Festival BPM Festival	2017 2018 2019 2015 2016 2017 2015 2016 2017 2017	37 39 21 24 26 8 152 377 468 181	2.9% 10.8% 15.4% 33.3% 4.2% 15.4% 12.5% 5.3% 9.3% 7.7% 8.3%	90.6% 75.7% 84.6% 66.7% 83.3% 80.8% 62.5% 94.1% 88.9% 89.7% 91.2%	0.0% 0.0% 0.0% 0.0% 0.0%	0.0% 0.0% 12.5% 3.8% 25.0% 0.7% 1.1% 0.6% 0.0%	4.1' 10.8' 0.0 0.0 0.0 0.0 0.0 0.0 0.8 1.9
Boxed Off Bozar Electronic Arts Festival BPM Festival BPM Festival Portugal	2017 2018 2019 2015 2016 2017 2015 2016 2017 2017 2017 2018 2019	37 39 21 24 26 8 152 377 468 181 157	2.9% 10.8% 15.4% 33.3% 4.2% 15.4% 12.5% 5.3% 9.3% 7.7% 8.3% 8.9% 10.3%	90.6% 75.7% 84.6% 66.7% 83.3% 80.8% 62.5% 94.1% 88.9% 89.7% 91.2% 89.8% 85.6%	0.0% 0.0%	0.0% 0.0% 12.5% 3.8% 25.0% 0.7% 0.6% 0.0% 0.0%	4.1' 10.8' 0.0' 0.0' 0.0 0.0 0.0 0.0 0.0 0.0 1.9 0.6 1.3 2.7'
Boxed Off Bozar Electronic Arts Festival BPM Festival BPM Festival Portugal BY:LARM	2017 2018 2019 2015 2016 2017 2015 2016 2017 2017 2017 2018 2019 2013	37 39 21 24 26 8 152 377 468 181 157 146	2.9% 10.8% 15.4% 33.3% 4.2% 15.4% 12.5% 5.3% 9.3% 7.7% 8.3% 8.9% 10.3% 21.6%	90.6% 75.7% 84.6% 66.7% 83.3% 80.8% 62.5% 94.1% 88.9% 89.7% 91.2% 89.8% 65.6% 68.7%	0.0% 0.0%	0.0% 0.0% 12.5% 3.8% 25.0% 0.77% 1.1% 0.6% 0.0% 0.0% 1.4%	4.1' 10.8' 0.0 0.0 0.0 0.0 0.0 0.0 0.0 0.8 1.9 0.6 1.3 2.7' 0.0
Boxed Off Bozar Electronic Arts Festival BPM Festival BPM Festival Portugal BY:LARM 5/0 pop	2017 2018 2019 2015 2016 2017 2015 2016 2017 2017 2018 2019 2013 2012	37 39 21 24 26 8 152 377 468 181 157 146 134	2.9% 10.8% 15.4% 33.3% 4.2% 15.4% 12.5% 5.3% 9.3% 7.7% 8.3% 8.9% 10.3% 21.6%	90.6% 75.7% 84.6% 66.7% 83.3% 80.8% 62.5% 94.1% 88.9% 89.7% 91.2% 89.8% 65.6% 66.7%	0.0% 0.0%	0.0% 0.0% 12.5% 3.8% 25.0% 0.77% 1.1% 0.6% 0.0% 0.0% 1.4%	4.1' 10.8' 0.00 0.0' 0.00 0.00 0.00 0.00 0.8 1.9 0.6 1.3 2.7' 0.00
Boxed Off Bozar Electronic Arts Festival BPM Festival BPM Festival Portugal BY:LARM	2017 2018 2019 2015 2016 2017 2015 2016 2017 2017 2018 2019 2013 2012	37 39 21 24 26 8 152 377 468 181 157 146 134	2.9% 10.8% 15.4% 33.3% 4.2% 15.4% 12.5% 5.3% 9.3% 7.7% 8.3% 8.9% 10.3% 21.6% 17.1%	90.6% 75.7% 84.6% 66.7% 83.3% 80.8% 62.5% 94.1% 88.9% 89.7% 91.2% 89.8% 65.6% 66.7%	0.0% 0.0%	0.0% 0.0% 12.5% 3.8% 25.0% 0.77% 1.1% 0.6% 0.0% 0.0% 1.4%	4.1' 10.8' 0.00 0.00 0.00 0.00 0.00 0.00 1.9 0.6 1.3 2.7' 0.00 0.00 0.00
Boxed Off Bozar Electronic Arts Festival BPM Festival BPM Festival Portugal BY:LARM	2017 2018 2019 2015 2016 2017 2015 2016 2017 2017 2018 2019 2013 2012 2015 2016	37 39 21 24 26 8 152 377 468 181 157 146 134 82 21	2.9% 10.8% 15.4% 33.3% 4.2% 15.4% 12.5% 5.3% 9.3% 7.7% 8.3% 8.9% 10.3% 21.6% 17.1%	90.6% 75.7% 84.6% 66.7% 83.3% 60.8% 62.5% 94.1% 88.9% 89.7% 91.2% 89.8% 65.9% 65.9% 76.2% 80.0%	0.0% 0.0% 0.0% 0.0% 0.0% 0.0% 0	0.0% 0.0% 12.5% 3.8% 25.0% 0.7% 1.1% 0.6% 0.0% 0.0% 1.4% 9.7% 17.1% 9.5%	4.1' 10.8 0.00 0.00 0.00 0.00 0.00 0.00 0.00
Boxed Off Bozar Electronic Arts Festival BPM Festival BPM Festival Portugal BY:LARM 5/0 pop	2017 2018 2019 2015 2016 2017 2015 2016 2017 2017 2018 2019 2013 2012 2015 2016 2017	37 39 21 24 26 8 152 377 468 181 157 146 134 82 21 30 36	2.9% 10.8% 10.8% 15.4% 33.3% 4.2% 15.4% 12.5% 5.3% 9.3% 7.7% 8.3% 8.9% 10.3% 21.6% 17.1% 14.3% 3.3%	90.6% 75.7% 84.6% 66.7% 83.3% 80.8% 62.5% 94.1% 88.9% 89.7% 91.2% 89.8% 65.9% 76.2% 80.0% 77.8%	0.0% 0.0% 0.0% 0.0% 0.0% 0.0% 0.0%	0.0% 0.0% 12.5% 3.8% 25.0% 0.7% 1.1% 0.6% 0.0% 0.0% 1.4% 9.7% 17.1% 9.5% 16.7%	4.1 10.8 0.0 0.0 0.0 0.0 0.0 0.8 1.9 0.6 1.3 2.7 0.0 0.0 0.0
Boxed Off Bozar Electronic Arts Festival BPM Festival BPM Festival Portugal BY:LARM 5/0 pop	2017 2018 2019 2015 2016 2017 2015 2016 2017 2017 2018 2019 2013 2012 2015 2016	37 39 21 24 26 8 152 377 468 181 157 146 134 82 21	2.9% 10.8% 10.8% 15.4% 33.3% 4.2% 15.4% 12.5% 5.3% 9.3% 7.7% 8.3% 8.9% 10.3% 21.6% 17.1% 14.3% 3.3%	90.6% 75.7% 84.6% 66.7% 83.3% 80.8% 62.5% 94.1% 88.9% 89.7% 91.2% 89.8% 65.9% 76.2% 80.0% 77.8%	0.0% 0.0% 0.0% 0.0% 0.0% 0.0% 0	0.0% 0.0% 12.5% 3.8% 25.0% 0.7% 1.1% 0.6% 0.0% 0.0% 1.4% 9.7% 17.1% 9.5% 16.7% 5.6% 8.0%	4.1' 10.8' 0.00 0.00 0.00 0.00 0.00 0.00 0.6 1.3 2.7 0.00 0.00 0.00 0.00 0.00 0.00 0.00
Boxed Off Bozar Electronic Arts Festival BPM Festival BPM Festival Portugal BY:LARM O pop Carnaval de Bahidorá CasiMiniFest	2017 2018 2019 2015 2016 2017 2015 2016 2017 2017 2018 2019 2013 2012 2015 2016 2017 2018 2019 2015 2016 2017 2018	37 39 21 24 26 8 152 377 468 181 157 146 134 82 21 30 36 50 39 6	2.9% 10.8% 10.8% 15.4% 33.3% 4.2% 15.4% 12.5% 5.3% 9.3% 7.7% 8.3% 8.9% 10.3% 21.6% 17.1% 14.3% 3.3% 16.7% 20.0% 23.1%	90.6% 75.7% 84.6% 66.7% 83.3% 80.8% 62.5% 94.1% 88.9% 89.7% 91.2% 89.8% 85.6% 68.7% 65.9% 76.2% 80.0% 77.8% 72.0% 64.1% 66.7%	0.0% 0.0% 0.0% 0.0% 0.0% 0.0%	0.0% 0.0% 12.5% 3.8% 25.0% 0.7% 1.1% 0.6% 0.0% 0.0% 1.4% 9.7% 17.19 9.5% 16.7% 8.0%	4.1' 10.8 0.0 0.0 0.0 0.0 0.0 0.0 0.0 0.0 0.8 1.9 0.6 1.3 2.7 0.0 0.0 0.0 0.0 0.0 0.0 0.0 0.0 0.0 0
Boxed Off Bozar Electronic Arts Festival BPM Festival BPM Festival Portugal BY:LARM Yo pop Carnaval de Bahidorá CasiMiniFest Chance of Rain	2017 2018 2019 2015 2016 2017 2015 2016 2017 2017 2018 2019 2013 2012 2015 2016 2017 2018 2019 2011 2015 2016 2017 2016 2017 2018 2019 2011 2016 2017 2016 2017 2018 2019 2019 2011 2011 2011 2011 2011 2011	37 39 21 24 26 8 152 377 468 181 157 146 134 82 21 30 36 50 39 6 52	2.9% 10.8% 10.8% 15.4% 33.3% 4.2% 15.4% 12.5% 5.3% 9.3% 7.7% 8.3% 8.9% 10.3% 21.6% 17.1% 14.3% 3.3% 16.7% 20.0% 23.1%	90.6% 75.7% 84.6% 66.7% 83.3% 80.8% 62.5% 94.1% 88.9% 89.7% 91.2% 89.8% 85.6% 68.7% 65.9% 76.2% 80.0% 77.8% 72.0% 64.1% 66.7%	0.0% 0.0% 0.0% 0.0% 0.0% 0.0% 0	0.0% 0.0% 12.5% 3.8% 25.0% 0.7% 1.1% 0.6% 0.0% 0.0% 1.4% 9.7% 17.19 9.5% 16.7% 8.0%	4.1' 10.8' 0.00 0.00 0.00 0.00 0.00 0.00 0.00
Boxed Off Bozar Electronic Arts Festival BPM Festival BPM Festival Portugal BY:LARM /o pop Carnaval de Bahidorá CasiMiniFest Chance of Rain City Sonic	2017 2018 2019 2015 2016 2017 2015 2016 2017 2017 2018 2019 2013 2012 2015 2016 2017 2018 2019 2018 2019 2016 2017 2016 2017	37 39 21 24 26 8 152 377 468 181 157 146 134 82 21 30 36 50 39 6	2.9% 10.8% 10.8% 15.4% 33.3% 4.2% 15.4% 12.5% 5.3% 9.3% 7.7% 8.3% 8.9% 10.3% 21.6% 17.1% 14.3% 3.3% 16.7% 20.0% 23.1% 16.7% 17.3% 28.4%	90.6% 75.7% 84.6% 66.7% 83.3% 80.8% 62.5% 94.1% 88.9% 89.7% 91.2% 89.8% 65.9% 65.9% 77.8% 72.0% 64.1% 66.7% 76.9% 67.9%	0.0% 0.0% 0.0% 0.0% 0.0% 0.0%	0.0% 0.0% 12.5% 3.8% 25.0% 0.7% 1.1% 0.6% 0.0% 0.0% 1.4% 9.7% 17.1% 9.5% 16.7% 5.6% 8.0% 10.3% 16.7% 3.8% 3.7%	4.1' 10.8 0.00 0.00 0.00 0.00 0.00 0.00 0.06 1.3 2.77 0.00 0.00 0.00 0.00 0.00 0.00 0.00
Boxed Off Bozar Electronic Arts Festival BPM Festival BPM Festival Portugal BY:LARM /o pop Carnaval de Bahidorá CasiMiniFest Chance of Rain City Sonic	2017 2018 2019 2015 2016 2017 2015 2016 2017 2017 2018 2019 2013 2012 2015 2016 2017 2018 2019 2014 2016 2017 2018	37 39 21 24 26 8 152 377 468 181 157 146 134 82 21 30 36 50 39 6	2.9% 10.8% 10.8% 15.4% 33.3% 4.2% 15.4% 12.5% 5.3% 9.3% 7.7% 8.3% 8.9% 10.3% 21.6% 17.1% 14.3% 3.3% 16.7% 20.0% 23.1% 16.7% 17.3% 28.4% 17.6%	90.6% 75.7% 84.6% 66.7% 83.3% 80.8% 62.5% 94.1% 88.9% 89.7% 91.2% 85.6% 68.7% 65.9% 76.2% 64.1% 66.7% 72.0% 64.1% 66.7% 76.9% 67.9%	0.0% 0.0% 0.0% 0.0% 0.0% 0.0% 0	0.0% 0.0% 12.5% 3.8% 25.0% 0.7% 1.1% 0.6% 0.0% 0.0% 1.4% 9.7% 17.1% 9.5% 16.7% 5.6% 8.0% 10.3% 16.7% 3.8% 3.7% 5.9%	4.1 10.8 0.0 0.0 0.0 0.0 0.0 0.0 0.8 1.9 0.0 0.0 0.0 0.0 0.0 0.0 0.0 0.0 0.0 0
Boxed Off Bozar Electronic Arts Festival BPM Festival BPM Festival Portugal BY:LARM /o pop Carnaval de Bahidorá CasiMiniFest Chance of Rain City Sonic	2017 2018 2018 2019 2015 2016 2017 2015 2016 2017 2017 2018 2019 2013 2012 2015 2016 2017 2018 2019 2016 2017 2018 2019 2017 2018 2017 2018 2017 2018 2017 2018 2017 2018 2017 2018 2017 2018 2019 2016 2017 2017 2018 2017 2018 2017 2018 2019 2018 2019 2016 2017 2018 2019 2016 2017 2017 2018 2019 2019 2016 2017 2017 2018 2017 2018 2019 2019 2019 2019 2019 2019 2019 2019	37 39 21 24 26 8 152 377 468 181 157 146 134 82 21 30 36 50 39 6 52 81 34 33	2.9% 10.8% 10.8% 15.4% 33.3% 4.2% 15.4% 12.5% 5.3% 9.3% 7.7% 8.3% 8.9% 10.3% 21.6% 17.1% 14.3% 3.3% 16.7% 20.0% 23.1% 16.7% 17.3% 28.4% 17.6%	90.6% 75.7% 84.6% 66.7% 83.3% 80.8% 62.5% 94.1% 88.9% 89.7% 91.2% 85.6% 68.7% 65.9% 76.2% 64.1% 66.7% 72.0% 64.1% 66.7% 76.9% 67.9%	0.0% 0.0% 0.0% 0.0% 0.0% 0.0% 0.0% 0.0%	0.0% 0.0% 12.5% 3.8% 25.0% 0.7% 1.1% 0.6% 0.0% 0.0% 1.4% 9.7% 17.1% 9.5% 16.7% 5.6% 8.0% 10.3% 16.7% 3.8% 3.7% 5.9%	4.1 10.8 0.0 0.0 0.0 0.0 0.0 0.0 0.8 1.9 0.6 1.3 1.3 2.7 0.0 0.0 0.0 0.0 0.0 0.0 0.0 0.0 0.0 0
Boxed Off Bozar Electronic Arts Festival BPM Festival BPM Festival Portugal BY:LARM /o pop Carnaval de Bahidorá CasiMiniFest Chance of Rain City Sonic	2017 2018 2019 2015 2016 2017 2015 2016 2017 2017 2018 2019 2013 2012 2015 2016 2017 2018 2019 2015 2016 2017 2018 2019 2017 2018 2017 2018 2019 2017 2018 2017 2018 2017 2017 2018 2017 2017 2018 2017 2017 2017 2017 2017 2017 2017 2017	37 39 21 24 26 8 152 377 468 181 157 146 134 82 21 30 36 50 39 6 52 81 34 33	2.9% 10.8% 10.8% 15.4% 33.3% 4.2% 15.4% 12.5% 5.3% 9.3% 7.7% 8.3% 8.9% 10.3% 21.6% 17.1% 14.3% 3.3% 16.7% 20.0% 23.1% 16.7% 17.3% 28.4% 17.6% 17.6% 12.1% 29.4%	90.6% 75.7% 84.6% 66.7% 83.3% 80.8% 62.5% 94.1% 88.97% 91.2% 68.7% 65.9% 67.2% 60.77.8% 66.7% 66.7% 67.9% 67.9% 70.6% 57.6% 52.9%	0.0% 0.0% 0.0% 0.0% 0.0% 0.0% 0.0% 0.0%	0.0% 0.0% 12.5% 3.8% 25.0% 0.7% 1.1% 0.6% 0.0% 0.0% 1.4% 9.7% 17.1% 9.5% 16.7% 5.6% 8.0% 10.3% 16.7% 3.8% 3.7% 5.9% 30.3%	4.1 10.8 0.0 0.0 0.0 0.0 0.0 0.0 0.0 0.6 1.3 2.7 0.0 0.0 0.0 0.0 0.0 0.0 0.0 0.0 0.0 0
Boxed Off Bozar Electronic Arts Festival BPM Festival BPM Festival Portugal BY:LARM /o pop Carnaval de Bahidorá CasiMiniFest Chance of Rain City Sonic	2017 2018 2019 2015 2016 2017 2015 2016 2017 2017 2018 2019 2013 2012 2015 2016 2017 2018 2019 2016 2017 2018 2019 2016 2017 2018 2019 2016 2017 2018 2019 2018 2019 2018 2019 2018 2019 2018 2019 2018 2019 2017 2018 2017 2018 2017 2018 2017 2018 2019 2017 2018 2019 2017 2018 2019 2017 2018 2019 2017 2018 2017 2018 2017 2018 2019 2017 2018 2019 2017 2018 2019 2017 2018 2019 2017 2018 2017 2017 2018 2017 2018 2017 2017 2018 2019 2017 2018 2017 2017 2018 2017 2017 2018 2017 2017 2018 2017 2017 2018 2017 2017 2018 2017 2018 2017 2017 2018 2017 2018 2017 2018 2017 2018 2019 2017 2018 2019 2017 2018 2019 2019 2019 2019 2019 2019 2019 2019	37 39 21 24 26 8 152 377 468 181 157 146 134 82 21 30 36 50 39 6 52 81 34 33 17 12	2.9% 10.8% 10.8% 15.4% 33.3% 4.2% 15.4% 12.5% 5.3% 9.3% 7.7% 8.3% 8.9% 10.3% 21.6% 17.1% 14.3% 3.3% 16.7% 20.0% 23.1% 16.7% 21.6% 17.3% 28.4% 17.3% 28.4% 17.6% 17.3% 28.4% 33.3%	90.6% 75.7% 84.6% 66.7% 83.3% 80.8% 62.5% 94.1% 88.9% 89.7% 91.2% 88.8% 85.6% 68.7% 65.9% 76.2% 64.1% 66.7% 77.8% 72.0% 67.9% 67.9% 57.6% 57.6% 50.0%	0.0% 0.0% 0.0% 0.0% 0.0% 0.0% 0.0% 0.0%	0.0% 0.0% 12.5% 3.8% 25.0% 0.7% 1.1% 0.6% 0.0% 0.0% 1.4% 9.7% 17.1% 9.5% 16.7% 5.6% 8.0% 10.3% 16.7% 3.8% 3.7% 5.9% 30.3%	4.1 10.8 0.0 0.0 0.0 0.0 0.0 0.0 0.8 1.9 0.0 0.0 0.0 0.0 0.0 0.0 0.0 0.0 0.0 0
Boxed Off Bozar Electronic Arts Festival BPM Festival BPM Festival Portugal BY:LARM b/o pop Carnaval de Bahidorá CasiMiniFest Chance of Rain City Sonic Click	2017 2018 2019 2015 2016 2017 2015 2016 2017 2017 2018 2019 2013 2012 2015 2016 2017 2018 2019 2016 2017 2018 2019 2016 2017 2018 2019 2016 2017 2018 2019 2018 2019 2018 2019 2018 2019 2018 2019 2018 2019 2017 2018 2017 2018 2017 2018 2017 2018 2019 2017 2018 2019 2017 2018 2019 2017 2018 2019 2017 2018 2017 2018 2017 2018 2019 2017 2018 2019 2017 2018 2019 2017 2018 2019 2017 2018 2017 2017 2018 2017 2018 2017 2017 2018 2019 2017 2018 2017 2017 2018 2017 2017 2018 2017 2017 2018 2017 2017 2018 2017 2017 2018 2017 2018 2017 2017 2018 2017 2018 2017 2018 2017 2018 2019 2017 2018 2019 2017 2018 2019 2019 2019 2019 2019 2019 2019 2019	37 39 21 24 26 8 152 377 468 181 157 146 134 82 21 30 36 50 39 6 52 81 34 33	2.9% 10.8% 10.8% 15.4% 33.3% 4.2% 15.4% 12.5% 5.3% 9.3% 7.7% 8.3% 8.9% 10.3% 21.6% 17.1% 14.3% 3.3% 16.7% 20.0% 23.1% 16.7% 21.6% 17.3% 28.4% 17.3% 28.4% 17.6% 17.3% 28.4% 33.3%	90.6% 75.7% 84.6% 66.7% 83.3% 80.8% 62.5% 94.1% 88.9% 89.7% 91.2% 88.8% 85.6% 68.7% 65.9% 76.2% 64.1% 66.7% 77.8% 72.0% 67.9% 67.9% 57.6% 57.6% 50.0%	0.0% 0.0% 0.0% 0.0% 0.0% 0.0% 0.0% 0.0%	0.0% 0.0% 12.5% 3.8% 25.0% 0.7% 1.1% 0.6% 0.0% 0.0% 1.4% 9.7% 17.1% 9.5% 16.7% 5.6% 8.0% 10.3% 16.7% 3.8% 3.7% 5.9% 30.3%	4.1' 10.8 0.0 0.0 0.0 0.0 0.0 0.0 0.0 0.0 0.0
Boxed Off Bozar Electronic Arts Festival BPM Festival BPM Festival Portugal BY:LARM /o pop Carnaval de Bahidorá CasiMiniFest Chance of Rain City Sonic Click Communikey	2017 2018 2019 2015 2016 2017 2015 2016 2017 2017 2018 2019 2013 2012 2015 2016 2017 2018 2019 2015 2016 2017 2018 2019 2017 2018 2017 2018 2019 2017 2018 2017 2018 2017 2017 2018 2017 2017 2018 2017 2017 2017 2017 2017 2017 2017 2017	37 39 21 24 26 8 152 377 468 181 157 146 134 82 21 30 36 50 39 6 52 81 34 33 17 12	2.9% 10.8% 10.8% 15.4% 33.3% 4.2% 15.4% 12.5% 5.3% 9.3% 7.7% 8.3% 8.9% 10.3% 21.6% 17.1% 21.6% 17.1% 21.6% 17.1% 22.4% 33.3% 37.5% 33.3% 37.5% 13.6% 17.6%	90.6% 75.7% 84.6% 66.7% 83.3% 80.8% 62.5% 94.1% 88.97% 91.2% 68.7% 65.9% 67.2% 60.77.8% 66.7% 66.7% 67.9% 67.9% 70.6% 57.6% 52.9%	0.0% 0.0% 0.0% 0.0% 0.0% 0.0% 0.0% 0.0%	0.0% 0.0% 12.5% 3.8% 25.0% 0.7% 1.1% 0.6% 0.09% 0.09% 1.4% 9.7% 17.1% 9.5% 16.7% 5.6% 8.0% 10.3% 16.7% 3.8% 3.7% 5.9% 30.3% 17.6% 8.3% 12.5% 4.5% 0.0%	4.1' 10.8' 0.00 0.00 0.00 0.00 0.00 0.8' 1.9 0.00 0.00 0.00 0.00 0.00 0.00 0.00
Boom Festival Boxed Off Bozar Electronic Arts Festival BPM Festival BPM Festival Portugal BY:LARM C/o pop Carnaval de Bahidorá CasiMiniFest Chance of Rain City Sonic Click Communikey Comunite	2017 2018 2019 2015 2016 2017 2015 2016 2017 2017 2018 2019 2013 2012 2015 2016 2017 2018 2019 2011 2015 2016 2017 2018 2019 2011 2017 2018 2019 2014 2016 2017 2016 2017 2018 2019 2011 2016 2017 2018 2019 2016 2017 2018 2019 2018 2019 2018 2019 2018 2019 2018 2019 2018 2019 2018 2019 2018 2019 2018	37 39 21 24 26 8 152 377 468 181 157 146 134 82 21 30 36 50 39 6 52 81 33 37 17 12 16 22 34 40	2.9% 10.8% 10.8% 15.4% 33.3% 4.2% 15.4% 12.5% 5.3% 9.3% 7.7% 8.3% 8.9% 10.3% 21.6% 17.1% 21.6% 17.1% 21.6% 17.1% 22.4% 33.3% 37.5% 33.3% 37.5% 13.6% 17.6%	90.6% 75.7% 84.6% 66.7% 83.3% 80.8% 62.5% 94.1% 88.9% 89.7% 91.2% 89.8% 85.6% 68.7% 65.9% 76.2% 80.0% 64.1% 66.7% 70.6% 57.6% 50.0% 50.0% 81.8% 82.4%	0.0% 0.0% 0.0% 0.0% 0.0% 0.0% 0.0% 0.0%	0.0% 0.0% 12.5% 3.8% 25.0% 0.7% 1.1% 0.6% 0.09% 0.09% 1.4% 9.7% 17.1% 9.5% 16.7% 5.6% 8.0% 10.3% 16.7% 3.8% 3.7% 5.9% 30.3% 17.6% 8.3% 12.5% 4.5% 0.0%	4.1' 10.8 0.0 0.0 0.0 0.0 0.0 0.0 0.0 0.0 0.0
Boxed Off Bozar Electronic Arts Festival BPM Festival BPM Festival Portugal BY:LARM c/o pop Carnaval de Bahidorá CasiMiniFest Chance of Rain City Sonic Click Communikey	2017 2018 2019 2015 2016 2017 2015 2016 2017 2017 2017 2018 2019 2013 2012 2015 2016 2017 2018 2019 2014 2016 2017 2018 2019 2014 2016 2017 2018 2017 2018 2019 2014 2016 2017 2018 2019 2014 2016 2017 2018 2019 2016 2017 2016 2017 2018 2019 2016 2017 2018 2019 2016	37 39 21 24 26 8 152 377 468 181 157 146 134 82 21 30 36 50 39 6 52 81 34 33 17 12 16 22 34	2.9% 10.8% 10.8% 15.4% 33.3% 4.2% 15.4% 12.5% 5.3% 9.3% 7.7% 8.3% 8.9% 10.3% 21.6% 17.1% 14.3% 3.3% 16.7% 20.0% 23.1% 16.7% 17.3% 28.4% 17.6% 17.16% 12.1% 29.4% 33.3% 37.5% 13.6%	90.6% 75.7% 84.6% 66.7% 83.3% 80.8% 62.5% 94.1% 88.9% 89.7% 91.2% 89.8% 65.9% 65.9% 76.2% 80.0% 77.8% 72.0% 64.1% 66.7% 76.9% 75.9% 50.0% 50.0% 50.0% 81.8% 82.4%	0.0% 0.0% 0.0% 0.0% 0.0% 0.0% 0.0% 0.0%	0.0% 0.09% 12.59% 3.89% 25.09% 0.77% 1.11% 0.63% 0.09% 0.09% 1.44% 9.77% 17.11% 9.55% 16.77% 5.69% 8.09% 10.39% 16.79% 3.87% 5.99% 30.33% 17.69% 8.33% 12.55%	4.1' 10.8 0.00 0.00 0.00 0.00 0.00 0.00 0.00

estival	Year	Number of Acts	Female	Male	Non-binary	Mixed	U
crosstown Rebels pres. Get Lost Miami	2018 2019	49 51	14.3% 7.8%	85.7% 76.5%	0.0% 0.0%	0.0%	0.0
Crssd Festival	2016 2017	41 45	7.3% 8.9%	76.5% 92.7%	0.0%	3.9% 0.0%	0.0
	2018	41	17.1%	86.7% 78.0%	0.0%	4.4% 2.4%	2.4
TM	2019 2013	49 181	20.4% 9.9%	77.6% 84.5%	0.0%	2.0% 3.9%	0.0
	2014	101	14.9%	76.2%	:	8.9%	0.0
	2015 2016	146 187	22.6% 32.1%	73.3% 58.3%		4.1% 9.6%	0.0
	2017 2018	125 144	42.4% 38.2%	48.8% 45.1%	3.2% 4.2%	5.6% 12.5%	0.0
	2019	205	40.5%	48.3%	2.4%	8.8%	0.
Synetart	2016 2017	13 22	30.8% 36.4%	53.8% 36.4%	0.0%	15.4% 13.6%	0. 13.
ay for Night	2016 2017	69 69	13.0%	75.4%	0.0%	11.6%	0. 1.
Pecibel Festival	2014	145	23.2% 12.4%	68.1% 82.1%	0.0%	7.2% 5.5%	0.
Dekmantel Festival Amsterdam	2015 2014	131 80	15.3% 2.5%	84.0% 96.3%		0.8% 1.3%	0. 0.
orana torrodavar, anotordam	2015	103	4.9%	95.1%		0.0%	0.
	2016 2017	23 101	13.0% 12.9%	87.0% 83.2%	0.0%	0.0% 4.0%	0. 0.
	2018	114	19.3%	76.3%	0.0%	4.4%	0.
ekmantel Festival São Paulo	2019 2017	150 54	24.0% 20.4%	68.0% 79.6%	0.7% 0.0%	6.0% 0.0%	1. 0.
ekmantel Festival Tokyo April	2018 2016	50 33	22.0%	78.0% 97.0%	0.0%	0.0% 0.0%	0. 0.
ekmantel Festival Tokyo November	2016	16	3.0% 18.8%	81.3%			0.
ekmantel London ekmantel Selectors	2016 2016	10 71	0.0% 7.0%	100.0% 93.0%		0.0% 0.0%	0. 0.
2	2017	76	7.9%	92.1%	0.0%	0.0%	0.
	2018 2019	72 74	25.0% 29.7%	72.2% 63.5%	0.0% 0.0%	2.8% 5.4%	0. 1.
esert Hearts Spring	2016	37	5.4%	91.9%		0.0%	2.
	2017 2018	41 36	4.9% 8.3%	92.7% 91.7%	0.0% 0.0%	2.4% 0.0%	0. 0.
inter Divid Company	2019	33	6.1%	93.9%	0.0%		0.
irty Bird Campout	2015 2016	35 35	5.7% 2.9%	88.6% 94.3%	· · · · · · · · · · · · · · · · · · ·	5.7% 2.9%	0
irty Bird Campout East irty Bird Campout West	2018	61	9.8%	86.9%	0.0%	0.0%	3.
nty blid Campout West	2017 2018	52 69	7.7% 14.5%	90.4% 75.4%	0.0% 0.0%	1.9% 0.0%	0. 10.
pnaufestival	2019 2015	61 39	18.0% 12.8%	82.0% 69.2%	0.0%	0.0% 17.9%	0.
on lautestival	2016	49	8.2%	71.4%	:	18.4%	2.
	2017 2018	47 45	17.0% 31.1%	74.5% 48.9%	0.0% 2.2%	8.5% 17.8%	0.
	2019	59	22.0%	44.1%	3.4%	22.0%	8.
our Festival _may Festival	2012 2012	232 18	2.2% 50.0%	90.5% 5.6%		7.3% 44.4%	0. 0.
clipse Festival	2018	111	5.4%	91.0%	0.0%	3.6% 10.3%	0.
kkofestivalen lectric Daisy Carnival New York	2012 2012	29 81	3.4% 7.4%	86.2% 87.7%		10.3% 4.9%	0. 0.
lectric Daisy Carnival Orlando	2012	57	1.8%	94.7%		3.5%	0.
ectric Spring	2016 2017	33 13	30.3% 53.8%	54.5% 46.2%	0.0%	15.2% 0.0%	0.
	2018	17	58.8%	29.4%	0.0%	11.8%	0.
ectric Spring Huddersfield	2019 2013	17 15	52.9% 6.7%	35.3% 93.3%	0.0%	11.8% 0.0%	0. 0.
	2015 2016	16 20	25.0% 10.0%	62.5% 50.0%		0.0% 40.0%	12. 0.
	2017	14	21.4%	64.3%	0.0%	14.3%	0.
	2018 2019	11 8	18.2% 37.5%	27.3% 62.5%	0.0% 0.0%	54.5% 0.0% 6.2%	0.
ectron Festival	2013	97	6.2%	87.6%	0.070	6.2%	0
	2014 2016	99 95	12.1% 21.1%	82.8% 74.7%		5.1% 4.2%	0
	2017	73	9.6%	84.9%	1.4%	4.1%	0
	2018 2019	100 97	11.0% 19.6%	86.0% 69.1%	0.0%	3.0% 6.2%	0 5
ectronica En Abril	2014	16	25.0%	68.8%		6.3%	0
	2015 2016	13 12	7.7% 0.0%	84.6% 100.0%	· · · · · · · · · · · · · · · · · · ·	7.7% 0.0%	0
	2017	10	30.0%	70.0%	0.0%	0.0%	0
	2018 2019	13 11	23.1% 36.4%	61.5% 27.3%	0.0%	15.4% 36.4%	0
evate	2016	44	13.6%	84.1%		36.4% 2.3%	0
	2017 2018	52 58	17.3% 22.4%	73.1% 70.7%	0.0% 1.7%	9.6% 5.2%	0
ufònic	2019 2014	55 14	32.7% 14.3%	52.7% 71.4%	0.0%	14.5%	0
aror no	2017	24	20.8%	50.0% 53.3%	0.0%	14.3% 29.2% 17.8%	0
	2018 2019	45 41	26.7% 24.4%	53.3% 65.9%	2.2% 0.0%	17.8% 9.8%	0
ufònic Urbà	2017	10	10.0%	65.9% 50.0%	0.0%	40.0%	0
	2018 2019	9	11.1% 10.0%	88.9% 40.0%	0.0% 10.0%	0.0% 40.0%	0
ascinoma Festival	2016	41	7.3%	90.2% 86.7%		2.4%	0
estival FORTE	2017 2017	15 35	13.3% 17.1%	80.0%	0.0% 0.0%	0.0% 2.9%	0
-	2018	43	14.0%	67.4%	2.3%	14.0%	2.
FKT	2019 2019	35 37	20.0% 21.6%	77.1% 70.3%	0.0% 0.0%	2.9% 5.4%	0. 2.
eld Maneuvers	2017	59	23.7%	71.2% 65.5%	0.0%	5.1% 3.4%	0.
	2018 2019	58 61	31.0% 36.1%	54.1%	0.0% 0.0%	9.8%	0. 0.
ow Festival	2012	133	5.3%	76.7%		18.0%	0.
ORM Arcosanti	2015 2016	26 32	26.9% 21.9%	57.7% 71.9%	· · · · · · · · · · · · · · · · · · ·	15.4% 6.3%	0.
	2017 2018	37 39	29.7% 46.2%	62.2% 35.9%	0.0% 5.1%	8.1% 12.8%	0.
	2019	45	48.9%	44.4%	0.0%	6.7%	0.
ameworks festival	2013	9	11.1%	88.9%		0.0%	0.

estival	Year	Number of Acts	Female	Male	Non-binary	Mixed	U
ree Rotation reedom Festival	2014 2017	88 35	13.6%	75.0% 94.3%	0.0%	1.1% 0.0%	10.2 2.9
. Societies	2018	31	2.9% 19.4%	94.3% 74.2%	0.0%		6.
ull of Noises	2019 2018	39 9	17.9% 44.4%	82.1% 22.2%	0.0% 0.0%	0.0% 33.3%	0.0
urther Future	2019 2016	9 61	33.3% 6.6%	22.2% 66.7%	0.0%	0.0%	0.0
usion	2012	251	9.6%	83.6% 69.3%		9.8% 21.1%	0.0
	2015 2016	552 726	10.9% 10.9%	71.0% 72.7%		14.9% 14.0%	3.0 2.0
	2018	386	9.1%	62.2%	0.3%	22.5%	6.0
utureEverything	2019 2013	315 22	20.6% 4.5%	75.6% 90.9%	0.0%	2.2% 4.5%	1.6
, 0	2015	27	11.1%	81.5%		3.7%	3.
YF Fest	2016 2016	21 52	19.0% 15.4%	66.7% 78.8%		14.3% 5.8%	0.0
arbicz	2017 2017	68 190	23.5% 13.2%	66.2% 78.9%	0.0% 0.0%	8.8% 7.9%	1.0
	2018	256	13.7%	78.1%	0.0%	8.2%	0.0
eometry of Now rounded Festival	2017 2018	30 21	6.7% 52.4%	80.0% 42.9%	0.0% 4.8%	13.3% 0.0%	0.0
	2019	20	55.0%	40.0%	5.0%		0.0
uteZeit Festival	2016 2017	10 14	0.0%	100.0% 100.0%	0.0%	0.0%	0.0
	2018	9	22.2%	77.8%	0.0%		0.0
eart of Noise	2019 2015	17 28	5.9% 7.1%	94.1% 89.3%	0.0%	0.0% 3.6%	0.0
	2016 2017	26 25	7.7% 24.0%	84.6%	0.0%	7.7%	0.0
	2018	29	17.2%	76.0% 79.3%	0.0%	0.0% 3.4%	0.0
eroines of Sound	2019 2016	29 19	31.0% 94.7%	55.2% 0.0%	0.0%	13.8%	0.0
oronico or ocuriu	2017	20	95.0%	0.0%	0.0%	5.3% 5.0%	0.0
	2018 2019	21 22	85.7% 95.5%	0.0% 0.0%	9.5% 0.0%	4.8% 4.5%	0.0
oly Ship	2017	142	9.2%	89.4%	0.0%	1.4%	0.
	2018 2019	116 123	13.8% 6.5%	86.2% 89.4%	0.0% 0.0%	0.0% 0.0%	0.0 4.
orst	2017	28	10.7%	85.7%	0.0%	3.6%	0.0
	2018 2019	47 60	19.1% 35.0%	80.9% 65.0%	0.0% 0.0%		0.0
otbox	2018	55	7.3%	90.9%	0.0%	1.8%	0.0
perreality	2019 2017	50 80	4.0% 40.0%	94.0% 46.3%	0.0% 5.0%	2.0% 8.8%	0. 0.
	2018 2019	43 60	44.2% 63.3%	32.6% 30.0%	7.0% 1.7%	16.3% 5.0%	0. 0.
yte Berlin - NYE Week	2014	28	7.1%	92.9%	1.7 70	0.0%	0.
ove Techno	2012 2014	37 36	0.0% 5.6%	97.3%		2.7%	0. 0.
ove Techno Europe	2014	24	0.0%	91.7% 100.0%		2.8% 0.0%	0.
	2016 2017	21 22	0.0% 9.1%	100.0% 90.9%	0.0%	0.0%	0. 0.
	2018	22	9.1%	90.9%	0.0%		0.0
AS Festival	2019 2015	25 35	16.0% 17.1%	80.0% 74.3%	0.0%	0.0% 8.6%	4. 0.
loofest	2015	118	16.9%	79.7%		1.7%	1.
	2016 2017	109 140	35.8% 29.3%	60.6% 63.6%	0.0%	3.7% 5.7%	0. 1.
	2018	53	22.6%	75.5%	1.9%	5.7% 0.0%	0.
Bienal Música Hoje	2019 2015	85 73	21.2% 8.2%	74.1% 91.8%	1.2%	0.0%	0.
somnia	2014 2015	22 34	18.2% 26.5%	59.1% 67.6%		22.7% 5.9%	0. 0.
	2016	26	30.8%	61.5%		7.7%	0.
	2017 2018	26 30	26.9% 50.0%	57.7% 43.3%	0.0% 6.7%	15.4% 0.0%	0. 0.
	2019	41	41.5%	53.7%	2.4%	2.4% 11.5%	0.
onal	2015 2016	26 38	26.9% 31.6%	61.5% 55.3%		11.5% 10.5%	0. 2.
	2017	41	53.7%	41.5%	0.0%	4.9%	0.
	2018 2019	54 63	38.9% 31.7%	51.9% 52.4%	1.9% 0.0%	5.6% 15.9%	1. 0.
ontrA2punkt	2014	9	0.0%	66.7%		33.3% 5.9%	0.
RAA! Festival aak Festival	2014 2015	17 13	5.9% 15.4%	88.2% 61.5%	· · · · · · · · · · · · · · · · · · ·	23.1%	0. 0.
	2016	22	4.5%	81.8%	0.00/	13.6%	0.
	2017 2018	23 22	17.4% 27.3%	65.2% 54.5%	0.0% 0.0%	13.0% 9.1%	4. 9.
ake Festival	2019 2013	20 37	15.0% 10.8%	55.0% 89.2%	0.0%	20.0% 0.0%	10. 0.
ane i estivai	2014	42	14.3%	83.3%	:	2.4%	0.
	2015 2016	48 49	18.8% 16.3%	70.8% 81.6%		10.4%	0. 0.
	2017	56	26.8%	62.5%	0.0%	2.0% 8.9%	1.
	2018 2019	59 50	30.5% 42.0%	54.2% 44.0%	0.0%	6.8% 10.0%	8. 4.
E.V. Festival	2014	21	4.8%	85.7%		9.5%	0.
	2015 2016	20 30	5.0% 13.3%	95.0% 86.7%		0.0% 0.0%	0. 0.
	2017	46	4.3%	89.1%	0.0%	6.5%	0.
	2018 2019	34 30	20.6% 23.3%	67.6% 63.3%	2.9% 0.0%	8.8% 13.3%	0. 0.
E.V. Matadero	2019	42	26.2%	64.3%	2.4%	7.1%	0.
Estrany abyrinth	2014 2015	12 16	8.3% 0.0%	75.0% 100.0%	· · · · · · · · · · · · · · · · · · ·	16.7% 0.0%	0. 0.
	2017	13	0.0%	100.0%	0.0%	0.0%	0.
	2018 2019	16 8	0.0% 12.5%	93.8% 87.5% 93.3%	0.0% 0.0%	0.0% 0.0%	6. 0.
apsus Festival	2014 2016	15 17	6.7% 17.6%	93.3% 82.4%		0.0% 0.0%	0. 0.
	2017	11	18.2%	81.8%	0.0%	0.0%	0.0
apsus Festival Act I	2018 2019	18 6	11.1% 50.0%	88.9% 50.0%	0.0% 0.0%	0.0% 0.0%	0. 0.
	2019	U	JU.U //0	JU.U70	U.U /0	0.0 /0	U.I

estival	Year	Number of Acts	Female	Male	Non-binary	Mixed	UI
apsus Festival Act III EM Festival	2019 2015	5 22	100.0% 9.1%	0.0% 68.2%	0.0%	0.0% 22.7%	0.0
	2016	29	6.9%	79.3%		13.8%	0.0
	2017 2018	23 19	17.4% 21.1%	47.8% 47.4%	0.0% 0.0%	34.8% 31.6%	0.0
ente Kabinet	2019 2016	29 29	41.4% 3.4%	27.6% 93.1%	0.0%	31.0%	0.0
ente Nabinet	2017	26	19.2%	76.9%	0.0%	3.4% 3.8%	0.0
	2018 2019	49 61	20.4% 32.8%	71.4% 65.6%	2.0% 0.0%	6.1% 1.6%	0.0
es Femmes s'en Mêlent	2013	26	84.6%	0.0%		15 4%	0.0
es Siestes Electroniques Coimbra es Siestes Electroniques Nogent	2019 2019	8 9	12.5% 0.0%	50.0% 66.7%	0.0%	25.0% 22.2% 0.0%	12.5 11.1
es Siestes Electroniques Paris	2015	10	10.0%	90.0%		0.0%	0.0
	2016 2017	8 7	0.0% 14.3%	75.0% 85.7%	0.0%	25.0% 0.0%	0.0
es Siestes Electroniques Toulouse	2014	12	16.7%	66.7%		16.7%	0.0
	2015 2016	12 13	25.0% 7.7%	66.7% 84.6%		8.3% 7.7%	0.0
	2017	13	23.1%	84.6% 69.2%	0.0%		7.7
	2018 2019	16 20	18.8% 25.0%	68.8% 70.0%	0.0%	12.5% 5.0%	0.0 0.0
ife	2017	131	9.9%	82.4%	0.0%	1.5%	6.1
	2018 2019	102 97	13.7% 16.5%	79.4% 75.3%	1.0% 0.0%	2.0% 2.1% 8.3%	3.9 6.2
ghtning in a Bottle	2016	72	11.1%	80.6%		8.3%	0.0
	2017 2018	105 220	13.3% 14.1%	72.4% 71.8%	0.0%	14.3% 6.8%	0.0 7.3
	2019	232	12.9%	72.0%	0.0%	9.5%	5.6
sten Festival	2017 2018	51 50	7.8% 12.0%	90.2% 84.0%	0.0%	2.0% 4.0%	0.0
	2019	66	21.2%	84.0% 75.8%	0.0%	4.0% 1.5%	1.8
ostTheory ove Saves the Day	2013 2016	126 124	1.6% 4.0%	98.4% 83.9%		0.0% 10.5%	0.0 1.6
5.0 Sa.05 a.0 Sa,	2017	101	13.9%	80.2%	0.0%	5.9%	0.0
	2018 2019	92 86	14.1% 18.6%	79.3% 75.6%	0.0%	5.4% 4.7% 7.2%	1.1
ovebox	2016	166	11.4%	75.9%		7.2%	5.4
	2017 2018	63 73	11.1% 20.5%	74.6% 74.0%	0.0% 0.0%	11.1% 5.5%	3.2
	2019	79	31.6%	60.8%	0.0%	5.5% 5.1%	2.5
unchmeat	2012 2014	22 38	13.6% 7.9%	68.2%		18.2% 10.5%	0.0 2.6
	2015	36	27.8%	78.9% 72.2%	:		0.0
	2016 2017	38 30	26.3% 13.3%	68.4%	0.0%	5.3%	0.0 3.0
	2017	34	5.9%	63.3% 67.6%	0.0%	20.0% 23.5%	2.9
láchác	2019 2014	34 64	11.8%	70.6%	2.9%	11.8%	2.9
IAGNETIC Festival	2014	10	6.3% 0.0%	92.2% 100.0%		1.6% 0.0%	0.0
laintenant	2015 2016	29 37	31.0% 29.7%	69.0%		0.0% 5.4%	0.0
	2017	61	32.8%	64.9% 47.5%	0.0%	6.6%	13.1
	2018 2019	52 46	26.9% 34.8%	73.1%	0.0% 0.0%	0.0% 6.5%	0.0 2.2
lamby on the Beach	2019	40	14.3%	56.5% 81.0%	0.0%	4.8%	0.0
	2017 2018	61 49	16.4%	78.7%	0.0%	4.9%	0.0
lanana Cuba	2016	32	12.2% 9.4%	79.6% 81.3%	0.0%	8.2% 9.4%	0.0
leakusma	2016	66	9.1%	84.8%		6.1%	0.0
	2017 2018	86 92	18.6% 16.3%	70.9% 71.7%	0.0% 0.0%	5.8% 9.8%	4.7 2.2
lalti	2019	101	15.8%	73.3%	0.0%	10.9%	0.0
lelt!	2012 2014	59 72	8.5% 9.7%	81.4% 80.6%	· · · · · · · · · · · · · · · · · · ·	10.2% 9.7%	0.0
	2015	120	10.8%	80.8%		8.3%	0.0
	2016 2017	121 110	14.9% 23.6%	80.2% 71.8%	0.0%	5.0% 3.6%	0.0
	2018	100	35.0%	55.0%	2.0%	7.0%	1.0
IEM	2019 2015	120 23	35.0% 26.1%	56.7% 43.5%	1.7%	5.0% 30.4%	1.7
	2016	17	41.2%	52.9%		5.9%	0.0
etamorphose	2017 2012	31 20	19.4% 5.0%	51.6% 90.0%	0.0%	25.8% 5.0%	3.2 0.0
ira Festival	2014	50	6.0%	88.0%	· .	6.0%	0.0
	2016 2017	32 38	12.5% 7.9%	78.1% 78.9%	0.0%	9.4% 10.5%	0.0
	2018	44	25.0%	54.5%	0.0%	20.5%	0.0
odern Festival	2019 2016	37 21	32.4% 4.8%	37.8% 95.2%	2.7%	24.3% 0.0%	2.7
onegros	2014	41	7.3%	92.7%	· .	0.0%	0.0
oogfest	2016 2017	114 88	25.4% 34.1%	70.2% 56.8%	0.0%	4.4% 9.1%	0.0
	2018	115	40.0%	49.6%	1.7%	7.0%	1.7
ovement Detroit	2019 2013	85 77	29.4% 10.4%	47.1% 88.3%	3.5%	7.1% 1.3%	12.9 0.0
o.oone boardie	2015	143	7.0%	90.9%	·	0.7%	1.
	2016	124	12.9%	83.9%	0.0%	1.6%	1.0
	2017 2018	113 89	9.7% 21.3%	85.8% 76.4%	0.0%	4.4% 2.2%	0. 0.
usic unlimited	2019	72	18.1%	79.2%	0.0%	2.2%	0.0
usic unlimited usic we'd like to hear	2012 2016	28 10	21.4% 10.0%	64.3% 20.0%		14.3% 70.0%	0.0
usikprotokoll	2015	69	23.2%	72.5%	· .	4.3%	0.0
	2016 2017	51 18	23.5% 16.7%	68.6% 61.1%	0.0%	7.8% 22.2%	0.0
		15	13.3%	26.7%	0.0%	60.0%	0.0
	2018		13.370	20.1 /0		00.070	
lutek AR	2019 2017	62 38	27.4% 13.2%	62.9% 76.3%	0.0% 0.0%	9.7% 10.5%	0.0

- estival	Year	Number of Acts	Female	Male	Non-binary	Mixed	U
Mutek Barcelona	2013 2014	24 27	4.2% 7.4%	91.7% 88.9%		4.2% 3.7%	0.0
	2015	17	11.8%	76.5%		11.8%	0.0
	2016 2017	31 25	12.9% 28.0%	87.1% 64.0%	0.0%	0.0% 8.0%	0.0
	2018	39	20.5%	74.4% 68.2%	0.0%	2.6% 11.4%	2.6
flutek JP	2019 2017	44 29	18.2% 10.3%	68.2%	2.3% 0.0%	11.4% 20.7%	0.0
	2018	56	26.8%	58.9%	0.0%	14.3%	0.0
Mutek Montreal	2019 2012	6 56	0.0% 7.1%	83.3% 82.1%	0.0%	16.7% 10.7%	0.0
idion Montreal	2014	104	7.7%	86.5%	· · · · · · · · · · · · · · · · · · ·	5.8% 1.3%	0.0
	2015 2016	77 81	10.4% 18.5%	80.5% 72.8%		1.3% 8.6%	7.8 0.0
	2017	106	18.9%	71.7%	0.9%	7.5%	0.9
	2018 2019	120 109	39.2% 29.4%	46.7%	2.5% 0.0%	10.0%	1.7 0.0
lutek MX	2019	49	8.2%	56.9% 89.8%	0.0%	13.8% 2.0% 6.3%	0.0
	2016	64	12.5%	81.3%		6.3%	0.0
	2017 2018	50 59	20.0% 20.3%	72.0% 66.1%	2.0% 0.0%	6.0% 11.9%	0.0 1.7
	2019	55	20.0%	70.9%	1.8%	7.3%	0.0
Nysteryland Iation of Gondwana	2016 2014	109 36	10.1% 11.1%	85.3% 83.3%	•	1.8% 5.6%	2.8 0.0
leopop Festival	2012	48	6.3%	93.8%		0.0%	0.0
lew Forms Festival	2014 2016	54 38	13.0% 28.9%	79.6% 65.8%		1.9% 5.3%	5.6 0.0
	2017	31	35.5%	54.8%	0.0%	9.7%	0.0
EXT Festival	2019 2014	59 17	39.0% 11.8%	35.6%	3.4%	15.3% 0.0%	6.8
eXTones Festival	2014	6	16.7%	88.2% 83.3%	0.0%	0.0%	0.0
	2018	7	14.3%	85.7%	0.0%		0.0
orbergfestival	2019 2012	10 74	30.0% 16.2%	50.0% 83.8%	0.0%	20.0% 0.0%	0.0
	2014	83	30.1%	62.7%		6.0%	1.2
	2015 2016	72 64	41.7% 42.2%	56.9% 46.9%		1.4% 10.9%	0.0
	2017	60	48.3%	38.3%	5.0%	8.3%	0.0
	2018	65	44.6%	40.0%	1.5%	13.8%	0.0
ördik Impakt	2019 2014	54 50	40.7% 6.0%	53.7% 80.0%	0.0%	1.9% 14.0%	3.7
	2015	44	2.3%	93.2%		4.5%	0.0
	2016 2017	51 53	7.8% 20.8%	84.3% 73.6%	0.0%	7.8% 1.9%	0.0 3.8
	2018	52	13.5%	73.1%	0.0%	9.6%	3.8
avea Eraguanaiaa	2019 2015	26 43	11.5%	84.6%	0.0%	3.8%	0.0
lovas Frequencias	2016	39	27.9% 17.9%	65.1% 76.9%		7.0% 5.1%	0.0
	2017	19	31.6%	76.9% 57.9%	0.0%	10.5%	0.0
	2018 2019	21 26	23.8% 42.3%	57.1% 46.2%	9.5% 0.0%	9.5% 11.5%	0.0
uits Sonores	2013	167	7.2%	87.4%		5.4%	0.0
	2015 2016	181 157	5.5% 10.2%	87.3% 84.1%		7.2% 5.7% 4.3%	0.0
	2017	161	11.8%	83.9%	0.0%	4.3%	0.0
	2018 2019	95 133	9.5% 18.8%	81.1% 72.9%	0.0% 0.0%	5.3% 5.3%	4.2 3.0
luits Sonores & European Lab Brussels	2018	59	13.6%	79.7%	0.0%	3.4%	3.4
yege Nyege	2017	83	12.0%	72.3%	0.0%	2.4%	13.3
	2018 2019	107 149	26.2% 25.5%	69.2% 62.4%	0.9% 1.3%	5.4%	0.9 5.4
asis (2017	44	15.9%	81.8%	0.0%	2.3%	0.0
	2018 2019	56 51	25.0% 31.4%	71.4% 66.7%	0.0% 0.0%	3.6% 2.0%	0.0
off_Herzios	2014	17	17.6%	82.4%		0.0%	0.0
ortreders pen Music	2016 2016	9	0.0% 0.0%	100.0% 88.9%		0.0% 11.1%	0.0
lutlook	2016	61	4.9%	82.0%		6.6%	6.6
	2017	280	10.4%	87.9%	0.0%	1.4%	0.4
	2018 2019	371 172	7.8% 15.7%	88.7% 79.1%	0.5% 0.0%	1.3% 1.7%	1.6 3.5
irate Station	2016	8	12.5%	87.5% 88.9%		0.0%	0.0
	2017 2018	9 6	0.0%	88.9% 100.0%	0.0% 0.0%	11.1% 0.0%	0.0
	2019	8	0.0%	87.5% 63.6%	0.0%	12.5% 13.6%	0.0
itchfork Music Festival Chicago	2016 2016	44 71	22.7% 33.8%	63.6% 45.1%		13.6%	0.0
op-Kultur oprevo	2015	17	5.9%	94.1%		19.7% 0.0%	0.0
résence Électronique	2017	21	23.8%	94.1% 76.2%	0.0%	0.0%	0.0
	2018 2019	15 15	13.3% 26.7%	80.0% 73.3%	0.0%	6.7% 0.0%	0.0
rimavera Sound	2014	145	9.0%	73.3% 74.5%		14.5%	2.
	2015 2016	197 156	10.2% 7.7%	69.5% 83.3%		15.7% 9.0%	4.6 0.0
	2017	192	13.5%	83.3% 73.4%	0.0%	9.0% 13.0%	0.0
	2018 2019	165 295	21.2% 44.7%	65.5% 44.1%	0.6% 0.0%	10.3% 11.2%	2.4 0.0
-O2 festival the other the self	2015	8	50.0%	50.0%	0.076		0.0
pinhow Diogo Club	2016	4	50.0%	25.0%		25.0%	0.0
ainbow Disco Club	2016 2017	23 24	4.3% 8.3%	91.3% 91.7%	0.0%	4.3% 0.0%	0.0
	2018	19	21.1%	73.7%	0.0%	5.3%	0.0
e-Textured	2019 2019	20 48	10.0% 41.7%	90.0% 56.3%	0.0%	0.0% 2.1%	0.0
e-rextured eperkusound	2017	49	6.1%	89.8%	0.0%	4.1%	0.0
	2018	42	7.1%	90.5%	0.0%	2.4%	0.0
ewire	2019 2016	72 61	5.6% 24.6%	79.2% 63.9%	2.8%	8.3% 11.5%	4.2 0.0
	2017	74	18.9%	68.9%	0.0%	10.8%	1.4
	2018	91	29.7%	46.2%	3.3% 2.2%	16.5%	4.4

Festival	Year	Number of Acts	Female	Male	Non-binary	Mixed	U
Rokolectiv	2015 2016	17 16	17.6% 31.3%	76.5% 68.8%		5.9% 0.0%	0.0
	2017 2018	15 14	31.3% 26.7% 42.9%	68.8% 73.3% 57.1%	0.0% 0.0%	0.0% 0.0%	0.0
	2019	14	57.1%	35.7%	0.0%	7.1%	0.0
loskilde ural	2015 2017	169 50	17.2% 14.0%	73.4% 76.0%	2.0%	9.5% 2.0%	0.0 6.0
	2018 2019	57 35	19.3% 14.3%	61.4% 74.3%	0.0% 0.0%	8.8% 0.0%	10.5 11.4
3kt0r UFO - 30 Jahre Techno	2018	24	45.8%	54.2%	0.0%	0.0%	0.0
anatorium Dzwieku	2017 2018	35 19	22.9% 31.6%	77.1% 57.9%	0.0% 0.0%	0.0% 10.5%	0.0
Saturnalia	2019 2017	24 34	25.0% 8.8%	70.8% 76.5%	0.0% 0.0%	4.2% 5.9%	0.0
atarrana	2018	47	8.5%	61.7%	0.0%	6.4%	23.4
chiev	2019 2015	46 19	19.6% 21.1%	45.7% 73.7%	2.2%	13.0% 5.3%	19.6
	2016 2017	17 19	17.6% 31.6%	64.7% 68.4%	0.0%	17.6% 0.0%	0.0
	2018	19	31.6%	63.2%	0.0%	5.3%	0.0
SCOPE	2019 2016	19 11	57.9% 9.1%	42.1% 81.8%	0.0%	0.0% 9.1%	0.0
	2017	10	10.0%	80.0%	0.0%	10.0% 12.5%	0.0
Scopitone	2018 2016	8 42	12.5% 14.3%	62.5% 81.0%	0.0%	4.8%	12.5 0.0
	2017 2018	43 37	18.6% 24.3%	72.1% 54.1%	0.0% 2.7%	4.7% 13.5%	4.7 5.4
DI MIL NI	2019	56	28.6%	48.2%	0.0%	12.5%	10.7
She Makes Noise	2015 2016	<u>4</u> 6	75.0% 100.0%	0.0% 0.0%	· · · · · · · · · · · · · · · · · · ·	25.0% 0.0%	0.0
	2017 2018	7	85.7% 100.0%	0.0% 0.0%	14.3% 0.0%	0.0% 0.0%	0.0
	2019	8	100.0%	0.0%	0.0%		0.0
Signal	2018 2019	58 65	12.1% 16.9%	82.8% 76.9%	0.0% 0.0%	1.7% 1.5%	3.4 4.6
Sirilo Music Festival	2016	18	5.6%	94.4%		0.0%	0.0
Skanu Mezs	2015 2016	27 22	25.9% 9.1%	70.4% 81.8%	· · · · · · · · · · · · · · · · · · ·	3.7% 9.1%	0.0
	2017 2018	17 23	29.4% 30.4%	58.8% 52.2%	0.0% 0.0%	11.8% 17.4%	0.0
	2019	21	14.3%	76.2%	0.0%	9.5% 17.6%	0.0
SKIF	2016 2017	17 9	17.6% 33.3%	64.7% 55.6%	0.0%	17.6% 0.0%	0.0 11.1
	2018	11	9.1%	72.7%	0.0%	18.2%	0.0
Sochi Music Weekend	2019 2016	13 14	7.7% 0.0%	61.5% 100.0%	0.0%	30.8% 0.0%	0.0
Sónar	2013 2014	64 142	3.1% 9.2%	90.6% 83.1%		6.3% 7.7%	0.0
	2015	123	13.8%	83.7%		2.4% 4.8%	0.0
	2016 2017	124 126	11.3% 21.4%	83.9% 73.8%	0.0%	4.8% 4.8%	0.0
	2018	138	20.3%	73.2%	0.0%	6.5%	0.0
Sónar Sound Tokyo	2019 2012	133 47	24.8% 8.5%	66.2% 89.4%	0.0%	6.5% 7.5% 2.1%	1.5 0.0
Sonica	2016 2017	9 14	0.0% 42.9%	88.9% 42.9%	0.0%	11.1% 14.3%	0.0
	2018	25	20.0%	72.0%	0.0%	4.0%	4.0
Sonne Mond Sterne	2019 2015	29 91	31.0% 5.5%	65.5% 91.2%	3.4%	0.0% 3.3%	0.0
	2016	137	5.1%	90.5%		4.4%	0.0
	2017 2018	75 167	8.0% 10.2%	89.3% 82.0%	0.0% 0.0%	2.7% 5.4%	0.0 2.4
Sonorities	2019 2013	155 61	11.0% 16.4%	84.5% 82.0%	0.0%	3.2% 1.6%	1.3
Sound and Music	2012	30	10.0%	90.0%		0.0%	0.0
SPOT	2012 2015	121 190	16.5% 15.8%	67.8% 66.8%		15.7% 17.4%	0.0
pringfestival	2013	74	2.7%	90.5%	· ·	5.4%	1.4
	2016 2017	119 47	8.4% 8.5%	89.9% 87.2% 78.7%	0.0%	0.8% 4.3%	3.0 0.0
	2018 2019	94 103	10.6% 11.7%	78.7% 86.4%	0.0% 0.0%	4.3% 3.2% 1.0%	7.4 1.0
Störung	2014	21	9.5%	90.5% 68.2%		0.0%	0.0
Strange Sounds From Beyond	2017 2018	22 47	27.3% 31.9%	59.6%	0.0% 0.0%	4.5% 8.5%	0.0
Strichka Festival	2019 2016	25 30	24.0%	52.0% 83.3%	0.0%	24.0%	0.0
Suicina i estivai	2017	28	13.3% 17.9%	82.1%	0.0%		3.3 0.0
	2018 2019	37 42	13.5% 21.4%	86.5% 73.8%	0.0% 0.0%	0.0% 2.4%	0.0 2.4
STRP	2015	47	4.3%	87.2%			0.0
	2017 2019	64 16	35.9% 25.0%	59.4% 43.8%	0.0% 0.0%	4.7% 25.0% 4.4%	0.0 6.3
Supersonic Festival Sustain-Release	2012 2017	113	7.1%	88.5% 61.5%	0.0%	4.4% 0.0%	0.0
oustali i-i nelease	2018	26 28	38.5% 35.7%	46.4%	7.1%	10.7%	0.0
Symbiosis Gathering	2019 2016	35 16	40.0% 12.5%	45.7% 87.5%	0.0%	5.7% 0.0%	8.0
lynCussion	2017	12	33.3%	50.0% 69.8%	0.0%	16.7% 9.3%	0.0
Synthposium	2018 2019	86 39	18.6% 7.7%	79.5%	1.2% 2.6%	5.1%	1.2 5.1
aicoclub	2012 2015	25 35	0.0% 5.7%	84.0% 80.0%		16.0%	0.0
	2016	33	12.1%	84.8%	·	14.3% 3.0%	0.0
	2017 2018	23 23	8.7% 17.4%	73.9% 60.9%	4.3% 0.0%	13.0% 21.7%	0.0
Ferraforma	2017	21	23.8%	76.2%	0.0%	0.0%	0.0
	2018 2019	22 24	13.6% 33.3%	86.4% 62.5%	0.0% 0.0%	0.0% 4.2%	0.0
The Bunker x Dekmantel The Chosen Few Dis	2016	7	14.3%	85.7%		0.0%	0.0
LUE COOSED FEW LIIS	2016	27	11.1%	88.9%			0.0
The effectivity by	2017	31	12.9%	88.9% 87.1%	0.0%	0.0%	0.0

Festival	Year	Number of Acts	Female	Male	Non-binary	Mixed	UI*
Time Warp	2015	40	7.5%	92.5%		0.0%	0.09
	2016 2017	41	9.8%	90.2%	0.00/	0.0%	0.09
	2017	41 43	12.2% 14.0%	87.8% 86.0%	0.0% 0.0%	0.0%	0.09
	2019	43	18.6%	81.4%	0.0%		0.09
ime Warp Argentina	2015	16	0.0%	100.0%	0.070		0.09
into vvarp / ingoritina	2016	17	0.0%	100.0%	· · · · · · · · · · · · · · · · · · ·	0.0%	0.0
ime Warp USA	2015	17	5.9%	88.2%	:	5.9%	0.0
odaysArt odaysArt	2012	198	6.1%	88.9%		5.1%	0.09
	2015	38	15.8%	76.3%		7.9%	0.09
	2016	31	29.0%	58.1%		12.9%	0.0
	2017	43	25.6%	60.5%	0.0%	11.6%	2.39
	2018	92	26.1%	62.0%	0.0%	8.7%	3.39
ogether Festival	2019 2015	35 71	40.0% 14.1%	48.6% 84.5%	0.0%	8.6%	2.9° 0.0°
ogether restival	2016	26	23.1%	76.9%	•	1.4% 0.0%	0.0
	2017	32	21.9%	78.1%	0.0%	0.0%	0.0
	2018	54	16.7%	77.8%	0.0%	5.6%	0.0
	2019	35	20.0%	62.9%	8.6%	5.7%	2.99
Fransmission	2014	11	0.0%	100.0%			0.09
rendelenburg	2014	27	0.0%	85.2%		7.4%	7.49
Jltrahang Fest	2015	41	9.8%	82.9%		7.3%	0.0
	2016	37	24.3%	70.3%		5.4%	0.09
	2017	39	46.2%	46.2%	0.0%	5.1%	2.69
	2018	40	42.5%	45.0%	2.5%	10.0%	0.09
Jnsound Adelaide	2019 2012	36 9	30.6% 0.0%	58.3% 100.0%	0.0%	11.1% 0.0%	0.09
orisouria Adelaide	2012	12	8.3%	75.0%	· · · · · · · · · · · · · · · · · · ·	16.7%	0.0
	2016	12	16.7%	66.7%	•	16.7%	0.0
	2017	19	26.3%	68.4%	0.0%	5.3%	0.09
	2018	20	45.0%	55.0%	0.0%	0.0%	0.09
Jnsound Almaty	2017	10	10.0%	90.0%	0.0%	0.0%	0.09
Jnsound Baku	2018	12	16.7%	83.3%	0.0%		0.09
Jnsound Batumi	2016	10	40.0%	60.0%		0.0%	0.09
Jnsound Bishkek	2016	14	14.3%	78.6%		7.1%	0.09
Jnsound Dushanbe	2016	6	16.7%	83.3%			0.09
Jnsound Kazan Jnsound Krakow	2017	24	12.5%	79.2%	0.0%	8.3%	0.09
JIISOUIIU KI'AKOW	2012 2015	95 103	7.4% 13.6%	87.4% 78.6%		5.3% 6.8%	0.09
	2016	114	24.6%	67.5%		7.9%	0.09
	2017	89	29.2%	53.9%	0.0%	15.7%	1.19
	2018	120	30.0%	49.2%	0.0%	20.8%	0.09
	2019	115	25.2%	46.1%	5.2%	23.5%	0.09
Jnsound Lviv	2017	9	22.2%	66.7%	0.0%	11.1%	0.09
Jnsound New York	2016	20	25.0%	75.0%		0.0%	0.09
Jnsound Tbilisi	2012	15	6.7%	93.3%		0.0%	0.09
Jnsound x CTM Vladivostok	2016	9	22.2%	66.7%		11.1%	0.09
Jnsound x Up to Date Festival	2018	18	38.9%	55.6%	0.0%	5.6%	0.09
Jnsound Yerevan JP Festival	2018 2014	15 14	13.3% 0.0%	80.0%	0.0%	6.7% 0.0%	0.09
Jp To Date Festival	2017	49	4.1%	100.0% 93.9%	0.0%	2.0%	0.09
p 10 Dato i Ostivai	2018	50	14.0%	74.0%	4.0%	4.0%	4.0
	2019	54	9.3%	83.3%	0.0%	7.4%	0.0
Jrban Art Forms	2013	50	2.0%	94.0%	0.070	4.0%	0.09
/IA Festival	2015	49	42.9%	49.0%		8.2%	0.0
	2016	22	50.0%	40.9%		9.1%	0.0
olt Festival	2012	18	27.8%	66.7%		5.6%	0.09
	2013	19	42.1%	57.9%		0.0%	0.0
oltt Festival	2016	37	2.7%	94.6%		2.7%	0.09
Voy Treatment Africa Cassial	2017	28	7.1%	92.9%	0.0%		0.09
Vax Treatment Africa Special Veather Festival	2012	31	0.0%	96.8%		3.2% 0.0%	0.0
Vhat The Festival	2014 2017	36 112	5.6% 8.9%	94.4%	0.0%	4.5%	0.0
Wysing Polyphonic	2017	25	80.0%	86.6% 0.0%	0.070	20.0%	0.0
.,g . 0.,p.10.10	2014	21	42.9%	4.8%	•	52.4%	0.0
	2016	25	20.0%	40.0%		52.4% 36.0%	0.0
	2017	27	51.9%	37.0%	3.7%	7.4%	0.0
	2018	22	77.3%	9.1%	9.1%	4.5%	0.0
	2019	18	50.0%	38.9%	0.0%	5.6%	5.6
(ibalba Festival	2016	17	23.5%	70.6%		5.9%	0.0
ibaiba i ootivai			40.50/	07.50/	0.00/		0.0
industry of the state of the st	2017	8	12.5%	87.5%	0.0%	0.0%	
Nocioe i octival	2017 2018 2019	12 11	8.3% 0.0%	87.5% 91.7% 100.0%	0.0% 0.0% 0.0%	0.0% 0.0% 0.0%	0.09

Appendix 2: Gender proportions by country and year [2012 to 2019]

Country	Year	Number			Mean %		
oound y	real	of Acts	Female	Male	Non-binary	Mixed	UI*
Argentina	2015	16	0.0%	100.0%		0.0%	0.09
	2016 2017	17 38	0.0%	100.0% 76.3%	0.0%	0.0% 10.5%	0.09
	2018	53	24.5%	69.8%	0.0%	5.7%	0.09
rmenia	2019 2018	38 15	50.0% 13.3%	34.2% 80.0%	0.0% 0.0%	13.2% 6.7%	2.69 0.09
Australia	2012	9	0.0%	100.0%		0.0%	0.09
	2015 2016	12 12	8.3% 16.7%	75.0% 66.7%		16.7% 16.7%	0.09
	2017	19	26.3%	68.4%	0.0%	5.3%	0.09
	2018	20	45.0%	55.0%	0.0%		0.09
Austria	2012 2013	176 124	26.7% 2.4%	64.8% 91.9%		8.5% 4.8%	0.09
	2015	136	16.9%	75.0%	:	8.1%	0.09
	2016 2017	331 282	13.3% 24.5%	79.2% 66.3%	1.4%	6.9% 7.8%	0.69
	2018	301	24.3%	60.8%	1.7%	11.0%	2.39
	2019	385	30.1%	57.9%	0.8%	9.6%	1.69
zerbaijan Belgium	2018 2012	12 269	16.7% 1.9%	83.3% 91.4%	0.0%	0.0% 6.7%	0.09
	2012 2014	36	5.6%	91.7%	:	2.8%	0.09
	2015 2016	64 144	17.2% 11.1%	71.9% 80.6%		10.9% 8.3%	0.09
	2017	296	19.3%	74.0%	0.0%	5.1%	1.79
	2018	289	17.3%	75.1%	0.0%	5.5%	2.19
Brazil	2019 2015	266 116	24.4% 15.5%	68.4% 81.9%	0.0%	6.0% 2.6%	1.19
	2016	39	17.9%	76.9%	· · · · · · · · · · · · · · · · · · ·	5.1%	0.09
	2017 2018	73 71	23.3% 22.5%	74.0% 71.8%	0.0% 2.8%	2.7% 2.8%	0.09
	2019	26	42.3%	46.2%	0.0%	11.5%	0.0
Canada	2012 2014	56	7.1%	82.1%		10.7%	0.09
	2014 2015	303 195	10.9% 14.4%	83.2% 80.0%	· · · · · · · · · · · · · · · · · · ·	5.0% 1.5%	1.09 4.19
	2016	245	27.8%	66.9%		5.3%	0.09
	2017	397 426	21.9%	69.8%	0.3% 0.9%	5.8% 4.5%	2.39 3.59
	2018 2019	393	21.6% 27.7%	69.5% 63.1%	0.8%	6.9%	1.59
Colombia	2017	35	2.9%	94.3%	0.0%		2.99
	2018 2019	31 39	19.4% 17.9%	74.2% 82.1%	0.0%	0.0% 0.0%	6.59 0.09
roatia	2013	126	1.6%	98.4%			0.09
	2016	132	6.1%	87.9%	0.0%	3.0%	3.09
	2017 2018	356 443	9.8% 10.6%	88.8% 86.0%	0.0%	1.1% 1.6%	0.39
	2019	246	19.9%	74.4%	0.0%	2.8%	2.89
Cuba Czech Republic	2016 2012	32 22	9.4% 13.6%	81.3% 68.2%		9.4% 18.2%	0.09
22con riopublic	2014	132	5.3%	87.9%		6.1%	0.89
	2015	36	27.8%	72.2%			0.09
	2016 2017	38 30	26.3% 13.3%	68.4% 63.3%	0.0%	5.3% 20.0%	0.09
	2018	34	5.9%	67.6%	0.0%	23.5%	2.99
)enmark	2019 2012	34 121	11.8% 16.5%	70.6% 67.8%	2.9%	11.8% 15.7%	2.99 0.09
Cirran	2015	410	16.1%	71.0%	· · · · · · · · · · · · · · · · · · ·	12.4%	0.59
	2016	33	12.1%	57.6%	0.00/	30.3%	0.09
	2017 2018	17 12	29.4% 33.3%	52.9% 50.0%	0.0% 8.3%	17.6% 8.3%	0.09
	2019 2012	16	37.5% 5.3%	50.0%	0.0%	12.5%	0.09
inland rance	2012 2013	133 193	5.3% 17.6%	76.7% 75.6%		18.0% 6.7%	0.09
rance	2014	122	5.7%	86.9%		7.4%	0.09
	2014 2015	276	8.7%	85.5%		7.4% 5.8%	0.09
	2016 2017	350 430	11.1% 16.7%	83.1% 76.5%	0.0%	5.7% 3.7%	0.09 3.09
	2017 2018	331	14.8%	76.7%	0.3%	5.7% 6.8%	2.49
Georgia	2019	457	18.6%	69.8%	0.7%	6.8%	4.29 0.09
neoi gia	2012 2016	15 42	6.7% 11.9%	93.3% 88.1%	· · · · · · · · · · · · · · · · · · ·	0.0% 0.0%	0.09
	2017	46	0.0%	100.0%	0.0%		0.09
	2018 2019	44 86	9.1% 8.1%	86.4% 84.9%	0.0% 0.0%	0.0% 0.0%	4.5° 7.0°
ermany	2012	510	10.8%	72.9%		16.3%	0.09
	2013 2014	227 575	10.1%	85.5% 78.8%		3.1% 8.5%	1.39
	2014 2015	575 1121	12.7% 12.6%	78.8% 75.6%		8.5% 10.2%	0.0° 1.6°
	2016 2017	1497	16.6%	71.5% 61.7%		10.7%	1.29
	2017 2018	622 1112	29.3% 22.4%	61.7% 59.7%	1.9% 1.9%	5.6% 12.9%	1.4° 3.1°
	2019	1056	28.3%	63.4%	1.5%	5.7%	1.19
reece	2014	14	0.0%	100.0%			0.0
ungary	2015 2016	41 37	9.8% 24.3%	82.9% 70.3%		7.3% 5.4%	0.0
	2017 2018	39	46.2% 42.5%	46.2% 45.0%	0.0%	5.1% 10.0%	2.69
	2018 2019	40 36	42.5%	45.0%	2.5% 0.0%	10.0%	0.09
eland	2017	214	30.6% 9.3%	58.3% 80.8%	0.0%	11.1% 1.4%	0.09 8.49
	2017 2018	248	10.5%	83.1%	0.4%	1.4% 1.2%	4.89
aly	2019 2017	213 61	14.6% 14.8%	77.0% 77.0%	0.0% 0.0%	1.9%	6.69 4.99
,	2017 2018	76	10.5%	71.1%	0.0%	3.3% 3.9%	14.59
anan	2019	80	25.0%	51.3%	1.3%	11.3%	11.39
apan	2012 2015	92 51	5.4% 3.9%	88.0% 86.3%		6.5% 9.8%	0.09
	2016	105	8.6%	89.5%	·	1.9%	0.09
	2017	139	10.1%	79.1%	1.4%	7.2% 11.1%	2.29 4.19
	2018 2019	171 106	19.9% 15.1%	64.9% 77.4%	0.0%	11.1% 2.8%	4.19

Country	Year	Number			Mean %		_
		of Acts	Female	Male	Non-binary	Mixed	U
íazakhstan íyrgyzstan	2017 2016	10 14	10.0% 14.3%	90.0% 78.6%	0.0%	0.0% 7.1%	0.0
atvia	2015	27	25.9%	70.4%	:	7.1% 3.7%	0.0
	2016 2017	22 17	9.1% 29.4%	81.8% 58.8%	0.0%	9.1% 11.8%	0.0
	2018	23	30.4%	52.2%	0.0%	17.4%	0.0
lovino	2019	21	14.3%	76.2%	0.0%	9.5%	0.0
lexico	2015 2016	222 625	6.8% 9.6%	91.4% 87.5%	· · · · · · · · · · · · · · · · · · ·	1.8% 2.4%	0.0 0.5
	2017	666	9.3%	87.7%	0.2%	1.5%	1.4
	2018 2019	204 145	16.2% 15.2%	76.5% 75.2%	0.0% 1.4%	6.9% 6.2%	0.5 2.1
lorocco	2017	44	15.9%	81.8%	0.0%	2.3%	0.0
	2018 2019	56 51	25.0% 31.4%	71.4% 66.7%	0.0%	3.6% 2.0%	0.0
etherlands	2012	198	6.1%	88.9%	0.070	5.1%	0.0
	2014 2015	80 298	2.5% 8.1%	96.3% 88.3%		1.3% 3.7%	0.0 0.0
	2016	284	12.7%	81.7%		5.6%	0.0
	2017	470 488	19.4%	75.1%	0.0%	5.1%	0.4
	2018 2019	488	22.1% 27.0%	68.2% 63.7%	0.8% 0.6%	7.4% 7.6%	1.4 1.0
orway	2012	29	3.4%	86.2%		10.3%	0.0
	2013 2014	134 22	21.6% 18.2%	68.7% 59.1%	· · · · · · · · · · · · · · · · · · ·	9.7% 22.7%	0.C 0.C
	2015	34	26.5%	67.6%		5.9% 7.7%	0.0
	2016 2017	26 26	30.8% 26.9%	61.5% 57.7%	0.0%	7.7% 15.4%	0.0
	2018	30	50.0%	43.3%	6.7%	0.0%	0.0
oland	2019 2012	41 95	41.5% 7.4%	53.7% 87.4%	2.4%	2.4% 5.3%	0.C 0.C
OIGI IG	2015	103	13.6%	78.6%		6.8%	1.0
	2016	114	24.6%	67.5%		7.9%	0.0
	2017 2018	363 463	16.8% 19.7%	74.7% 68.5%	0.0% 0.4%	8.3% 11.0%	0.3
	2019	193	20.7%	59.6%	3.1%	16.6%	0.0
ortugal	2012 2017	219 216	3.7% 9.7%	91.3% 89.4%	0.0%	1.8% 0.5%	3.2 0.5
	2018	200	10.0%	85.0%	0.5%	3.0%	1.5
omania	2019 2015	189 17	12.2% 17.6%	82.5% 76.5%	0.0%	2.6% 5.9%	2.6 0.0
ornania	2016	16	31.3%	68.8%		0.0%	0.0
	2017	15	26.7%	73.3%	0.0%		0.0
	2018 2019	14 14	42.9% 57.1%	57.1% 35.7%	0.0%	0.0% 7.1%	0.0
ussia	2016	114	7.9%	88.6%		3.5%	0.0
	2017 2018	192 259	8.9% 11.6%	84.4% 81.5%	0.0% 0.4%	5.7% 5.4%	1.0 1.2
	2019	197	9.6%	81.7%	0.5%	4.6%	3.6
ingapore Iovakia	2014 2014	30 34	16.7% 8.8%	83.3% 88.2%		0.0% 2.9%	0.0
lovenia	2016	9	0.0%	88.9%		11.1%	0.0
	2017 2018	14	42.9%	42.9%	0.0%	14.3% 2.2%	0.0
	2019	46 49	34.8% 40.8%	58.7% 55.1%	2.2% 4.1%	0.0%	2.2 0.0
pain	2013	88	3.4%	90.9%		5.7%	0.0
	2014 2015	610 419	8.9% 12.4%	82.6% 73.5%		7.7% 11.9%	0.8 2.1
	2016	454	12.3%	81.5%		6.2%	0.0
	2017 2018	543 530	16.9% 22.1%	70.2% 66.0%	0.2% 0.6%	12.3% 10.4%	0.4 0.9
	2019	694	35.6%	51.2% 80.4%	0.6%	12.2%	0.4
weden	2012	92 19	18.5% 42.1%	80.4%		1.1%	0.0
	2013 2014	83	30.1%	57.9% 62.7%		0.0% 6.0%	1.2
	2015	98	37.8%	62.7% 58.2%		6.0% 4.1%	0.0
	2016 2017	102 101	38.2% 50.5%	50.0% 39.6%	3.0%	10.8% 6.9%	1.C 0.C
	2018	119	42.0%	45.4%	1.7%	10.1%	0.8
witzerland	2019 2013	117 97	35.9% 6.2%	53.0% 87.6%	0.0%	9.4%	1.7 0.0
····Lonana	2014	99	12.1%	82.8%	· · ·	6.2% 5.1%	0.0
	2016 2017	95 73	21.1% 9.6%	74.7% 84.9%	1.4%	4.2% 4.1%	0.0
	2018	100	11.0%	86.0%	0.0%	3.0%	0.0
allidatas	2019	97	19.6%	69.1%	0.0%	6.2%	5.2
ajikistan ganda	2016 2017	6 83	16.7% 12.0%	69.1% 83.3% 72.3%	0.0%	0.0% 2.4%	0.0 13.3
-	2018 2019	107	26.2%	69.2% 62.4%	0.9%	2.8% 5.4% 3.3%	0.9
<	2019 2012	149 152	25.5% 9.9%	62.4% 86.8%	1.3%	5.4% 3.3%	5.4 0.0
	2013	98	12.2%	85.7%		2.0%	0.0
	2014 2015	113 64	28.3% 25.0%	58.4% 51.6%		2.0% 5.3% 18.8%	8.0 4.7
	2016	403	9.4%	74.2% 71.8%		13.4%	2.7
	2017	309	19.4%	71.8%	1.6%	6.5% 11.4%	0.6
	2018 2019	543 634	19.5% 26.3%	67.6% 61.7%	0.4% 0.0%	11.4% 8.8%	1.1 3.2
kraine	2016 2017	30	13.3%	83.3% 78.4%		0.0% 2.7%	3.3
	2017 2018	37 37	18.9% 13.5%	78.4% 86.5%	0.0% 0.0%	2.7% 0.0%	0.0
	2019	42	21.4%	73.8%	0.0%	2.4%	2.4
SA	2012	138	5.1%	73.8% 90.6%		2.4% 4.3%	0.0
	2013 2015	99 472	11.1% 15.0%	86.9% 81.6%		2.0% 3.0%	0.0 0.4
	2015 2016	1002	15.1%	81.6% 79.5%		3.0% 4.7%	0.7
	2017 2018 2019	1022 978	15.9% 19.3% 17.9%	78.5% 73.0%	0.0% 0.6%	5.5% 4.2% 4.8%	0.2 2.9 4.7
		978 832	19.5%	73.0%	U.U70	4.670	2.5

Appendix 3: Gender proportions by country, festival and year [2012 to 2019]

Country	Festival	Year	Number of Acts	Female	Male	Non-binary	Mixed	UI*
Argentina	Mutek AR	2017	38	13.2%	76.3%	0.0%	10.5%	0.09
		2018 2019	53 38	24.5% 50.0%	69.8% 34.2%	0.0% 0.0%	5.7% 13.2%	0.09 2.69
	Time Warp Argentina	2015	16	0.0%	100.0%	0.070		0.09
rmenia	Unsound Yerevan	2016 2018	17 15	0.0% 13.3%	100.0%	0.0%	0.0% 6.7%	0.09
ustralia	Unsound Adelaide	2012	9	0.0%	80.0% 100.0%	0.0%		0.09
		2015	12	8.3%	75.0%		16.7%	0.09
		2016 2017	12 19	16.7% 26.3%	66.7% 68.4%	0.0%	16.7% 5.3%	0.09
	A 51	2018	20	45.0%	55.0%	0.0%	0.0%	0.09
Austria	Ars Electronica donaufestival	2012 2015	130 39	24.6% 12.8%	73.1% 69.2%		2.3% 17.9%	0.09
	do iladiostiva	2016	49	8.2%	71.4%	:	18.4%	2.09
		2017 2018	47 45	17.0% 31.1%	74.5% 48.9%	0.0% 2.2%	8.5% 17.8%	0.09
		2019	59	22.0%	44.1%	3.4%	22.0%	8.59
	e_may Festival	2012	18	50.0%	5.6%		44.4%	0.09
	Electric Spring	2016 2017	33 13	30.3% 53.8%	54.5% 46.2%	0.0%	15.2% 0.0%	0.09
		2018	17	58.8%	29.4%	0.0%	11.8%	0.09
	Elevate	2019 2016	17 44	52.9% 13.6%	35.3% 84.1%	0.0%	11.8% 2.3%	0.09
	Liovato	2017	52	17.3%	73.1%	0.0%	9.6%	0.09
		2018 2019	58 55	22.4% 32.7%	70.7% 52.7%	1.7% 0.0%	5.2% 14.5%	0.09
	Heart of Noise	2015	28	7.1%	89.3%	0.0%	3.6%	0.07
		2016	26	7.7%	84.6%		7.7% 0.0%	0.09
		2017 2018	25 29	24.0% 17.2%	76.0% 79.3%	0.0% 0.0%	3.4%	0.09
		2019	29	31.0%	55.2%	0.0%	13.8%	0.09
	Hyperreality	2017 2018	80 43	40.0% 44.2%	46.3% 32.6%	5.0% 7.0%	8.8% 16.3%	0.09
		2019	60	63.3%	30.0%	1.7%	5.0%	0.09
	music unlimited	2012	28	21.4%	64.3%		14.3%	0.09
	musikprotokoll	2015 2016	69 51	23.2% 23.5%	72.5% 68.6%	· · · · · · · · · · · · · · · · · · ·	4.3% 7.8%	0.09
		2017	18	16.7%	61.1%	0.0%	7.8% 22.2%	0.09
		2018 2019	15 62	13.3% 27.4%	26.7% 62.9%	0.0% 0.0%	60.0% 9.7%	0.09
	Open Music	2016	9	0.0%	88.9%		11.1%	0.09
	springfestival	2013	74	2.7%	90.5%		5.4%	1.49
		2016 2017	119 47	8.4% 8.5%	89.9% 87.2%	0.0%	0.8% 4.3%	0.89
		2018	94	10.6%	78.7%	0.0%	3.2%	7.49
	Urban Art Forms	2019 2013	103 50	11.7% 2.0%	86.4% 94.0%	0.0%	1.0% 4.0%	1.09 0.09
zerbaijan	Unsound Baku	2018	12	16.7%	83.3%	0.0%		0.09
Belgium	Bozar Electronic Arts Festival	2015 2016	24 26	4.2% 15.4%	83.3% 80.8%		12.5% 3.8%	0.09 0.09
		2017	8	12.5%	62.5%	0.0%	25.0%	0.09
	City Sonic Dour Festival	2017 2012	81 232	28.4% 2.2%	67.9% 90.5%	0.0%	3.7% 7.3%	0.09
	Horst	2012	28	10.7%	85.7%	0.0%	3.6%	0.07
		2018	47	19.1%	80.9%	0.0%	0.0%	0.09
	I Love Techno	2019 2012	60 37	35.0% 0.0%	65.0% 97.3%	0.0%	0.0% 2.7%	0.09
		2014	36	5.6%	91.7%	:	2.8%	0.09
	Kraak Festival	2015 2016	13 22	15.4% 4.5%	61.5% 81.8%		23.1% 13.6%	0.09 0.09
		2017	23 22	17.4%	65.2%	0.0%	13.0%	4.39
		2018	22	27.3%	65.2% 54.5%	0.0%	9.1%	9.19
	Listen Festival	2019 2017	20 51	15.0% 7.8%	55.0% 90.2%	0.0%	20.0%	10.09 0.09
		2018	50	12.0%	84.0%	0.0%	2.0% 4.0%	0.09
	Meakusma	2019 2016	66 66	21.2% 9.1%	75.8% 84.8%	0.0%	1.5% 6.1%	1.59 0.09
		2017	86	18.6%	84.8% 70.9%	0.0%	6.1% 5.8%	4.79
		2018 2019	92 101	16.3% 15.8%	71.7%	0.0%	9.8% 10.9%	2.29 0.09
	Nuits Sonores & European Lab Brussels	2018	59	13.6%	73.3% 79.7%	0.0%	3.4%	3.49
	Oortreders Q-O2 festival the other the self	2016	9	0.0%	100.0%			0.09
	Q-O2 lestival the other the self	2015 2016	8 4	50.0% 50.0%	50.0% 25.0%	· · · · · · · · · · · · · · · · · · ·	0.0% 25.0%	0.09
	Schiev	2015	19	21.1%	73.7%		5.3%	0.09
		2016 2017	17 19	17.6% 31.6%	64.7% 68.4%	0.0%	17.6% 0.0%	0.09
		2018	19	31.6%	63.2%	0.0%	5.3%	0.09
Brazil	Dekmantel Festival São Paulo	2019 2017	19 54	57.9% 20.4%	42.1% 79.6%	0.0% 0.0%	0.0% 0.0%	0.09
		2018	50	22.0%	78.0%	0.0%		0.09
	III Bienal Música Hoje Novas Freguencias	2015 2015	73 43	8.2% 27.9%	91.8% 65.1%		0.0% 7.0%	0.09
	INUVAS I TEQUELICIAS	2015	43 39	27.9% 17.9%	76.9%	· · · · · · · · · · · · · · · · · · ·	7.0% 5.1%	0.09
		2017	19	31.6%	57.9%	0.0%	10.5%	0.09
		2018 2019	21 26	23.8% 42.3%	57.1% 46.2%	9.5% 0.0%	9.5% 11.5%	0.09
Canada	Bass Coast	2016	17	17.6%	82.4%			0.09
		2017	120 142	12.5% 19.0%	79.2%	0.0% 0.0%	3.3% 2.1%	5.09 9.29
		2018 2019	140	25.7%	69.7% 72.9%	0.0%	1.4%	0.09
	Decibel Festival	2014	145	12.4%	82.1%		1.4% 5.5%	0.09
	Eclipse Festival Igloofest	2018 2015	111 118	5.4% 16.9%	91.0% 79.7%	0.0%	3.6% 1.7%	0.09 1.79
		2016	109	35.8%	60.6%	<u> </u>	3.7% 5.7%	0.09
		2017 2018	140 53	29.3% 22.6%	63.6% 75.5%	0.0% 1.9%	5.7% 0.0%	1.49 0.09
			D:4	17 h 2/h	12 2%	1 44%	1.1.1.19%	

Country	Festival	Year	Number of Acts	Female	Male	Non-binary	Mixed	Ul³
Canada	Mutek Montreal	2012 2014	56 104	7.1% 7.7%	82.1% 86.5%		10.7% 5.8%	0.09
		2015	77	10.4%	80.5%	:	1.3%	7.89
		2016 2017	81 106	18.5% 18.9%	72.8% 71.7%	0.9%	8.6% 7.5%	0.09
		2018	120	39.2%	46.7%	2.5%	10.0%	1.79
	New Forms Festival	2019 2014	109 54	29.4% 13.0%	56.9% 79.6%	0.0%	13.8% 1.9%	0.09 5.69
	New Forms Festival	2016	38	28.9%	65.8%		5.3% 9.7%	0.09
		2017	31	35.5%	54.8%	0.0%	9.7%	0.09
olombia	Freedom Festival	2019 2017	59 35	39.0% 2.9%	35.6% 94.3%	3.4% 0.0%	15.3% 0.0%	6.89 2.99
		2018	31	19.4%	74.2%	0.0%		6.59
roatia	Dekmantel Selectors	2019 2016	39 71	17.9% 7.0%	82.1% 93.0%	0.0%	0.0% 0.0%	0.09
		2017	76	7.9%	92.1%	0.0%	0.0%	0.09
		2018 2019	72 74	25.0% 29.7%	72.2% 63.5%	0.0%	2.8% 5.4%	0.09 1.49
	LostTheory	2013	126	1.6%	98.4%	•		0.09
	Outlook	2016 2017	61 280	4.9% 10.4%	82.0% 87.9%	0.0%	6.6% 1.4%	6.69 0.49
		2017	371	7.8%	88.7%	0.5%	1.3%	1.69
uba	Manana Cuba	2019	172	15.7%	79.1%	0.0%	1.7%	3.59
zech Republic		2016 2014	32 9	9.4%	81.3% 66.7%	· · · · · · · · · · · · · · · · · · ·	9.4% 33.3% 18.2%	0.09
	Lunchmeat	2012	22	13.6%	66.7% 68.2%		18.2%	0.09
		2014 2015	38 36	7.9% 27.8%	78.9% 72.2%	<u>. </u>	10.5% 0.0%	2.69 0.09
		2016	38	26.3%	68.4%		5.3%	0.09
		2017 2018	30 34	13.3%	63.3%	0.0% 0.0%	20.0%	3.39
		2019	34	5.9% 11.8%	67.6% 70.6%	2.9%	23.5% 11.8%	2.99 2.99
	Máchác MACNETIC Factivel	2014	64	6.3%	92.2%		1.6%	0.09
	MAGNETIC Festival Transmission	2014 2014	10 11	0.0%	100.0% 100.0%			0.09
enmark	Click	2015	34	17.6%	70.6%	· · · · · ·	5.9%	5.99
		2016	33	12.1%	57.6%	0.0%	30.3%	0.09
		2017 2018	17 12	29.4% 33.3%	52.9% 50.0%	8.3%	17.6% 8.3%	0.09
		2019	16	37.5%	50.0%	0.0%	8.3% 12.5%	0.09
	Poprevo Roskilde	2015 2015	17 169	5.9% 17.2%	94.1% 73.4%		0.0% 9.5%	0.09
	SPOT	2012	121	16.5%	67.8%	:	15.7%	0.09
nland	Flow Festival	2015	190	15.8%	66.8%		17.4%	0.09
ance	Astropolis	2012 2019	133 55	5.3% 14.5%	76.7% 70.9%	1.8%	18.0% 7.3%	0.09 5.59
a. 100	I Love Techno Europe	2014	24	0.0%	100.0%		7.3% 0.0%	0.09
		2016 2017	21	0.0% 9.1%	100.0%	0.0%	0.0%	0.09
		2017	22 22	9.1%	90.9% 90.9%	0.0%	0.0%	0.09
	Las Farance also Malast	2019	25	16.0%	80.0%	0.0%	0.0%	4.09
	Les Femmes s'en Mêlent Les Siestes Electroniques Nogent	2013 2019	26 9	84.6% 0.0%	0.0% 66.7%	0.0%	15.4% 22.2%	0.09 11.19
	Les Siestes Electroniques Paris	2015	10	10.0%	90.0%		0.0%	0.09
		2016 2017	8 7	0.0% 14.3%	75.0% 85.7%	0.0%	25.0% 0.0%	0.09
	Les Siestes Electroniques Toulouse	2014	12	16.7%	66.7%	0.076	16.7%	0.09
		2015	12	25.0%	66.7%		8.3% 7.7%	0.09
		2016 2017	13 13	7.7% 23.1%	84.6% 69.2%	0.0%	7.7%	0.09 7.79
		2018	16	18.8%	68.8%	0.0%	12.5%	0.09
	Maintenant	2019 2015	20 29	25.0% 31.0%	70.0% 69.0%	0.0%	5.0% 0.0%	0.09
	Walltoran	2016	37	29.7% 32.8%	64.9% 47.5%	· · · · · ·	5.4% 6.6%	0.09
		2017	61	32.8%	47.5%	0.0%	6.6%	13.19
		2018 2019	52 46	26.9% 34.8%	73.1% 56.5%	0.0%	0.0% 6.5%	0.09 2.29
	Modern Festival	2016	21	4.8%	56.5% 95.2%			0.0
	Nördik Impakt	2014	50 44	6.0% 2.3%	80.0%		14.0%	0.09
		2015 2016	51	7.8%	93.2% 84.3%	· · · · · · · · · · · · · · · · · · ·	4.5% 7.8%	0.0
		2017	53	20.8%	73.6%	0.0%	1.9%	3.8
		2018 2019	52 26	13.5% 11.5%	73.1% 84.6%	0.0% 0.0%	9.6% 3.8%	3.89
	Nuits Sonores	2013	167	7.2%	87.4%		5.4%	0.0
		2015 2016	181 157	5.5% 10.2%	87.3% 84.1%		5.4% 7.2% 5.7%	0.0
		2017	161	11.8%	83.9%	0.0%	4.3%	0.0
		2018	95 133	9.5%	81.1% 72.9%	0.0%	5.3% 5.3%	4.2
	Présence Électronique	2019 2017	21	18.8% 23.8%	76.2%	0.0% 0.0%	0.0%	3.0° 0.0°
		2018	15	13.3%	80.0%	0.0%	6.7%	0.0
	Reperkusound	2019 2017	15 49	26.7% 6.1%	73.3% 89.8%	0.0%	0.0% 4.1%	0.0'
		2018	42 72	7.1%	90.5% 79.2%	0.0%	2.4% 8.3%	0.0° 4.2°
	Scopitone	2019		5.6%	79.2%	2.8%	8.3%	4.2° 0.0°
	осорионе	2016 2017	42 43	14.3% 18.6%	81.0% 72.1%	0.0%	4.8% 4.7%	4.79
		2018	37	24.3%	54.1%	2.7%	13.5%	5.49
	Weather Festival	2019 2014	56 36	28.6% 5.6%	48.2% 94.4%	0.0%	12.5% 0.0%	10.7
eorgia	4GB	2016	32	3.1%	96.9%	:		0.0
		2017	46	0.0%	100.0%	0.0%		0.0
		2018 2019	44 86	9.1% 8.1%	86.4% 84.9%	0.0% 0.0%	0.0% 0.0%	4.5° 7.0°
	Unsound Batumi	2016	10	40.0%	60.0%			0.0
ermany	Unsound Tbilisi 3hd Festival	2012 2015	15 19	6.7% 47.4%	93.3% 47.4%		0.0%	0.0
or reality	Ond i Galivai	2016	23	47.8%	47.4%		5.3% 8.7% 2.6%	0.0
		2017	39	64.1%	43.5% 12.8%	20.5%	2.6%	0.09
		2018	37	37.8%	37.8%	18.9%	5.4% 13.9%	0.09

Country	Festival	Year	Number of Acts	Female	Male	Non-binary	Mixed	Ul'
Germany	Berlin Atonal	2014 2015	67 70	3.0% 4.3%	92.5% 90.0%		4.5%	0.09
		2016	89	16.9%	75.3%		5.7% 7.9%	0.09
		2017 2018	98 114	20.4% 32.5%	66.3% 51.8%	0.0% 2.6%	9.2% 13.2%	4.19 0.09
		2019	93	26.9%	51.8% 55.9%	2.2%	14.0%	1.19
	Berlin Festival Berlin Music Week	2012 2014	87 229	13.8% 16.2%	75.9% 72.1%		10.3% 11.8%	0.09 0.09
	c/o pop	2012	82	17.1%	65.9%	:	17.1%	0.09
	CTM	2013 2014	181 101	9.9% 14.9%	84.5% 76.2%		3.9% 8.9%	1.79 0.09
		2015	146	22.6%	73.3%	· .	4.1%	0.09
		2016 2017	187 125	32.1% 42.4%	58.3% 48.8%	3.2%	9.6% 5.6%	0.09
		2018	144	38.2%	45.1%	4.2%	12.5%	0.09
	Cynetart	2019 2016	205 13	40.5% 30.8%	48.3% 53.8%	2.4%	8.8% 15.4%	0.09
	•	2017	22	36.4%	36.4%	0.0%	13.6%	13.69
	frameworks festival Fusion	2013 2012	9 251	11.1% 9.6%	88.9% 69.3%		0.0% 21.1%	0.09 0.09
	1 051011	2012	552	10.9%	71.0%		14.9%	3.39
		2016	726	10.9%	72.7%	. 0.00/	14.0%	2.39
		2018 2019	386 315	9.1% 20.6%	62.2% 75.6%	0.3% 0.0%	22.5% 2.2%	6.09 1.69
	GuteZeit Festival	2016	10	0.0%	100.0%		0.0%	0.09
		2017 2018	14 9	0.0% 22.2%	100.0% 77.8%	0.0% 0.0%	0.0% 0.0%	0.09
	Harris and Course	2019	17	5.9%	94.1%	0.0%	0.0%	0.09
	Heroines of Sound	2016 2017	19 20	94.7% 95.0%	0.0% 0.0%	0.0%	5.3% 5.0%	0.09
		2018	21	85.7%	0.0%	9.5%	4.8%	0.09
	Hvte Berlin - NYE Week	2019 2014	22 28	95.5% 7.1%	0.0% 92.9%	0.0%	4.5% 0.0%	0.09
	ICAS Festival	2015	35	17.1%	74.3%	:	8.6%	0.09
	Krake Festival	2013 2014	37 42	10.8% 14.3%	89.2% 83.3%		0.0% 2.4%	0.09
		2015	48	18.8%	70.8%	· · · · · · · · · · · · · · · · · · ·	10.4%	0.09
		2016 2017	49 56	16.3% 26.8%	81.6% 62.5%	0.0%	2.0%	0.09 1.89
		2017	59	30.5%	54.2%	0.0%	8.9% 6.8%	8.59
	Melt!	2019	50	42.0%	44.0%	0.0%	10.0%	4.09
	IVIÐIL:	2012 2014	59 72	8.5% 9.7%	81.4% 80.6%	· · · · · · · · · · · · · · · · · · ·	10.2% 9.7%	0.09
		2015	120	10.8%	80.8%		8.3%	0.09
		2016 2017	121 110	14.9% 23.6%	80.2% 71.8%	0.0%	5.0% 3.6%	0.09 0.99
		2018	100	35.0%	55.0%	2.0%	7.0% 5.0%	1.09
	Nation of Gondwana	2019 2014	120 36	35.0% 11.1%	56.7% 83.3%	1.7%	5.0% 5.6%	1.79 0.09
	Pop-Kultur	2016	71	33.8%	45.1%	:	19.7%	1.49
	S3kt0r UFO - 30 Jahre Techno SCOPE	2018 2016	24 11	45.8% 9.1%	54.2%	0.0%	0.0% 9.1%	0.09
	3001 E	2017	10	10.0%	81.8% 80.0%	0.0%	10.0%	0.09
	Sonne Mond Sterne	2018	8 91	12.5%	62.5%	0.0%	12.5%	12.59 0.09
	Soffile World Sterrie	2015 2016	137	<u>5.5%</u> 5.1%	91.2% 90.5%		3.3% 4.4%	0.09
		2017	75	8.0%	89.3%	0.0%	2.7%	0.09
		2018 2019	167 155	10.2% 11.0%	82.0% 84.5%	0.0% 0.0%	5.4% 3.2%	2.49 1.39
	SynCussion Time Warp	2017	12	33.3%	50.0%	0.0%	16.7%	0.09
	rime warp	2015 2016	40 41	7.5% 9.8%	92.5% 90.2%		0.0% 0.0%	0.09 0.09
		2017	41	12.2%	87.8%	0.0%	0.0%	0.09
		2018 2019	43 43	14.0% 18.6%	86.0% 81.4%	0.0% 0.0%	0.0%	0.09
	Wax Treatment Africa Special	2012	31	0.0%	96.8%		0.0% 3.2%	0.09
Greece Hungary	UP Festival Ultrahang Fest	2014 2015	14 41	0.0% 9.8%	100.0% 82.9%		0.0% 7.3%	0.09
rangary	Olivariang Foot	2016	37	24.3%	70.3%	:	7.3% 5.4%	0.09
		2017 2018	39 40	46.2% 42.5%	46.2% 45.0%	0.0% 2.5%	5.1% 10.0%	2.69 0.09
		2019	36	30.6%	45.0% 58.3%	0.0%	11.1%	0.09
eland	Audio Garden	2017 2018	46 52	6.5% 3.8%	80.4% 80.8%	0.0% 0.0%	0.0%	13.09 15.49
		2019	45	13.3%	66.7%	0.0%	0.0% 2.2%	17.89
	Boxed Off	2017 2018	37 39	10.8% 15.4%	75.7% 84.6% 66.7%	0.0%	2.2% 2.7% 0.0%	10.89
		2019	21	33.3%	66.7%	0.0% 0.0%	0.0%	0.09
	Hotbox	2018	55	7.3%	90.9%	0.0%	1.8%	0.09
	Life	2019 2017	50 131	4.0% 9.9%	94.0% 82.4%	0.0%	2.0% 1.5%	0.09 6.19
		2018	102	13.7%	79.4%	1.0%	2.0%	3.99
Italy	NeXTones Festival	2019 2017	97 6	16.5% 16.7%	75.3% 83.3%	0.0% 0.0%	2.1% 0.0%	6.29 0.09
-)		2018	7	14.3%	85.7% 50.0%	0.0%	0.0%	0.09
	Saturnalia	2019 2017	10 34	30.0% 8.8%	50.0% 76.5%	0.0%	20.0% 5.9%	0.09 8.89
		2018	47	8.5%	61.7%	0.0%	6.4%	23.49
	Terraforma	2019 2017	46 21	19.6% 23.8%	61.7% 45.7% 76.2%	2.2% 0.0%	13.0% 0.0%	19.69 0.09
	· orraionna	2018	22	13.6%	86.4%	0.0%	0.0%	0.09
anan	Dekmantel Festival Tokyo April	2019	24 33	33.3%	62.5% 97.0%	0.0%	4.2% 0.0%	0.09
apan	Dekmantel Festival Tokyo November	2016 2016	33 16	3.0% 18.8%	81.3%	· · · · · · · · · · · · · · · · · · ·	0.0%	0.09
	FFKT	2019	37	21.6%	70.3%	0.0%	5.4%	2.79
	Labyrinth	2015 2017	16 13	0.0%	100.0% 100.0%	0.0%	0.0% 0.0%	0.09
		2018	16	0.0%	93.8% 87.5%	0.0%		6.39
					07 50/	0.00/	0.00/	0.09
	Metamorphose	2019	8 20	12.5%	07.5% QA A%	0.0%	0.0%	
	Metamorphose Mutek JP	2019 2012 2017 2018	20 29 56	12.5% 5.0% 10.3% 26.8%	90.0% 69.0% 58.9%	0.0% 0.0% 0.0%	5.0% 20.7% 14.3%	0.09 0.09 0.09

Country	Festival	Year	Number of Acts	Female	Male	Non-binary	Mixed	Ul
Japan	Rainbow Disco Club	2016	23	4.3%	91.3%		4.3%	0.09
		2017 2018	24 19	8.3% 21.1%	91.7% 73.7%	0.0% 0.0%	0.0% 5.3%	0.09
	rural	2019 2017	20 50	10.0% 14.0%	90.0% 76.0%	0.0% 2.0%	0.0% 2.0%	0.09 6.09
	rurai	2018	57	19.3%	61.4%	0.0%	8.8%	10.59
	Sónar Sound Tokyo	2019 2012	35 47	14.3% 8.5%	74.3% 89.4%	0.0%	0.0% 2.1%	11.49
	Taicoclub	2012	25	0.0%	84.0%		16.0% 14.3%	0.09
		2015 2016	35 33	5.7% 12.1%	80.0% 84.8%		14.3% 3.0%	0.0
		2017	23	8.7%	73.9%	4.3%	13.0%	0.0
(azakhstan	Unsound Almaty	2018 2017	23 10	17.4% 10.0%	60.9% 90.0%	0.0% 0.0%	21.7% 0.0%	0.0
yrgyzstan	Unsound Bishkek	2016	14	14.3%	78.6%	0.070	7.1% 3.7%	0.09
atvia	Skanu Mezs	2015 2016	27 22	25.9% 9.1%	70.4% 81.8%		3.7% 9.1%	0.0
		2017	17	29.4%	58.8% 52.2%	0.0%	11.8% 17.4%	0.0
		2018 2019	23 21	30.4% 14.3%	52.2% 76.2%	0.0%	17.4% 9.5%	0.0
1exico	Apparitions Festival	2016	32	3.1%	96.9% 94.6%			0.09
		2017 2018	37 47	2.7% 6.4%	94.6% 87.2%	0.0% 0.0%	2.7% 6.4%	0.09
		2019	40	5.0%	85.0%	0.0%	2.5%	7.59
	BPM Festival	2015 2016	152 377	5.3% 9.3%	94.1% 88.9%		0.7% 1.1%	0.09
		2017	468	7.7% 14.3%	89.7% 76.2%	0.0%	0.6% 9.5%	1.99
	Carnaval de Bahidorá	2015 2016	21 30	14.3% 3.3%	76.2% 80.0%		9.5% 16.7%	0.09
		2017	36	16.7%	77.8%	0.0%	5.6% 8.0%	0.09
		2018 2019	50 39	20.0% 23.1%	72.0% 64.1%	0.0% 2.6%	8.0% 10.3%	0.09
	Comunite	2016	34	17.6%	82.4% 85.0%		0.0% 2.5%	0.09
		2017 2018	40 36	12.5% 19.4%	85.0% 80.6%	0.0% 0.0%	2.5% 0.0%	0.09
	Crosstown Rebels Day Zero	2016	12	8.3%	91.7%		0.0%	0.09
	Fascinoma Festival	2017	12	8.3%	91.7% 91.7%	0.0%	0.0%	0.09
	Fascinoma Festival	2016 2017	41 15	7.3% 13.3%	90.2% 86.7%	0.0%	2.4% 0.0%	0.09
	Mutek MX	2015	49	8.2%	86.7% 89.8%		2.0%	0.09
		2016 2017	64 50	12.5% 20.0%	81.3% 72.0%	2.0%	6.3% 6.0%	0.09
		2018	59	20.3%	66.1%	0.0%	11.9%	1.79
	Sirilo Music Festival	2019 2016	55 18	20.0% 5.6%	70.9% 94.4%	1.8%	7.3% 0.0%	0.09
	Xibalba Festival	2016	17	23.5%	70.6%		0.0% 5.9%	0.09
		2017 2018	8 12	12.5% 8.3%	87.5% 91.7%	0.0% 0.0%		0.09
		2019	11	0.0%	100.0%	0.0%	0.0%	0.09
1orocco	Oasis	2017 2018	44 56	15.9% 25.0%	81.8% 71.4%	0.0%	2.3% 3.6%	0.09
		2019	51	31.4%	66.7%	0.0%	2.0%	0.09
letherlands	Awakenings Festival	2015 2016	110 103	10.0% 6.8%	86.4% 90.3%		3.6% 2.9%	0.09
		2017	112	15.2%	83.0%	0.0%	1.8%	0.09
		2018 2019	95 110	10.5% 16.4%	88.4% 82.7%	0.0%	1.1% 0.9%	0.09
	Dekmantel Festival Amsterdam	2014	80	2.5%	96.3%		1.3%	0.09
		2015 2016	103 23	4.9% 13.0%	95.1% 87.0%		0.0% 0.0%	0.09
		2017	101	12.9%	83.2% 76.3%	0.0%	4.0%	0.09
		2018 2019	114 150	19.3% 24.0%	76.3% 68.0%	0.0% 0.7%	4.4% 6.0%	0.09
	Lente Kabinet	2016	29	3.4%	68.0% 93.1%		3.4%	0.09
		2017 2018	26 49	19.2% 20.4%	76.9% 71.4%	0.0% 2.0%	3.8% 6.1%	0.09
		2019	61	32.8%	65.6%	0.0%	1.6%	0.09
	Rewire	2016 2017	61 74	24.6% 18.9%	63.9% 68.9%	0.0%	11.5% 10.8%	0.09
		2018	91	29.7%	68.9% 46.2%	3.3%	10.8% 16.5%	4.49
	Strange Sounds From Beyond	2019 2017	91 22	37.4% 27.3%	45.1% 68.2%	2.2% 0.0%	14.3% 4.5%	1.19
	Citaligo Courido From Boyona	2018	47	31.9%	68.2% 59.6%	0.0%	8.5%	0.09
	STRP	2019 2015	25 47	24.0% 4.3%	52.0% 87.2%	0.0%	24.0%	0.09
	· · · ·	2017	64	35.9%	87.2% 59.4%	0.0%	8.5% 4.7%	0.09
	TodaysArt	2019	16 198	25.0% 6.1%	43.8%	0.0%	25.0% 5.1%	6.39 0.09
	roddyd/ i t	2012 2015	38	15.8%	88.9% 76.3%	· .	7.9% 12.9%	0.09
		2016 2017	31 43	29.0% 25.6%	58.1% 60.5%	0.0%	12.9%	0.09 2.39
		2018	92	26.1%	60.5% 62.0%	0.0%	11.6% 8.7%	3.39
	Voltt Festival	2019 2016	35 37	40.0% 2.7%	48.6% 94.6%	0.0%	8.6% 2.7%	2.9° 0.0°
		2017	28	7.1%	92.9%	0.0%	0.0%	0.09
Norway	BY:LARM Ekkofestivalen	2013 2012	134	21.6% 3.4%	68.7% 86.2%		9.7% 10.3%	0.0
	Insomnia	2014	29 22	18.2%	59.1%	· .	22.7%	0.0
		2015 2016	34 26	26.5% 30.8%	67.6%		5.9% 7.7%	0.0
		2017	26	26.9%	61.5% 57.7%	0.0%	15.4%	0.09
		2018 2019	30 41	50.0%	43.3%	6.7% 2.4%		0.0
Poland	Garbicz	2017	190	41.5% 13.2%	43.3% 53.7% 78.9%	0.0%	2.4% 7.9%	0.09
	Sanatorium Dzwieku	2018	256	13.7%	78.1%	0.0%	8.2% 0.0%	0.09
	Gariaturini Dzwieku	2017 2018	35 19	22.9% 31.6%	77.1% 57.9%	0.0% 0.0%	10.5%	0.09
	Uncound Krakow	2019	24	25.0%	70.8%	0.0%	4.2% 5.3%	0.09
	Unsound Krakow	2012 2015	95 103	7.4% 13.6%	87.4% 78.6%	· · · · · · · · · · · · · · · · · · ·	5.3% 6.8%	0.09
		2016	114	24.6%	67.5%		7.9%	0.09
		2017 2018	89 120	29.2% 30.0%	53.9% 49.2%	0.0% 0.0%	15.7% 20.8%	1.19

Country	Festival	Year	Number of Acts	Female	Male	Non-binary	Mixed	Ul
Poland	Unsound x Up to Date Festival Up To Date Festival	2018 2017	18 49	38.9% 4.1%	55.6% 93.9%	0.0%	5.6% 2.0%	0.09
	op 10 Dato 1 obtival	2018	50	14.0%	74.0%	4.0%	4.0%	4.09
Portugal	Boom Festival	2019 2012	54 171	9.3% 2.9%	83.3% 90.6%	0.0%	7.4% 2.3%	0.09 4.19
· ·	BPM Festival Portugal	2017 2018	181 157	8.3% 8.9%	91.2% 89.8%	0.0% 0.0%		0.69 1.39
		2019	146	10.3%	85.6%	0.0%	1.4%	2.79
	Festival FORTE	2017 2018	35 43	17.1% 14.0%	80.0% 67.4%	0.0% 2.3%	2.9% 14.0%	0.09 2.39
		2019	35	20.0%	77.1%	0.0%	2.9%	0.09
	Les Siestes Electroniques Coimbra Neopop Festival	2019 2012	8 48	12.5% 6.3%	50.0% 93.8%	0.0%	25.0% 0.0%	12.59
omania	Rokolectiv	2015	17	17.6%	76.5%		5.9%	0.09
		2016 2017	16 15	31.3% 26.7%	68.8% 73.3%	0.0%	0.0% 0.0%	0.09
		2018	14	42.9%	57.1%	0.0%		0.09
ussia	Abstrasension	2019 2016	14 25	57.1% 0.0%	35.7% 100.0%	0.0%	7.1% 0.0%	0.09
		2017	18	5.6%	83.3%	0.0%	5.6%	5.69
		2018 2019	19 9	0.0% 0.0%	94.7% 77.8%	0.0% 0.0%	5.3% 0.0%	0.09 22.29
	Alfa Future People	2016	41	7.3%	92.7%	0.0%	0.0%	0.09
		2017 2018	102 79	7.8% 7.6%	89.2% 89.9%	0.0%	2.9% 2.5%	0.09
	Geometry of Now	2019 2017	63	6.3%	92.1%	0.0%	1.6%	0.09
	Pirate Station	2016	30 8	6.7% 12.5%	80.0% 87.5%	0.0%	13.3% 0.0%	0.09
		2017 2018	9	0.0%	88.9% 100.0%	0.0% 0.0%	11.1%	0.09
		2019	8	0.0%	87.5%	0.0%	0.0% 12.5%	0.09
	Signal	2018 2019	58 65	12.1% 16.9%	82.8% 76.9%	0.0% 0.0%	1.7%	3.49 4.69
	SKIF	2016	17	17.6%	64.7%		1.5% 17.6%	0.09
		2017 2018	9 11	33.3% 9.1%	55.6% 72.7%	0.0% 0.0%	0.0%	11.19
		2019	13	7.7%	61.5%	0.0%	18.2% 30.8%	0.09
	Sochi Music Weekend Synthposium	2016 2018	14 86	0.0% 18.6%	100.0% 69.8%	1.2%	0.0%	0.09
	· ·	2019	39	7.7%	79.5%	2.6%	9.3% 5.1%	5.19
	Unsound Kazan Unsound x CTM Vladivostok	2017 2016	24 9	12.5% 22.2%	79.2% 66.7%	0.0%	8.3%	0.0
ngapore	Zoukout	2014	30	16.7%	83.3%	· · · · · · · · · · · · · · · · · · ·	11.1% 0.0%	0.0
ovakia	KRAA! Festival NEXT Festival	2014 2014	17 17	5.9% 11.8%	88.2% 88.2%		5.9% 0.0%	0.0
ovenia	Grounded Festival	2018	21	52.4%	42.9%	4.8%		0.0
	Sonica	2019 2016	20 9	55.0% 0.0%	40.0% 88.9%	5.0%	0.0% 11.1%	0.0
	GOI IICA	2017	14	42.9%	42.9%	0.0%	14.3%	0.09
		2018 2019	25 29	20.0% 31.0%	72.0% 65.5%	0.0% 3.4%	4.0% 0.0%	4.09 0.09
oain	Aquasella	2014	56	8.9%	89.3%	0.470	1.8%	0.09
	CasiMiniFest Electronica En Abril	2014 2014	6 16	16.7% 25.0%	66.7% 68.8%		16.7% 6.3%	0.09
	Electronica Environi	2015	13	7.7%	84.6%	:	7.7%	0.09
		2016 2017	12 10	0.0% 30.0%	100.0% 70.0%	0.0%	0.0%	0.09
		2018	13	23.1%	61.5%	0.0%	15.4%	0.09
	Eufònic	2019 2014	11 14	36.4% 14.3%	27.3% 71.4%	0.0%	36.4% 14.3%	0.09
		2017	24	20.8%	50.0%	0.0%	29.2%	0.09
		2018 2019	45 41	26.7% 24.4%	53.3% 65.9%	2.2% 0.0%	17.8% 9.8%	0.0
	Eufònic Urbà	2017	10	10.0%	50.0%	0.0%	9.8% 40.0%	0.09
		2018 2019	9 10	11.1% 10.0%	88.9% 40.0%	0.0% 10.0%	0.0% 40.0%	0.0
	L.E.V. Festival	2014	21	4.8%	85.7%		9.5%	0.09
		2015 2016	20 30	5.0% 13.3%	95.0% 86.7%			0.09
		2017	46	4.3%	89.1%	0.0%	6.5%	0.09
		2018 2019	34 30	20.6%	67.6% 63.3%	2.9% 0.0%	8.8% 13.3%	0.0
	L.E.V. Matadero	2019	42	26.2%	63.3% 64.3%	2.4%	7.1%	0.0
	L'Estrany Lapsus Festival	2014 2014	12 15	8.3% 6.7%	75.0% 93.3%	· · · · · · · · · · · · · · · · · · ·	16.7% 0.0%	0.0
	.,	2016	17	17.6%	93.3% 82.4%	0.00/	0.0%	0.0
		2017 2018	11 18	18.2% 11.1%	81.8% 88.9%	0.0% 0.0%	0.0%	0.0
	Lapsus Festival Act I	2019	6	50.0%	50.0%	0.0%		0.0
	Lapsus Festival Act II Lapsus Festival Act III	2019 2019	3 5	33.3% 100.0%	66.7% 0.0%	0.0% 0.0%	0.0% 0.0%	0.0'
	LEM Festival	2015 2016	22 29	9.1% 6.9%	68.2% 79.3%		22.7% 13.8%	0.0'
		2017	23	17.4%	47.8%	0.0%	34.8%	0.0
		2018	19 29	21.1%	47.4%	0.0%	31.6%	0.0
	MEM	2019 2015	29	41.4% 26.1%	27.6% 43.5%	0.0%	31.0% 30.4%	0.0'
		2016	17	41.2%	52.9% 51.6%	0.0%	5.9% 25.8%	0.0
	Mira Festival	2017 2014	31 50	19.4% 6.0%	88.0%	U.U% 	6.0%	3.2° 0.0°
		2016	32	12.5%	78.1%	0.00/	9.4%	0.0
		2017 2018	38 44	7.9% 25.0%	78.9% 54.5%	0.0% 0.0%	10.5% 20.5%	2.6° 0.0°
	Managraa	2019	37	32.4%	54.5% 37.8%	2.7%	20.5% 24.3%	2.7
	Monegros Mutek Barcelona	2014 2013	41 24	7.3% 4.2%	92.7% 91.7%		0.0% 4.2%	0.0'
		2014	27	7.4%	88.9%		4.2% 3.7%	0.0
		2015 2016	17 31	11.8% 12.9%	76.5% 87.1%		11.8% 0.0%	0.0'
		2017	25	28.0%	64.0%	0.0%	8.0%	0.0
		2018	39	20.5% 18.2%	74.4% 68.2%	0.0% 2.3%	2.6% 11.4%	2.6° 0.0°
		2019	44					

Country	Festival	Year	Number of Acts	Female	Male	Non-binary	Mixed	UI
Spain	Primavera Sound	2014	145	9.0%	74.5%		14.5%	2.1
		2015 2016	197 156	10.2% 7.7%	69.5% 83.3%		15.7% 9.0%	4.6° 0.0°
		2017	192	13.5%	73.4%	0.0%	13.0%	0.0
		2018	165	21.2%	65.5%	0.6%	10.3%	2.4
	She Makes Noise	2019 2015	295 4	44.7% 75.0%	44.1% 0.0%	0.0%	11.2% 25.0%	0.0
	one mande relie	2016	6	100.0%	0.0%	:	0.0%	0.0
		2017	7	85.7%	0.0%	14.3%	10.3% 11.2% 25.0% 0.0% 0.0% 0.0% 0.0% 0.0% 6.3% 7.7% 2.4% 4.8% 6.5% 7.5% 0.0% 11.5% 10.5% 4.9% 5.6% 15.9% 6.0% 6.0% 6.0% 6.2% 5.1% 4.2% 4.1% 3.0% 6.2% 5.1% 4.2% 4.1% 3.0% 6.2% 5.1% 6.2% 0.0% 6.2% 5.1% 4.2% 4.1% 3.0% 6.2% 5.1% 4.2% 4.1% 3.0% 6.2% 0.0% 5.1% 4.2% 4.1% 3.0% 6.2% 0.0% 5.1% 6.2% 0.0% 5.1% 6.2% 0.0% 5.1% 6.2% 0.0% 5.1% 6.2% 0.0% 5.1% 6.2% 0.0% 6.2% 6.2% 0.0% 6.2% 6.2% 6.2% 6.2% 6.2% 6.2% 6.2% 6.2	0.0
		2018 2019	6 8	100.0% 100.0%	0.0% 0.0%	0.0%		0.0
	Sónar	2013	64	3.1%	90.6%		6.3%	0.0
		2014 2015	142 123	9.2% 13.8%	83.1% 83.7%		7.7%	0.0
		2016	124	11.3%	83.9%		4.8%	0.0
		2017	126	21.4%	73.8%	0.0%	4.8%	0.0
		2018 2019	138 133	20.3% 24.8%	73.2% 66.2%	0.0% 0.0%	6.5%	0.0 1.5
	Störung	2019	21	9.5%	90.5%	0.0%	0.0%	0.0
	Trendelenburg	2014	27	0.0%	85.2%		7.4%	7.4
weden	Intonal	2015 2016	26 38	26.9% 31.6%	61.5% 55.3%			0.0 2.6
		2017	41	53.7%	41.5%	0.0%	4.9%	0.0
		2018	54	38.9%	51.9%	1.9%	5.6%	1.9
	Norbergfestival	2019 2012	63 74	31.7% 16.2%	52.4% 83.8%	0.0%		0.0
	1401B01g100t1Val	2014	83	30.1%	62.7%	:		1.2
		2015	72	41.7%	56.9%		1.4%	0.0
		2016 2017	64 60	42.2% 48.3%	46.9% 38.3%	5.0%	8.3%	0.0
		2018	65	44.6%	40.0%	1.5%	13.8%	0.0
	Volt Festival	2019	54 18	40.7%	53.7%	0.0%		3.7
	VOILTESTIVAL	2012 2013	19	27.8% 42.1%	66.7% 57.9%	· · · · · · · · · · · · · · · · · · ·		0.0
vitzerland	Electron Festival	2013	97	6.2%	87.6%		6.2%	0.0
		2014 2016	99 95	12.1% 21.1%	82.8% 74.7%			0.0
		2017	73	9.6%	84.9%	1.4%		0.0
		2018	100	11.0%	86.0%	0.0%	3.0%	0.0
jikistan	Unsound Dushanbe	2019 2016	97 6	19.6% 16.7%	69.1% 83.3%	0.0%	6.2%	5.2 0.0
janda	Nyege Nyege	2017	83	12.0%	72.3%	0.0%	2.4%	13.3
,	, 0 , 0	2018	107	26.2%	69.2%	0.9%	2.8%	0.9
<	50 Years of Minimalism	2019 2012	149 9	25.5% 44.4%	62.4% 55.6%	1.3%		5.4 0.0
`	AVA	2012	27	7.4%	85.2%	· · · · · · · · · · · · · · · · · · ·		0.0
		2017	45	17.8%	73.3%	8.9%		0.0
		2018 2019	58 68	24.1% 27.9%	70.7%	0.0% 0.0%	1.7%	3.4 5.9
	Beatherder	2018	136	11.0%	64.7% 73.5%	0.0%	14.0%	1.5
		2019	116	9.5%	81.0%	0.0%	6.0%	3.4
	Blue Dot	2018 2019	84 141	9.5% 27.7%	64.3% 44.0%	0.0% 0.0%	25.0% 22.7%	1.2 5.7
	Dekmantel London	2016	10	0.0%	100.0%	0.070	0.0%	0.0
	Electric Spring Huddersfield	2013 2015	15	6.7%	93.3%		0.0%	0.0
		2015 2016	16 20	25.0% 10.0%	62.5% 50.0%			12.5 0.0
		2017	14	21.4%	64.3%	0.0%		0.0
		2018	11	18.2%	64.3% 27.3%	0.0%		0.0
	Field Maneuvers	2019 2017	8 59	37.5% 23.7%	62.5% 71.2%	0.0%	0.0% 5.1%	0.0
		2018	58	23.7% 31.0%	71.2% 65.5%	0.0%	3.4%	0.0
	Eron Rotation	2019	61	36.1%	54.1%	0.0%	9.8%	0.0
	Free Rotation Full of Noises	2014 2018	88 9	13.6% 44.4%	75.0% 22.2%	0.0%	33.3%	10.2 0.0
		2019	9	33.3%	66.7%	0.0%	0.0%	0.0
	FutureEverything	2013 2015	22 27	4.5%	90.9% 81.5%		4.5%	0.0 3.7
		2016	21	11.1% 19.0%	66.7%	· · · · · · · · · · · · · · · · · · ·	3.7% 14.3%	0.0
	Love Saves the Day	2016 2017	124	4.0%	83.9% 80.2%		10.5%	1.6
		2017 2018	101 92	13.9% 14.1%	80.2% 79.3%	0.0% 0.0%	5.9%	0.0
		2019	92 86	18.6%	75.6%	0.0%	4.7%	1.2
	Lovebox	2016	166	11.4%	75.6% 75.9%		4.7% 7.2%	5.4
		2017	63 73	11.1% 20.5%	74.6% 74.0%	0.0% 0.0%	11.1%	3.2 0.0
		2018 2019	73 79	31.6%	74.0% 60.8%	0.0%	5.5% 5.1%	2.5
	music we'd like to hear	2016	10	10.0%	20.0%		70.0%	0.0
	Re-Textured Sonorities	2019 2013	48 61	41.7% 16.4%	56.3% 82.0%	0.0%	2.1% 1.6%	0.0
	Sound and Music	2012	30	10.0%	90.0%		0.0%	0.0
	Supersonic Festival	2012	113	7.1% 80.0%	88.5% 0.0%		4.4% 20.0%	0.0
	Wysing Polyphonic	2014 2015	25 21	80.0% 42.9%	0.0% 4.8%		20.0% 52.4%	0.0
		2016	25	20.0%	40.0%		36.0%	0.0
		2017	25 27	51.9%	40.0% 37.0%	3.7%	36.0% 7.4%	0.0
		2018 2019	22 18	77.3% 50.0%	9.1%	9.1% 0.0%	4.5%	0.0
kraine	Strichka Festival	2019	30	13.3%	38.9% 83.3%	U.U%	5.6% 0.0%	5.6 3.3
-		2017	28	17.9%	82.1%	0.0%		0.0
		2018	37	13.5%	86.5%	0.0%	0.0% 2.4%	0.0
	Unsound Lviv	2019 2017	42 9	21.4% 22.2%	73.8% 66.7%	0.0% 0.0%	2.4% 11.1%	2.4 0.0

Country	Festival	Year	Number of Acts	Female	Male	Non-binary	Mixed	UI*
USA	Chance of Rain	2016	52	17.3%	76.9%		3.8%	1.9%
	Communikey	2013	22	13.6%	81.8% 85.7%		4.5% 0.0%	0.0%
	Crosstown Rebels pres. Get Lost Miami	2018	49	14.3%	85.7%	0.0%	0.0%	0.0%
	O	2019	51	7.8%	76.5%	0.0%	3.9%	11.8%
	Crssd Festival	2016	41	7.3%	92.7%		0.0%	0.0%
		2017	45	8.9%	86.7%	0.0%	4.4%	0.0%
		2018 2019	41 49	17.1%	78.0%	0.0%	2.4%	2.4%
	Day for Night	2019	69	20.4% 13.0%	77.6% 75.4%	0.0%	2.0% 11.6%	0.0% 0.0%
	Day for Night	2017	69	23.2%	68.1%	0.0%	7.2%	1.4%
	Decibel Festival	2015	131	15.3%	84.0%	0.070	0.8%	0.0%
	Desert Hearts Spring	2016	37	5.4%	91.9%	· .	0.0%	2.7%
	, ,	2017	41	4.9%	92.7%	0.0%	2.4%	0.0%
		2018	36	8.3%	91.7%	0.0%		0.0%
		2019	33	6.1%	93.9%	0.0%	0.0%	0.0%
	Dirty Bird Campout	2015	35	5.7%	88.6%		5.7% 2.9% 0.0%	0.0%
	8 80	2016	35	2.9%	94.3%		2.9%	0.0%
	Dirty Bird Campout East	2018	61	9.8%	86.9%	0.0%	0.0%	3.3%
	Dirty Bird Campout West	2017	52	7.7%	90.4%	0.0%	1.9%	0.0%
		2018	69	14.5%	75.4%	0.0%	0.0%	10.1%
	Electric Daisy Carnival New York	2019	61	18.0%	82.0% 87.7%	0.0%	0.0%	0.0% 0.0%
	Electric Daisy Carnival New York Electric Daisy Carnival Orlando	2012 2012	81 57	7.4%			4.9% 3.5%	0.0%
	FORM Arcosanti	2012	26	1.8% 26.9%	94.7% 57.7%		15.4%	0.0%
	1 Of the Arcosanti	2016	32	21.9%	71.9%	· · · · · · · · · · · · · · · · · · ·	6.3%	0.0%
		2017	37	29.7%	62.2%	0.0%	8 1%	0.0%
		2018	39	46.2%	62.2% 35.9%	5.1%	8.1% 12.8%	0.0%
		2019	45	48.9%	44.4%	0.0%	6.7%	0.0%
	Further Future	2016	61	6.6%	83.6%		9.8%	0.0%
	FYF Fest	2016	52	15.4%	78.8%		9.8% 5.8%	0.0%
		2017	68	23.5%	66.2%	0.0%	8.8%	1.5%
	Holy Ship	2017	142	9.2%	89.4%	0.0%	1.4%	0.0%
		2018	116	13.8%	86.2%	0.0%		0.0%
		2019	123	6.5%	89.4%	0.0%	0.0%	4.1%
	Lightning in a Bottle	2016	72	11.1%	80.6%		8.3% 14.3%	0.0%
		2017	105	13.3%	72.4%	0.0%	14.3%	0.0%
		2018	220	14.1%	71.8%	0.0%	6.8%	7.3%
	Mamby on the Beach	2019	232	12.9%	72.0%	0.0%	9.5% 4.8%	5.6%
	Marriby of the beach	2016 2017	42 61	14.3% 16.4%	81.0% 78.7%	0.0%	4.8%	0.0%
		2018	49	12.2%	79.6%	0.0%	8.2%	0.0%
	Moogfest	2016	114	25.4%	70.2%	0.070	4.4%	0.0%
	oog.oot	2017	88	34.1%	56.8%	0.0%	9.1%	0.0%
		2018	115	40.0%	49.6%	1.7%	7.0%	1.7%
		2019	85	29.4%	47.1%	3.5%	7.1%	12.9%
	Movement Detroit	2013	77	10.4%	88.3%		7.0% 7.1% 1.3%	0.0%
		2015	143	7.0%	90.9%		0.7%	1.4%
		2016	124	12.9%	83.9%		0.7% 1.6%	1.6%
		2017	113	9.7%	85.8%	0.0%	4.4%	0.0%
		2018	89	21.3%	76.4%	0.0%	4.4% 2.2% 2.8%	0.0%
		2019	72	18.1%	79.2%	0.0%	2.8%	0.0%
	Mysteryland	2016	109	10.1%	85.3% 63.6%		1.8% 13.6%	2.8%
	Pitchfork Music Festival Chicago	2016	44	22.7%	63.6%		13.6%	0.0%
	Sustain-Release	2017	26	38.5%	61.5%	0.0%	0.0%	0.0%
		2018	28	35.7%	46.4%	7.1%	10.7%	0.0%
	Symbiosis Gathering	2019 2016	35 16	40.0% 12.5%	45.7% 87.5%	0.0%	5.7% 0.0%	8.6% 0.0%
	The Bunker x Dekmantel	2016	7	14.3%	85.7%		0.0%	0.0%
	The Chosen Few Dis	2016	27	11.1%	88.9%		0.0%	0.0%
	3 3 1 3 3 1 3 1 3 1 3 1 3 1 3 1 3 1	2017	31	12.9%	87.1%	0.0%		0.0%
		2018	12	8.3%	91.7%	0.0%		0.0%
		2019	11	27.3%	72.7%	0.0%		0.0%
	Time Warp USA	2015	17	5.9%	72.7% 88.2%		0.0% 5.9%	0.0%
	Together Festival	2015	71	14.1%	84.5%		1.4%	0.0%
		2016	26	23.1%	76.9%		1.4% 0.0%	0.0%
		2017	32	21.9%	78.1%	0.0%	0.0%	0.0%
		2018	54	16.7%	77.8%	0.0%	5.6%	0.0%
		2019	35	20.0%	62.9%	8.6%	5.7% 0.0%	2.9%
	Unsound New York	2016	20	25.0%	75.0%		0.0%	0.0%
	VIA Festival	2015	49	42.9%	49.0%		8.2% 9.1% 4.5%	0.0%
	\A/I= -+ TI= - [+;	2016	22	50.0%	40.9%		9.1%	0.0%
	What The Festival	2017	112	8.9%	86.6%	0.0%	4.5%	0.0%

Appendix 4: Ranking of festivals by highest female proportion for 2017, 2018 and 2019 [only festivals with 20 or more acts]

Ranking of festivals by highest female proportions 2017 [for festivals with at least 20 acts]

Rank	Festival	Country	Number of Acts	Female	Male	Non-binary	Mixed	UI*
1	Heroines of Sound	Germany	20	95.0%	0.0%	0.0%	5.0%	0.0%
2	3hd Festival	Germany	39	64.1%	12.8%	20.5%	2.6%	0.0%
3	Intonal	Sweden	41	53.7%	41.5%	0.0%	4.9%	0.0%
4	Wysing Polyphonic	UK	27	51.9%	37.0%	3.7%	7.4%	0.0%
5	Norbergfestival	Sweden	60	48.3%	38.3%	5.0%	8.3%	0.0%
6	Ultrahang Fest	Hungary	39	46.2%	46.2%	0.0%	5.1%	2.6%
7	CTM	Germany	125	42.4%	48.8%	3.2%	5.6%	0.0%
8	Hyperreality	Austria	80	40.0%	46.3%	5.0%	8.8%	0.0%
9	Sustain-Release	USA	26	38.5%	61.5%	0.0%	0.0%	0.0%
10	Cynetart	Germany	22	36.4%	36.4%	0.0%	13.6%	13.6%
11	STRP	Netherlands	64	35.9%	59.4%	0.0%	4.7%	0.0%
12	New Forms Festival	Canada	31	35.5%	54.8%	0.0%	9.7%	0.0%
13	Moogfest	USA	88	34.1%	56.8%	0.0%	9.1%	0.0%
14	Maintenant	France	61	32.8%	47.5%	0.0%	6.6%	13.1%
15	FORM Arcosanti	USA	37	29.7%	62.2%	0.0%	8.1%	0.0%
16	Igloofest	Canada	140	29.3%	63.6%	0.0%	5.7%	1.4%
17	Unsound Krakow	Poland	89	29.2%	53.9%	0.0%	15.7%	1.1%
18	City Sonic	Belgium	81	28.4%	67.9%	0.0%	3.7%	0.0%
19	Mutek Barcelona	Spain	25	28.0%	64.0%	0.0%	8.0%	0.0%
20	Strange Sounds From Beyond	Netherlands	22	27.3%	68.2%	0.0%	4.5%	0.0%
21	Insomnia	Norway	26	26.9%	57.7%	0.0%	15.4%	0.0%
22	Krake Festival	Germany	56	26.8%	62.5%	0.0%	8.9%	1.8%
23	TodaysArt	Netherlands	43	25.6%	60.5%	0.0%	11.6%	2.3%
24	Heart of Noise	Austria	25	24.0%	76.0%	0.0%	0.0%	0.0%
25	Présence Électronique	France	21	23.8%	76.2%	0.0%	0.0%	0.0%
25	Terraforma	Italy	21	23.8%	76.2%	0.0%	0.0%	0.0%
26	Field Maneuvers	UK	59	23.7%	71.2%	0.0%	5.1%	0.0%
27	Melt!	Germany	110	23.6%	71.8%	0.0%	3.6%	0.9%
28	FYF Fest	USA	68	23.5%	66.2%	0.0%	8.8%	1.5%
29	Day for Night	USA	69	23.2%	68.1%	0.0%	7.2%	1.4%
30	Sanatorium Dzwieku	Poland	35	22.9%	77.1%	0.0%	0.0%	0.0%
31	Together Festival	USA	32	21.9%	78.1%	0.0%	0.0%	0.0%
32	Sónar	Spain	126	21.4%	73.8%	0.0%	4.8%	0.0%
33	Eufònic	Spain	24	20.8%	50.0%	0.0%	29.2%	0.0%
34	Nördik Impakt	France	53	20.8%	73.6%	0.0%	1.9%	3.8%
35	Berlin Atonal	Germany	98	20.4%	66.3%	0.0%	9.2%	4.1%
36	Dekmantel Festival São Paulo	Brazil	54	20.4%	79.6%	0.0%	0.0%	0.0%
37	Mutek MX	Mexico	50	20.0%	72.0%	2.0%	6.0%	0.0%
38	MEM	Spain	31	19.4%	51.6%	0.0%	25.8%	3.2%
39	Lente Kabinet	Netherlands	26	19.2%	76.9%	0.0%	3.8%	0.0%
40	Rewire	Netherlands	74	18.9%	68.9%	0.0%	10.8%	1.4%
41	Mutek Montreal	Canada	106	18.9%	71.7%	0.9%	7.5%	0.9%
42	Meakusma	Belgium	86	18.6%	70.9%	0.0%	5.8%	4.7%
42	Scopitone	France	43	18.6%	72.1%	0.0%	4.7%	4.7%
43	Strichka Festival	Ukraine	28	17.9%	82.1%	0.0%	0.0%	0.0%
44	AVA	UK	45	17.8%	73.3%	8.9%	0.0%	0.0%
45	Kraak Festival	Belgium	23	17.4%	65.2%	0.0%	13.0%	4.3%
45	LEM Festival	Spain	23	17.4%	47.8%	0.0%	34.8%	0.0%
46	Elevate	Austria	52	17.4%	73.1%	0.0%	9.6%	0.0%
47	Festival FORTE	Portugal	35	17.5%	80.0%	0.0%		0.0%
48	donaufestival	Austria	47	17.1%	74.5%	0.0%	2.9% 8.5%	0.0%
49	Carnaval de Bahidorá	Mexico	36	16.7%	77.8%	0.0%	5.6%	0.0%
50		USA	61	16.4%	78.7%	0.0%	4.9%	0.0%
	Mamby on the Beach Oasis	Morocco	44	15.9%	81.8%	0.0%	2.3%	0.0%
51								
52	Awakenings Festival	Netherlands	112	15.2%	83.0%	0.0%	1.8%	0.0%
53	rural	Japan	50	14.0%	76.0%	2.0%	2.0%	6.0%
54	Love Saves the Day	UK	101	13.9%	80.2%	0.0%	5.9%	0.0%
55	Primavera Sound	Spain	192	13.5%	73.4%	0.0%	13.0%	0.0%
56	Lightning in a Bottle	USA	105	13.3%	72.4%	0.0%	14.3%	0.0%
56	Lunchmeat	Czech Republic	30	13.3%	63.3%	0.0%	20.0%	3.3%
57	Garbicz	Poland	190	13.2%	78.9%	0.0%	7.9%	0.0%
Unidentifie	and the state of t							

*Unidentified

Rank	Festival	Country	Number of Acts	Female	Male	Non-binary	Mixed	UI*
57	Mutek AR	Argentina	38	13.2%	76.3%	0.0%	10.5%	0.0%
58	The Chosen Few Djs	USA	31	12.9%	87.1%	0.0%	0.0%	0.0%
59	Dekmantel Festival Amsterdam	Netherlands	101	12.9%	83.2%	0.0%	4.0%	0.0%
60	Bass Coast	Canada	120	12.5%	79.2%	0.0%	3.3%	5.0%
60	Comunite	Mexico	40	12.5%	85.0%	0.0%	2.5%	0.0%
60	Unsound Kazan	Russia	24	12.5%	79.2%	0.0%	8.3%	0.0%
61	Time Warp	Germany	41	12.2%	87.8%	0.0%	0.0%	0.0%
62	Nyege Nyege	Uganda	83	12.0%	72.3%	0.0%	2.4%	13.3%
63	Nuits Sonores	France	161	11.8%	83.9%	0.0%	4.3%	0.0%
64	Lovebox	UK	63	11.1%	74.6%	0.0%	11.1%	3.2%
65	Boxed Off	Ireland	37	10.8%	75.7%	0.0%	2.7%	10.8%
66	Horst	Belgium	28	10.7%	85.7%	0.0%	3.6%	0.0%
67	Outlook	Croatia	280	10.4%	87.9%	0.0%	1.4%	0.4%
68	Mutek JP	Japan	29	10.3%	69.0%	0.0%	20.7%	0.0%
69	Life	Ireland	131	9.9%	82.4%	0.0%	1.5%	6.1%
70	Movement Detroit	USA	113	9.7%	85.8%	0.0%	4.4%	0.0%
71	Electron Festival	Switzerland	73	9.6%	84.9%	1.4%	4.1%	0.0%
72	Holy Ship	USA	142	9.2%	89.4%	0.0%	1.4%	0.0%
73	I Love Techno Europe	France	22	9.1%	90.9%	0.0%	0.0%	0.0%
74	What The Festival	USA	112	8.9%	86.6%	0.0%	4.5%	0.0%
75	Crssd Festival	USA	45	8.9%	86.7%	0.0%	4.4%	0.0%
76	Saturnalia	Italy	34	8.8%	76.5%	0.0%	5.9%	8.8%
77	Taicoclub	Japan	23	8.7%	73.9%	4.3%	13.0%	0.0%
78	springfestival	Austria	47	8.5%	87.2%	0.0%	4.3%	0.0%
79	Rainbow Disco Club	Japan	24	8.3%	91.7%	0.0%	0.0%	0.0%
80	BPM Festival Portugal	Portugal	181	8.3%	91.2%	0.0%	0.0%	0.6%
81	Sonne Mond Sterne	Germany	75	8.0%	89.3%	0.0%	2.7%	0.0%
82	Dekmantel Selectors	Croatia	76	7.9%	92.1%	0.0%	0.0%	0.0%
82	Mira Festival	Spain	38	7.9%	78.9%	0.0%	10.5%	2.6%
83	Alfa Future People	Russia	102	7.8%	89.2%	0.0%	2.9%	0.0%
83	Listen Festival	Belgium	51	7.8%	90.2%	0.0%	2.0%	0.0%
84	BPM Festival	Mexico	468	7.7%	89.7%	0.0%	0.6%	1.9%
84	Dirty Bird Campout West	USA	52	7.7%	90.4%	0.0%	1.9%	0.0%
85	Voltt Festival	Netherlands	28	7.1%	92.9%	0.0%	0.0%	0.0%
86	Geometry of Now	Russia	30	6.7%	80.0%	0.0%	13.3%	0.0%
87	Audio Garden	Ireland	46	6.5%	80.4%	0.0%	0.0%	13.0%
88	Reperkusound	France	49	6.1%	89.8%	0.0%	4.1%	0.0%
89	Desert Hearts Spring	USA	41	4.9%	92.7%	0.0%	2.4%	0.0%
90	L.E.V. Festival	Spain	46	4.3%	89.1%	0.0%	6.5%	0.0%
91	Up To Date Festival	Poland	49	4.1%	93.9%	0.0%	2.0%	0.0%
92	Freedom Festival	Colombia	35	2.9%	94.3%	0.0%	0.0%	2.9%
93	Apparitions Festival	Mexico	37	2.7%	94.6%	0.0%	2.7%	0.0%
94	4GB	Georgia	46	0.0%	100.0%	0.0%	0.0%	0.0%

Ranking of festivals by highest female proportions 2018 [for festivals with at least 20 acts]

Rank	Festival	Country	Number of Acts	Female	Male	Non-binary	Mixed	UI*
1	Heroines of Sound	Germany	21	85.7%	0.0%	9.5%	4.8%	0.0%
2	Wysing Polyphonic	UK	22	77.3%	9.1%	9.1%	4.5%	0.0%
3	Grounded Festival	Slovenia	21	52.4%	42.9%	4.8%	0.0%	0.0%
4	Insomnia	Norway	30	50.0%	43.3%	6.7%	0.0%	0.0%
5	FORM Arcosanti	USA	39	46.2%	35.9%	5.1%	12.8%	0.0%
6	S3kt0r UFO – 30 Jahre Techno	Germany	24	45.8%	54.2%	0.0%	0.0%	0.0%
7	Unsound Adelaide	Australia	20	45.0%	55.0%	0.0%	0.0%	0.0%
8	Norbergfestival	Sweden	65	44.6%	40.0%	1.5%	13.8%	0.0%
9	Hyperreality	Austria	43	44.2%	32.6%	7.0%	16.3%	0.0%
10	Ultrahang Fest	Hungary	40	42.5%	45.0%	2.5%	10.0%	0.0%
11	Moogfest	USA	115	40.0%	49.6%	1.7%	7.0%	1.7%
12	Mutek Montreal	Canada	120	39.2%	46.7%	2.5%	10.0%	1.7%
13	Intonal	Sweden	54	38.9%	51.9%	1.9%	5.6%	1.9%
14	CTM	Germany	144	38.2%	45.1%	4.2%	12.5%	0.0%
15	3hd Festival	Germany	37	37.8%	37.8%	18.9%	5.4%	0.0%
16	Sustain-Release	USA	28	35.7%	46.4%	7.1%	10.7%	0.0%
17	Melt!	Germany	100	35.0%	55.0%	2.0%	7.0%	1.0%
18	Berlin Atonal	Germany	114	32.5%	51.8%	2.6%	13.2%	0.0%
19	Strange Sounds From Beyond	Netherlands	47	31.9%	59.6%	0.0%	8.5%	0.0%
20	donaufestival	Austria	45	31.1%	48.9%	2.2%	17.8%	0.0%
21	Field Maneuvers	UK	58	31.0%	65.5%	0.0%	3.4%	0.0%
22	Krake Festival	Germany	59	30.5%	54.2%	0.0%	6.8%	8.5%
23	Skanu Mezs	Latvia	23	30.4%	52.2%	0.0%	17.4%	0.0%
24	Unsound Krakow	Poland	120	30.0%	49.2%	0.0%	20.8%	0.0%
25	Rewire	Netherlands	91	29.7%	46.2%	3.3%	16.5%	4.4%
26	Kraak Festival	Belgium	22	27.3%	54.5%	0.0%	9.1%	9.1%
27	Maintenant	France	52	26.9%	73.1%	0.0%	0.0%	0.0%
28	Mutek JP	Japan	56	26.8%	58.9%	0.0%	14.3%	0.0%
29	Eufònic	Spain	45	26.7%	53.3%	2.2%	17.8%	0.0%
30	Nyege Nyege	Uganda	107	26.2%	69.2%	0.9%	2.8%	0.9%
31	TodaysArt Dekmantel Selectors	Netherlands Croatia	92 72	26.1%	62.0% 72.2%	0.0%	2.8%	3.3% 0.0%
32	Mira Festival	Spain	44	25.0%	54.5%	0.0%	20.5%	0.0%
32	Oasis	Morocco	56	25.0%	71.4%	0.0%	3.6%	0.0%
33	Mutek AR	Argentina	53	24.5%	69.8%	0.0%	5.7%	0.0%
34	Scopitone	France	37	24.3%	54.1%	2.7%	13.5%	5.4%
35	AVA	UK	58	24.1%	70.7%	0.0%	1.7%	3.4%
36	Novas Frequencias	Brazil	21	23.8%	57.1%	9.5%	9.5%	0.0%
37	Igloofest	Canada	53	22.6%	75.5%	1.9%	0.0%	0.0%
38	Elevate	Austria	58	22.4%	70.7%	1.7%	5.2%	0.0%
39	Dekmantel Festival São Paulo	Brazil	50	22.0%	78.0%	0.0%	0.0%	0.0%
40	Movement Detroit	USA	89	21.3%	76.4%	0.0%	2.2%	0.0%
41	Primavera Sound	Spain	165	21.2%	65.5%	0.6%	10.3%	2.4%
42	L.E.V. Festival	Spain	34	20.6%	67.6%	2.9%	8.8%	0.0%
43	Lovebox	UK	73	20.5%	74.0%	0.0%	5.5%	0.0%
44	Mutek Barcelona	Spain	39	20.5%	74.4%	0.0%	2.6%	2.6%
45	Lente Kabinet	Netherlands	49	20.4%	71.4%	2.0%	6.1%	0.0%
46	Mutek MX	Mexico	59	20.3%	66.1%	0.0%	11.9%	1.7%
47	Sónar	Spain	138	20.3%	73.2%	0.0%	6.5%	0.0%
48	Carnaval de Bahidorá	Mexico	50	20.0%	72.0%	0.0%	8.0%	0.0%
48	Sonica	Slovenia	25	20.0%	72.0%	0.0%	4.0%	4.0%
49	Comunite	Mexico	36	19.4%	80.6%	0.0%	0.0%	0.0%
50	Freedom Festival	Colombia	31	19.4%	74.2%	0.0%	0.0%	6.5%
51	Dekmantel Festival Amsterdam	Netherlands	114	19.3%	76.3%	0.0%	4.4%	0.0%
51	rural	Japan	57	19.3%	61.4%	0.0%	8.8%	10.5%
52	Horst	Belgium	47	19.1%	80.9%	0.0%	0.0%	0.0%
53	Bass Coast	Canada	142	19.0%	69.7%	0.0%	2.1%	9.2%
54	Synthposium	Russia	86	18.6%	69.8%	1.2%	9.3%	1.2%
55	Taicoclub	Japan	23	17.4%	60.9%	0.0%	21.7%	0.0%
56	Heart of Noise	Austria	29	17.2%	79.3%	0.0%	3.4%	0.0%
57	Crssd Festival	USA	41	17.1%	78.0%	0.0%	2.4%	2.4%
58	Together Festival	USA	54	16.7%	77.8%	0.0%	5.6%	0.0%
59	Meakusma	Belgium	92	16.3%	71.7%	0.0%	9.8%	2.2%
00	Moundonia	Peidini	32	10.070	1 1.1 /0	0.070	J.U /0	۷.۷ /۵

Rank	Festival	Country	Number of Acts	Female	Male	Non-binary	Mixed	UI*
60	Boxed Off	Ireland	39	15.4%	84.6%	0.0%	0.0%	0.0%
61	Dirty Bird Campout West	USA	69	14.5%	75.4%	0.0%	0.0%	10.1%
62	Crosstown Rebels pres. Get Lost Miami	USA	49	14.3%	85.7%	0.0%	0.0%	0.0%
63	Love Saves the Day	UK	92	14.1%	79.3%	0.0%	5.4%	1.1%
64	Lightning in a Bottle	USA	220	14.1%	71.8%	0.0%	6.8%	7.3%
65	Up To Date Festival	Poland	50	14.0%	74.0%	4.0%	4.0%	4.0%
66	Festival FORTE	Portugal	43	14.0%	67.4%	2.3%	14.0%	2.3%
66	Time Warp	Germany	43	14.0%	86.0%	0.0%	0.0%	0.0%
67	Holy Ship	USA	116	13.8%	86.2%	0.0%	0.0%	0.0%
68	Life	Ireland	102	13.7%	79.4%	1.0%	2.0%	3.9%
69	Garbicz	Poland	256	13.7%	78.1%	0.0%	8.2%	0.0%
70	Terraforma	Italy	22	13.6%	86.4%	0.0%	0.0%	0.0%
71	Nuits Sonores & European Lab Brussels	Belgium	59	13.6%	79.7%	0.0%	3.4%	3.4%
72	Strichka Festival	Ukraine	37	13.5%	86.5%	0.0%	0.0%	0.0%
73	Nördik Impakt	France	52	13.5%	73.1%	0.0%	9.6%	3.8%
74	Mamby on the Beach	USA	49	12.2%	79.6%	0.0%	8.2%	0.0%
75	Signal	Russia	58	12.1%	82.8%	0.0%	1.7%	3.4%
76	Listen Festival	Belgium	50	12.0%	84.0%	0.0%	4.0%	0.0%
77	Beatherder	UK	136	11.0%	73.5%	0.0%	14.0%	1.5%
78	Electron Festival	Switzerland	100	11.0%	86.0%	0.0%	3.0%	0.0%
79	springfestival	Austria	94	10.6%	78.7%	0.0%	3.2%	7.4%
80	Awakenings Festival	Netherlands	95	10.5%	88.4%	0.0%	1.1%	0.0%
81	Sonne Mond Sterne	Germany	167	10.2%	82.0%	0.0%	5.4%	2.4%
82	Dirty Bird Campout East	USA	61	9.8%	86.9%	0.0%	0.0%	3.3%
83	Blue Dot	UK	84	9.5%	64.3%	0.0%	25.0%	1.2%
84	Nuits Sonores	France	95	9.5%	81.1%	0.0%	5.3%	4.2%
85	4GB	Georgia	44	9.1%	86.4%	0.0%	0.0%	4.5%
85	I Love Techno Europe	France	22	9.1%	90.9%	0.0%	0.0%	0.0%
86	Fusion	Germany	386	9.1%	62.2%	0.3%	22.5%	6.0%
87	BPM Festival Portugal	Portugal	157	8.9%	89.8%	0.0%	0.0%	1.3%
88	Saturnalia	Italy	47	8.5%	61.7%	0.0%	6.4%	23.4%
89	Desert Hearts Spring	USA	36	8.3%	91.7%	0.0%	0.0%	0.0%
90	Outlook	Croatia	371	7.8%	88.7%	0.5%	1.3%	1.6%
91	Alfa Future People	Russia	79	7.6%	89.9%	0.0%	2.5%	0.0%
92	Hotbox	Ireland	55	7.3%	90.9%	0.0%	1.8%	0.0%
93	Reperkusound	France	42	7.1%	90.5%	0.0%	2.4%	0.0%
94	Apparitions Festival	Mexico	47	6.4%	87.2%	0.0%	6.4%	0.0%
95	Lunchmeat	Czech Republic	34	5.9%	67.6%	0.0%	23.5%	2.9%
96	Eclipse Festival	Canada	111	5.4%	91.0%	0.0%	3.6%	0.0%
97	Audio Garden	Ireland	52	3.8%	80.8%	0.0%	0.0%	15.4%

Ranking of festivals by highest female proportions 2019 [for festivals with at least 20 acts]

Rank	Festival	Country	Number of Acts	Female	Male	Non-binary	Mixed	UI*
1	Heroines of Sound	Germany	22	95.5%	0.0%	0.0%	4.5%	0.0%
2	Hyperreality	Austria	60	63.3%	30.0%	1.7%	5.0%	0.0%
3	Grounded Festival	Slovenia	20	55.0%	40.0%	5.0%	0.0%	0.0%
4	Mutek AR	Argentina	38	50.0%	34.2%	0.0%	13.2%	2.6%
5	FORM Arcosanti	USA	45	48.9%	44.4%	0.0%	6.7%	0.0%
6	Primavera Sound	Spain	295	44.7%	44.1%	0.0%	11.2%	0.0%
7	3hd Festival	Germany	36	44.4%	22.2%	19.4%	13.9%	0.0%
8	Novas Frequencias	Brazil	26	42.3%	46.2%	0.0%	11.5%	0.0%
9	Krake Festival	Germany	50	42.0%	44.0%	0.0%	10.0%	4.0%
10	Re-Textured	UK	48	41.7%	56.3%	0.0%	2.1%	0.0%
11	Insomnia	Norway	41	41.5%	53.7%	2.4%	2.4%	0.0%
12	LEM Festival	Spain	29	41.4%	27.6%	0.0%	31.0%	0.0%
13	Norbergfestival	Sweden	54	40.7%	53.7%	0.0%	1.9%	3.7%
14	CTM	Germany	205	40.5%	48.3%	2.4%	8.8%	0.0%
15	Sustain-Release	USA	35	40.0%	45.7%	0.0%	5.7%	8.6%
15	TodaysArt	Netherlands	35	40.0%	48.6%	0.0%	8.6%	2.9%
16	New Forms Festival	Canada	59	39.0%	35.6%	3.4%	15.3%	6.8%
17	Rewire	Netherlands	91	37.4%	45.1%	2.2%	14.3%	1.1%
18	Field Maneuvers	UK	61	36.1%	54.1%	0.0%	9.8%	0.0%
19	Horst	Belgium	60	35.0%	65.0%	0.0%	0.0%	0.0%
19	Melt!	Germany	120	35.0%	56.7%	1.7%	5.0%	1.7%
20	Maintenant	France	46	34.8%	56.5%	0.0%	6.5%	2.2%
21	Boxed Off	Ireland	21	33.3%	66.7%	0.0%	0.0%	0.0%
21	Terraforma	Italy	24	33.3%	62.5%	0.0%	4.2%	0.0%
22	Lente Kabinet	Netherlands	61	32.8%	65.6%	0.0%	1.6%	0.0%
23	Elevate	Austria	55	32.7%	52.7%	0.0%	14.5%	0.0%
24	Mira Festival	Spain	37	32.4%	37.8%	2.7%	24.3%	2.7%
25	Intonal	Sweden	63	31.7%	52.4%	0.0%	15.9%	0.0%
26	Lovebox	UK	79	31.6%	60.8%	0.0%	5.1%	2.5%
27	Oasis	Morocco	51	31.4%	66.7%	0.0%	2.0%	0.0%
28	Heart of Noise	Austria	29	31.0%	55.2%	0.0%	13.8%	0.0%
28	Sonica	Slovenia	29	31.0%	65.5%	3.4%	0.0%	0.0%
29 30	Ultrahang Fest Dekmantel Selectors	Hungary	36 74	30.6% 29.7%	58.3% 63.5%	0.0%	11.1% 5.4%	1.4%
31		Croatia USA	85	29.7%	47.1%	3.5%	7.1%	12.9%
32	Moogfest Mutek Montreal	Canada	109	29.4%	56.9%	0.0%	13.8%	0.0%
33	Scopitone	France	56	28.6%	48.2%	0.0%	12.5%	10.7%
34	AVA	UK	68	27.9%	64.7%	0.0%	1.5%	5.9%
35	Blue Dot	UK	141	27.7%	44.0%	0.0%	22.7%	5.7%
36	musikprotokoll	Austria	62	27.4%	62.9%	0.0%	9.7%	0.0%
37	Berlin Atonal	Germany	93	26.9%	55.9%	2.2%	14.0%	1.1%
38	L.E.V. Matadero	Spain	42	26.2%	64.3%	2.4%	7.1%	0.0%
39	Bass Coast	Canada	140	25.7%	72.9%	0.0%	1.4%	0.0%
40	Nyege Nyege	Uganda	149	25.7%	62.4%	1.3%	5.4%	5.4%
41	Unsound Krakow	Poland	115	25.2%	46.1%	5.2%	23.5%	0.0%
42	Les Siestes Electroniques Toulouse	France	20	25.0%	70.0%	0.0%	5.0%	0.0%
42	Sanatorium Dzwieku	Poland	24	25.0%	70.8%	0.0%	4.2%	0.0%
43	Sónar	Spain	133	24.8%	66.2%	0.0%	7.5%	1.5%
44	Eufònic	Spain	41	24.4%	65.9%	0.0%	9.8%	0.0%
45	Dekmantel Festival Amsterdam	Netherlands	150	24.0%	68.0%	0.7%	6.0%	1.3%
45	Strange Sounds From Beyond	Netherlands	25	24.0%	52.0%	0.0%	24.0%	0.0%
46	L.E.V. Festival	Spain	30	23.3%	63.3%	0.0%	13.3%	0.0%
47	Carnaval de Bahidorá	Mexico	39	23.1%	64.1%	2.6%	10.3%	0.0%
48	donaufestival	Austria	59	22.0%	44.1%	3.4%	22.0%	8.5%
49	FFKT	Japan	37	21.6%	70.3%	0.0%	5.4%	2.7%
50	Strichka Festival	Ukraine	42	21.4%	73.8%	0.0%	2.4%	2.4%
51	Listen Festival	Belgium	66	21.4%	75.8%	0.0%	1.5%	1.5%
52	Igloofest	Canada	85	21.2%	74.1%	1.2%	1.2%	2.4%
53	Fusion	Germany	315	20.6%	75.6%	0.0%	2.2%	1.6%
54	Crssd Festival	USA	49	20.6%	75.6%	0.0%	2.2%	0.0%
55	Festival FORTE	Portugal	35	20.4%	77.1%	0.0%	2.0%	0.0%
55	Mutek MX	Mexico	55	20.0%	70.9%	1.8%	7.3%	0.0%
55	Together Festival	USA	35		62.9%	8.6%	5.7%	2.9%
JJ	rogenier i estival	USA	აა	20.0%	02.9%	0.070	J.1 70	2.9%

Rank	Festival	Country	Number of Acts	Female	Male	Non-binary	Mixed	UI*
56	Electron Festival	Switzerland	97	19.6%	69.1%	0.0%	6.2%	5.2%
57	Saturnalia	Italy	46	19.6%	45.7%	2.2%	13.0%	19.6%
58	Nuits Sonores	France	133	18.8%	72.9%	0.0%	5.3%	3.0%
59	Love Saves the Day	UK	86	18.6%	75.6%	0.0%	4.7%	1.2%
59	Time Warp	Germany	43	18.6%	81.4%	0.0%	0.0%	0.0%
60	Mutek Barcelona	Spain	44	18.2%	68.2%	2.3%	11.4%	0.0%
61	Movement Detroit	USA	72	18.1%	79.2%	0.0%	2.8%	0.0%
62	Dirty Bird Campout West	USA	61	18.0%	82.0%	0.0%	0.0%	0.0%
63	Freedom Festival	Colombia	39	17.9%	82.1%	0.0%	0.0%	0.0%
64	Signal	Russia	65	16.9%	76.9%	0.0%	1.5%	4.6%
65	Life	Ireland	97	16.5%	75.3%	0.0%	2.1%	6.2%
66	Awakenings Festival	Netherlands	110	16.4%	82.7%	0.0%	0.9%	0.0%
67	I Love Techno Europe	France	25	16.0%	80.0%	0.0%	0.0%	4.0%
68	Meakusma	Belgium	101	15.8%	73.3%	0.0%	10.9%	0.0%
69	Outlook	Croatia	172	15.7%	79.1%	0.0%	1.7%	3.5%
70	Kraak Festival	Belgium	20	15.0%	55.0%	0.0%	20.0%	10.0%
71	Astropolis	France	55	14.5%	70.9%	1.8%	7.3%	5.5%
72	rural	Japan	35	14.3%	74.3%	0.0%	0.0%	11.4%
72	Skanu Mezs	Latvia	21	14.3%	76.2%	0.0%	9.5%	0.0%
73	Audio Garden	Ireland	45	13.3%	66.7%	0.0%	2.2%	17.8%
74	Lightning in a Bottle	USA	232	12.9%	72.0%	0.0%	9.5%	5.6%
75	Lunchmeat	Czech Republic	34	11.8%	70.6%	2.9%	11.8%	2.9%
76	springfestival	Austria	103	11.7%	86.4%	0.0%	1.0%	1.0%
77	Nördik Impakt	France	26	11.5%	84.6%	0.0%	3.8%	0.0%
78	Sonne Mond Sterne	Germany	155	11.0%	84.5%	0.0%	3.2%	1.3%
79	BPM Festival Portugal	Portugal	146	10.3%	85.6%	0.0%	1.4%	2.7%
80	Rainbow Disco Club	Japan	20	10.0%	90.0%	0.0%	0.0%	0.0%
81	Beatherder	UK	116	9.5%	81.0%	0.0%	6.0%	3.4%
82	Up To Date Festival	Poland	54	9.3%	83.3%	0.0%	7.4%	0.0%
83	4GB	Georgia	86	8.1%	84.9%	0.0%	0.0%	7.0%
84	Crosstown Rebels pres. Get Lost Miami	USA	51	7.8%	76.5%	0.0%	3.9%	11.8%
85	Synthposium	Russia	39	7.7%	79.5%	2.6%	5.1%	5.1%
86	Holy Ship	USA	123	6.5%	89.4%	0.0%	0.0%	4.1%
87	Alfa Future People	Russia	63	6.3%	92.1%	0.0%	1.6%	0.0%
88	Desert Hearts Spring	USA	33	6.1%	93.9%	0.0%	0.0%	0.0%
89	Reperkusound	France	72	5.6%	79.2%	2.8%	8.3%	4.2%
90	Apparitions Festival	Mexico	40	5.0%	85.0%	0.0%	2.5%	7.5%
91	Hotbox	Ireland	50	4.0%	94.0%	0.0%	2.0%	0.0%

Appendix 5: Ranking of festivals by highest male proportion for 2017, 2018 and 2019 [only festivals with 20 or more acts]

Ranking of festivals by highest male proportions 2017 [for festivals with at least 20 acts]

2 3 4 5 6 7 8 9 10 11 12 13 14 15	AGB Apparitions Festival Freedom Festival Up To Date Festival Voltt Festival Desert Hearts Spring Dekmantel Selectors Rainbow Disco Club BPM Festival Portugal I Love Techno Europe	Georgia Mexico Colombia Poland Netherlands USA Croatia Japan	46 37 35 49 28 41 76	0.0% 2.7% 2.9% 4.1%	100.0% 94.6% 94.3% 93.9%	0.0% 0.0% 0.0%	0.0%	0.0%
3 4 5 6 7 8 9 10 11 12 13 14 15	Freedom Festival Up To Date Festival Voltt Festival Desert Hearts Spring Dekmantel Selectors Rainbow Disco Club BPM Festival Portugal I Love Techno Europe	Colombia Poland Netherlands USA Croatia Japan	35 49 28 41	2.9% 4.1%	94.3%			
4 5 6 7 8 9 10 11 12 13 14 15	Up To Date Festival Voltt Festival Desert Hearts Spring Dekmantel Selectors Rainbow Disco Club BPM Festival Portugal I Love Techno Europe	Poland Netherlands USA Croatia Japan	49 28 41	4.1%		0.0%	0.00/	
5 6 7 8 9 10 11 12 13 14	Voltt Festival Desert Hearts Spring Dekmantel Selectors Rainbow Disco Club BPM Festival Portugal I Love Techno Europe	Netherlands USA Croatia Japan	28 41		O3 O0/		0.0%	2.9%
6 7 8 9 10 11 12 13 14 15	Desert Hearts Spring Dekmantel Selectors Rainbow Disco Club BPM Festival Portugal I Love Techno Europe	USA Croatia Japan	41	7 40/		0.0%	2.0%	0.0%
7 8 9 10 11 12 13 14	Dekmantel Selectors Rainbow Disco Club BPM Festival Portugal I Love Techno Europe	Croatia Japan		7.1%	92.9%	0.0%	0.0%	0.0%
8 9 10 11 12 13 14	Rainbow Disco Club BPM Festival Portugal I Love Techno Europe	Japan	76	4.9%	92.7%	0.0%	2.4%	0.0%
9 10 11 12 13 14	BPM Festival Portugal I Love Techno Europe	· · · · · · · · · · · · · · · · · · ·		7.9%	92.1%	0.0%	0.0%	0.0%
10 11 12 13 14 15	I Love Techno Europe	Dantonal	24	8.3%	91.7%	0.0%	0.0%	0.0%
11 12 13 14 15	<u>'</u>	Portugal	181	8.3%	91.2%	0.0%	0.0%	0.6%
12 13 14 15	Dirty Dird Commont Mart	France	22	9.1%	90.9%	0.0%	0.0%	0.0%
13 14 15	Dirty Bird Campout West	USA	52	7.7%	90.4%	0.0%	1.9%	0.0%
14 15	Listen Festival	Belgium	51	7.8%	90.2%	0.0%	2.0%	0.0%
15	Reperkusound	France	49	6.1%	89.8%	0.0%	4.1%	0.0%
	BPM Festival	Mexico	468	7.7%	89.7%	0.0%	0.6%	1.9%
	Holy Ship	USA	142	9.2%	89.4%	0.0%	1.4%	0.0%
16	Sonne Mond Sterne	Germany	75	8.0%	89.3%	0.0%	2.7%	0.0%
17	Alfa Future People	Russia	102	7.8%	89.2%	0.0%	2.9%	0.0%
18	L.E.V. Festival	Spain	46	4.3%	89.1%	0.0%	6.5%	0.0%
19	Outlook	Croatia	280	10.4%	87.9%	0.0%	1.4%	0.4%
20	Time Warp	Germany	41	12.2%	87.8%	0.0%	0.0%	0.0%
21	springfestival	Austria	47	8.5%	87.2%	0.0%	4.3%	0.0%
22	The Chosen Few Djs	USA	31	12.9%	87.1%	0.0%	0.0%	0.0%
23	Crssd Festival	USA	45	8.9%	86.7%	0.0%	4.4%	0.0%
24	What The Festival	USA	112	8.9%	86.6%	0.0%	4.5%	0.0%
25	Movement Detroit	USA	113	9.7%	85.8%	0.0%	4.4%	0.0%
26	Horst	Belgium	28	10.7%	85.7%	0.0%	3.6%	0.0%
27	Comunite	Mexico	40	12.5%	85.0%	0.0%	2.5%	0.0%
28	Electron Festival	Switzerland	73	9.6%	84.9%	1.4%	4.1%	0.0%
29	Nuits Sonores	France	161	11.8%	83.9%	0.0%	4.3%	0.0%
30	Dekmantel Festival Amsterdam	Netherlands	101	12.9%	83.2%	0.0%	4.0%	0.0%
31	Awakenings Festival	Netherlands	112	15.2%	83.0%	0.0%	1.8%	0.0%
32	Life	Ireland	131	9.9%	82.4%	0.0%	1.5%	6.1%
33	Strichka Festival	Ukraine	28	17.9%	82.1%	0.0%	0.0%	0.0%
34	Oasis	Morocco	44	15.9%	81.8%	0.0%	2.3%	0.0%
35	Audio Garden	Ireland	46	6.5%	80.4%	0.0%	0.0%	13.0%
	Love Saves the Day	UK	101	13.9%	80.2%	0.0%	5.9%	0.0%
	Festival FORTE	Portugal	35	17.1%	80.0%	0.0%	2.9%	0.0%
37	Geometry of Now	Russia	30	6.7%	80.0%	0.0%	13.3%	0.0%
38	Dekmantel Festival São Paulo	Brazil	54	20.4%	79.6%	0.0%	0.0%	0.0%
39	Bass Coast	Canada	120	12.5%	79.2%	0.0%	3.3%	5.0%
	Unsound Kazan	Russia	24	12.5%	79.2%	0.0%	8.3%	0.0%
	Garbicz	Poland	190	13.2%	78.9%	0.0%	7.9%	0.0%
	Mira Festival	Spain	38	7.9%	78.9%	0.0%	10.5%	2.6%
	Mamby on the Beach	USA	61	16.4%	78.7%	0.0%	4.9%	0.0%
	Together Festival	USA	32	21.9%	78.1%	0.0%	0.0%	0.0%
	Carnaval de Bahidorá	Mexico	36	16.7%	77.8%	0.0%	5.6%	0.0%
	Sanatorium Dzwieku	Poland	35	22.9%	77.1%	0.0%	0.0%	0.0%
	Lente Kabinet	Netherlands	26	19.2%	76.9%	0.0%	3.8%	0.0%
	Saturnalia	Italy	34	8.8%	76.5%	0.0%	5.9%	8.8%
	Mutek AR	Argentina	38	13.2%	76.3%	0.0%	10.5%	0.0%
	Présence Électronique	France	21	23.8%	76.2%	0.0%	0.0%	0.0%
	Terraforma	Italy	21	23.8%	76.2%	0.0%	0.0%	0.0%
	Heart of Noise	Austria	25	24.0%	76.0%	0.0%	0.0%	0.0%
	rural	Japan	50	14.0%	76.0%	2.0%	2.0%	6.0%
	Boxed Off	Ireland	37	10.8%	75.7%	0.0%	2.7%	10.8%
	Lovebox	UK	63	11.1%	74.6%	0.0%	11.1%	3.2%
	donaufestival	Austria	47	17.0%	74.6%	0.0%	8.5%	0.0%
	Taicoclub	Japan	23	8.7%	73.9%	4.3%	13.0%	0.0%
	Sónar Närdik Impakt	Spain	126	21.4%	73.8%	0.0%	4.8%	0.0%
	Nördik Impakt Primavera Sound	France Spain	53 192	20.8%	73.6% 73.4%	0.0%	1.9%	3.8% 0.0%

*Unidentified

Rank	Festival	Country	Number of Acts	Female	Male	Non-binary	Mixed	UI*
57	AVA	UK	45	17.8%	73.3%	8.9%	0.0%	0.0%
58	Elevate	Austria	52	17.3%	73.1%	0.0%	9.6%	0.0%
59	Lightning in a Bottle	USA	105	13.3%	72.4%	0.0%	14.3%	0.0%
60	Nyege Nyege	Uganda	83	12.0%	72.3%	0.0%	2.4%	13.3%
61	Scopitone	France	43	18.6%	72.1%	0.0%	4.7%	4.7%
62	Mutek MX	Mexico	50	20.0%	72.0%	2.0%	6.0%	0.0%
63	Melt!	Germany	110	23.6%	71.8%	0.0%	3.6%	0.9%
64	Mutek Montreal	Canada	106	18.9%	71.7%	0.9%	7.5%	0.9%
65	Field Maneuvers	UK	59	23.7%	71.2%	0.0%	5.1%	0.0%
66	Meakusma	Belgium	86	18.6%	70.9%	0.0%	5.8%	4.7%
67	Mutek JP	Japan	29	10.3%	69.0%	0.0%	20.7%	0.0%
68	Rewire	Netherlands	74	18.9%	68.9%	0.0%	10.8%	1.4%
69	Strange Sounds From Beyond	Netherlands	22	27.3%	68.2%	0.0%	4.5%	0.0%
70	Day for Night	USA	69	23.2%	68.1%	0.0%	7.2%	1.4%
71	City Sonic	Belgium	81	28.4%	67.9%	0.0%	3.7%	0.0%
72	Berlin Atonal	Germany	98	20.4%	66.3%	0.0%	9.2%	4.1%
73	FYF Fest	USA	68	23.5%	66.2%	0.0%	8.8%	1.5%
74	Kraak Festival	Belgium	23	17.4%	65.2%	0.0%	13.0%	4.3%
75	Mutek Barcelona	Spain	25	28.0%	64.0%	0.0%	8.0%	0.0%
76	Igloofest	Canada	140	29.3%	63.6%	0.0%	5.7%	1.4%
77	Lunchmeat	Czech Republic	30	13.3%	63.3%	0.0%	20.0%	3.3%
78	Krake Festival	Germany	56	26.8%	62.5%	0.0%	8.9%	1.8%
79	FORM Arcosanti	USA	37	29.7%	62.2%	0.0%	8.1%	0.0%
80	Sustain-Release	USA	26	38.5%	61.5%	0.0%	0.0%	0.0%
81	TodaysArt	Netherlands	43	25.6%	60.5%	0.0%	11.6%	2.3%
82	STRP	Netherlands	64	35.9%	59.4%	0.0%	4.7%	0.0%
83	Insomnia	Norway	26	26.9%	57.7%	0.0%	15.4%	0.0%
84	Moogfest	USA	88	34.1%	56.8%	0.0%	9.1%	0.0%
85	New Forms Festival	Canada	31	35.5%	54.8%	0.0%	9.7%	0.0%
86	Unsound Krakow	Poland	89	29.2%	53.9%	0.0%	15.7%	1.1%
87	MEM	Spain	31	19.4%	51.6%	0.0%	25.8%	3.2%
88	Eufònic	Spain	24	20.8%	50.0%	0.0%	29.2%	0.0%
89	CTM	Germany	125	42.4%	48.8%	3.2%	5.6%	0.0%
90	LEM Festival	Spain	23	17.4%	47.8%	0.0%	34.8%	0.0%
91	Maintenant	France	61	32.8%	47.5%	0.0%	6.6%	13.1%
92	Hyperreality	Austria	80	40.0%	46.3%	5.0%	8.8%	0.0%
93	Ultrahang Fest	Hungary	39	46.2%	46.2%	0.0%	5.1%	2.6%
94	Intonal	Sweden	41	53.7%	41.5%	0.0%	4.9%	0.0%
95	Norbergfestival	Sweden	60	48.3%	38.3%	5.0%	8.3%	0.0%
96	Wysing Polyphonic	UK	27	51.9%	37.0%	3.7%	7.4%	0.0%
97	Cynetart	Germany	22	36.4%	36.4%	0.0%	13.6%	13.6%
98	3hd Festival	Germany	39	64.1%	12.8%	20.5%	2.6%	0.0%
99	Heroines of Sound	Germany	20	95.0%	0.0%	0.0%	5.0%	0.0%

Ranking of festivals by highest male proportions 2018 [for festivals with at least 20 acts]

Rank	Festival	Country	Number of Acts	Female	Male	Non-binary	Mixed	UI*
1	Desert Hearts Spring	USA	36	8.3%	91.7%	0.0%	0.0%	0.0%
2	Eclipse Festival	Canada	111	5.4%	91.0%	0.0%	3.6%	0.0%
3	Hotbox	Ireland	55	7.3%	90.9%	0.0%	1.8%	0.0%
3	I Love Techno Europe	France	22	9.1%	90.9%	0.0%	0.0%	0.0%
4	Reperkusound	France	42	7.1%	90.5%	0.0%	2.4%	0.0%
5	Alfa Future People	Russia	79	7.6%	89.9%	0.0%	2.5%	0.0%
6	BPM Festival Portugal	Portugal	157	8.9%	89.8%	0.0%	0.0%	1.3%
7	Outlook	Croatia	371	7.8%	88.7%	0.5%	1.3%	1.6%
8	Awakenings Festival	Netherlands	95	10.5%	88.4%	0.0%	1.1%	0.0%
9	Apparitions Festival	Mexico	47	6.4%	87.2%	0.0%	6.4%	0.0%
10	Dirty Bird Campout East	USA	61	9.8%	86.9%	0.0%	0.0%	3.3%
11	Strichka Festival	Ukraine	37	13.5%	86.5%	0.0%	0.0%	0.0%
12	4GB	Georgia	44	9.1%	86.4%	0.0%	0.0%	4.5%
12	Terraforma	Italy	22	13.6%	86.4%	0.0%	0.0%	0.0%
13	Holy Ship	USA	116	13.8%	86.2%	0.0%	0.0%	0.0%
14	Time Warp	Germany	43	14.0%	86.0%	0.0%	0.0%	0.0%
15	Electron Festival	Switzerland	100	11.0%	86.0%	0.0%	3.0%	0.0%
16	Crosstown Rebels pres. Get Lost Miami	USA	49	14.3%	85.7%	0.0%	0.0%	0.0%
17	Boxed Off	Ireland	39	15.4%	84.6%	0.0%	0.0%	0.0%
18	Listen Festival	Belgium	50	12.0%	84.0%	0.0%	4.0%	0.0%
19	Signal	Russia	58	12.1%	82.8%	0.0%	1.7%	3.4%
20	Sonne Mond Sterne	Germany	167	10.2%	82.0%	0.0%	5.4%	2.4%
21	Nuits Sonores	France	95	9.5%	81.1%	0.0%	5.3%	4.2%
22	Horst	Belgium	47	19.1%	80.9%	0.0%	0.0%	0.0%
23	Audio Garden	Ireland	52	3.8%	80.8%	0.0%	0.0%	15.4%
24	Comunite	Mexico	36	19.4%	80.6%	0.0%	0.0%	0.0%
25	Nuits Sonores & European Lab Brussels	Belgium	59	13.6%	79.7%	0.0%	3.4%	3.4%
26	Mamby on the Beach	USA	49	12.2%	79.6%	0.0%	8.2%	0.0%
27	Life	Ireland	102	13.7%	79.4%	1.0%	2.0%	3.9%
28	Love Saves the Day	UK	92	14.1%	79.3%	0.0%	5.4%	1.1%
29	Heart of Noise	Austria	29	17.2%	79.3%	0.0%	3.4%	0.0%
30	springfestival	Austria	94	10.6%	78.7%	0.0%	3.2%	7.4%
31	Garbicz	Poland	256	13.7%	78.1%	0.0%	8.2%	0.0%
32	Crssd Festival	USA	41	17.1%	78.0%	0.0%	2.4%	2.4%
33	Dekmantel Festival São Paulo	Brazil	50	22.0%	78.0%	0.0%	0.0%	0.0%
34	Together Festival	USA	54	16.7%	77.8%	0.0%	5.6%	0.0%
35	Movement Detroit	USA	89	21.3%	76.4%	0.0%	2.2%	0.0%
36					76.4%	0.0%	4.4%	
	Dekmantel Festival Amsterdam	Netherlands	114	19.3%				0.0%
37	Igloofest Dirty Bird Campout West	Canada	53	22.6%	75.5%	1.9%	0.0%	0.0%
38	, ,	USA	69	14.5%	75.4%	0.0%	0.0%	10.1%
39	Mutek Barcelona	Spain	39	20.5%	74.4%	0.0%	2.6%	2.6%
40	Freedom Festival	Colombia	31	19.4%	74.2%	0.0%	0.0%	6.5%
41	Up To Date Festival	Poland	50	14.0%	74.0%	4.0%	4.0%	4.0%
42	Lovebox	UK	73	20.5%	74.0%	0.0%	5.5%	0.0%
43	Beatherder	UK	136	11.0%	73.5%	0.0%	14.0%	1.5%
44	Sónar	Spain	138	20.3%	73.2%	0.0%	6.5%	0.0%
45	Maintenant	France	52	26.9%	73.1%	0.0%	0.0%	0.0%
45	Nördik Impakt	France	52	13.5%	73.1%	0.0%	9.6%	3.8%
46	Dekmantel Selectors	Croatia	72	25.0%	72.2%	0.0%	2.8%	0.0%
47	Carnaval de Bahidorá	Mexico	50	20.0%	72.0%	0.0%	8.0%	0.0%
47	Sonica	Slovenia	25	20.0%	72.0%	0.0%	4.0%	4.0%
48	Lightning in a Bottle	USA	220	14.1%	71.8%	0.0%	6.8%	7.3%
49	Meakusma	Belgium	92	16.3%	71.7%	0.0%	9.8%	2.2%
50	Lente Kabinet	Netherlands	49	20.4%	71.4%	2.0%	6.1%	0.0%
50	Oasis	Morocco	56	25.0%	71.4%	0.0%	3.6%	0.0%
51	AVA	UK	58	24.1%	70.7%	0.0%	1.7%	3.4%
51	Elevate	Austria	58	22.4%	70.7%	1.7%	5.2%	0.0%
52	Mutek AR	Argentina	53	24.5%	69.8%	0.0%	5.7%	0.0%
53	Synthposium	Russia	86	18.6%	69.8%	1.2%	9.3%	1.2%
54	Bass Coast	Canada	142	19.0%	69.7%	0.0%	2.1%	9.2%
55	Nyege Nyege	Uganda	107	26.2%	69.2%	0.9%	2.8%	0.9%
56	L.E.V. Festival	Spain	34	20.6%	67.6%	2.9%	8.8%	0.0%
		•						

Rank	Festival	Country	Number of Acts	Female	Male	Non-binary	Mixed	UI*
57	Festival FORTE	Portugal	43	14.0%	67.4%	2.3%	14.0%	2.3%
58	Mutek MX	Mexico	59	20.3%	66.1%	0.0%	11.9%	1.7%
59	Field Maneuvers	UK	58	31.0%	65.5%	0.0%	3.4%	0.0%
60	Primavera Sound	Spain	165	21.2%	65.5%	0.6%	10.3%	2.4%
61	Blue Dot	UK	84	9.5%	64.3%	0.0%	25.0%	1.2%
62	Fusion	Germany	386	9.1%	62.2%	0.3%	22.5%	6.0%
63	TodaysArt	Netherlands	92	26.1%	62.0%	0.0%	8.7%	3.3%
64	Saturnalia	Italy	47	8.5%	61.7%	0.0%	6.4%	23.4%
65	rural	Japan	57	19.3%	61.4%	0.0%	8.8%	10.5%
66	Taicoclub	Japan	23	17.4%	60.9%	0.0%	21.7%	0.0%
67	Strange Sounds From Beyond	Netherlands	47	31.9%	59.6%	0.0%	8.5%	0.0%
68	Mutek JP	Japan	56	26.8%	58.9%	0.0%	14.3%	0.0%
69	Novas Frequencias	Brazil	21	23.8%	57.1%	9.5%	9.5%	0.0%
70	Melt!	Germany	100	35.0%	55.0%	2.0%	7.0%	1.0%
70	Unsound Adelaide	Australia	20	45.0%	55.0%	0.0%	0.0%	0.0%
71	Kraak Festival	Belgium	22	27.3%	54.5%	0.0%	9.1%	9.1%
71	Mira Festival	Spain	44	25.0%	54.5%	0.0%	20.5%	0.0%
72	Krake Festival	Germany	59	30.5%	54.2%	0.0%	6.8%	8.5%
73	S3kt0r UFO - 30 Jahre Techno	Germany	24	45.8%	54.2%	0.0%	0.0%	0.0%
74	Scopitone	France	37	24.3%	54.1%	2.7%	13.5%	5.4%
75	Eufònic	Spain	45	26.7%	53.3%	2.2%	17.8%	0.0%
76	Skanu Mezs	Latvia	23	30.4%	52.2%	0.0%	17.4%	0.0%
77	Intonal	Sweden	54	38.9%	51.9%	1.9%	5.6%	1.9%
78	Berlin Atonal	Germany	114	32.5%	51.8%	2.6%	13.2%	0.0%
79	Moogfest	USA	115	40.0%	49.6%	1.7%	7.0%	1.7%
80	Unsound Krakow	Poland	120	30.0%	49.2%	0.0%	20.8%	0.0%
81	donaufestival	Austria	45	31.1%	48.9%	2.2%	17.8%	0.0%
82	Mutek Montreal	Canada	120	39.2%	46.7%	2.5%	10.0%	1.7%
83	Sustain-Release	USA	28	35.7%	46.4%	7.1%	10.7%	0.0%
84	Rewire	Netherlands	91	29.7%	46.2%	3.3%	16.5%	4.4%
85	CTM	Germany	144	38.2%	45.1%	4.2%	12.5%	0.0%
86	Ultrahang Fest	Hungary	40	42.5%	45.0%	2.5%	10.0%	0.0%
87	Insomnia	Norway	30	50.0%	43.3%	6.7%	0.0%	0.0%
88	Grounded Festival	Slovenia	21	52.4%	42.9%	4.8%	0.0%	0.0%
89	Norbergfestival	Sweden	65	44.6%	40.0%	1.5%	13.8%	0.0%
90	3hd Festival	Germany	37	37.8%	37.8%	18.9%	5.4%	0.0%
91	FORM Arcosanti	USA	39	46.2%	35.9%	5.1%	12.8%	0.0%
92	Hyperreality	Austria	43	44.2%	32.6%	7.0%	16.3%	0.0%
93	Wysing Polyphonic	UK	22	77.3%	9.1%	9.1%	4.5%	0.0%
94	Heroines of Sound	Germany	21	85.7%	0.0%	9.5%	4.8%	0.0%

Ranking of festivals by highest male proportions 2019 [for festivals with at least 20 acts]

Rank	Festival	Country	Number of Acts	Female	Male	Non-binary	Mixed	UI*
1	Hotbox	Ireland	50	4.0%	94.0%	0.0%	2.0%	0.0%
2	Desert Hearts Spring	USA	33	6.1%	93.9%	0.0%	0.0%	0.0%
3	Alfa Future People	Russia	63	6.3%	92.1%	0.0%	1.6%	0.0%
4	Rainbow Disco Club	Japan	20	10.0%	90.0%	0.0%	0.0%	0.0%
5	Holy Ship	USA	123	6.5%	89.4%	0.0%	0.0%	4.1%
6	springfestival	Austria	103	11.7%	86.4%	0.0%	1.0%	1.0%
7	BPM Festival Portugal	Portugal	146	10.3%	85.6%	0.0%	1.4%	2.7%
8	Apparitions Festival	Mexico	40	5.0%	85.0%	0.0%	2.5%	7.5%
9	4GB Nördik Impakt	Georgia	86 26	8.1%	84.9%	0.0%	0.0%	7.0%
10	Sonne Mond Sterne	France	155	11.5%	84.6% 84.5%	0.0%	3.2%	0.0%
12	Up To Date Festival	Germany Poland	54	9.3%	83.3%	0.0%	7.4%	0.0%
13	Awakenings Festival	Netherlands	110	16.4%	82.7%	0.0%	0.9%	0.0%
14	Freedom Festival	Colombia	39	17.9%	82.1%	0.0%	0.0%	0.0%
15	Dirty Bird Campout West	USA	61	18.0%	82.0%	0.0%	0.0%	0.0%
16	Time Warp	Germany	43	18.6%	81.4%	0.0%	0.0%	0.0%
17	Beatherder	UK	116	9.5%	81.0%	0.0%	6.0%	3.4%
18	I Love Techno Europe	France	25	16.0%	80.0%	0.0%	0.0%	4.0%
19	Synthposium	Russia	39	7.7%	79.5%	2.6%	5.1%	5.1%
20	Movement Detroit	USA	72	18.1%	79.2%	0.0%	2.8%	0.0%
20	Reperkusound	France	72	5.6%	79.2%	2.8%	8.3%	4.2%
21	Outlook	Croatia	172	15.7%	79.1%	0.0%	1.7%	3.5%
22	Crssd Festival	USA	49	20.4%	77.6%	0.0%	2.0%	0.0%
23	Festival FORTE	Portugal	35	20.0%	77.1%	0.0%	2.9%	0.0%
24	Signal	Russia	65	16.9%	76.9%	0.0%	1.5%	4.6%
25	Crosstown Rebels pres. Get Lost Miami	USA	51	7.8%	76.5%	0.0%	3.9%	11.8%
26	Skanu Mezs	Latvia	21	14.3%	76.2%	0.0%	9.5%	0.0%
27	Listen Festival	Belgium	66	21.2%	75.8%	0.0%	1.5%	1.5%
28	Love Saves the Day	UK	86	18.6%	75.6%	0.0%	4.7%	1.2%
29	Fusion	Germany	315	20.6%	75.6%	0.0%	2.2%	1.6%
30	Life	Ireland	97	16.5%	75.3%	0.0%	2.1%	6.2%
31	rural	Japan	35	14.3%	74.3%	0.0%	0.0%	11.4%
32	Igloofest	Canada	85	21.2%	74.1%	1.2%	1.2%	2.4%
33	Strichka Festival	Ukraine	42	21.4%	73.8%	0.0%	2.4%	2.4%
34	Meakusma	Belgium	101	15.8%	73.3%	0.0%	10.9%	0.0%
35	Nuits Sonores	France	133	18.8%	72.9%	0.0%	5.3%	3.0%
36	Bass Coast	Canada	140	25.7%	72.9%	0.0%	1.4%	0.0%
37	Lightning in a Bottle	USA	232	12.9%	72.0%	0.0%	9.5%	5.6%
38	Astropolis	France	55	14.5%	70.9%	1.8%	7.3%	5.5%
38	Mutek MX	Mexico	55	20.0%	70.9%	1.8%	7.3%	0.0%
39	Sanatorium Dzwieku	Poland	24	25.0%	70.8%	0.0%	4.2%	0.0%
40	Lunchmeat	Czech Republic	34	11.8%	70.6%	2.9%	11.8%	2.9%
41	FFKT	Japan _	37	21.6%	70.3%	0.0%	5.4%	2.7%
42	Les Siestes Electroniques Toulouse	France	20	25.0%	70.0%	0.0%	5.0%	0.0%
43	Electron Festival	Switzerland	97	19.6%	69.1%	0.0%	6.2%	5.2%
44	Mutek Barcelona	Spain	44	18.2%	68.2%	2.3%	11.4%	0.0%
45	Dekmantel Festival Amsterdam	Netherlands	150	24.0%	68.0%	0.7%	6.0%	1.3%
46	Audio Garden	Ireland	45	13.3%	66.7%	0.0%	2.2%	17.8%
46	Boxed Off	Ireland	21	33.3%	66.7%	0.0%	0.0%	0.0%
46	Oasis	Morocco	51	31.4%	66.7%	0.0%	2.0%	0.0%
47	Sónar Eufònic	Spain	133	24.8%	66.2%	0.0%	7.5%	1.5%
48 49	Lente Kabinet	Spain Netherlands	41 61	24.4% 32.8%	65.9% 65.6%	0.0%	9.8%	0.0%
50	Sonica	Slovenia	29	31.0%	65.5%	3.4%	0.0%	0.0%
51	Horst	Belgium	60	35.0%	65.0%	0.0%	0.0%	0.0%
52	AVA	UK	68	27.9%	64.7%	0.0%	1.5%	5.9%
53	L.E.V. Matadero	Spain	42	26.2%	64.3%	2.4%	7.1%	0.0%
54	Carnaval de Bahidorá	Mexico	39	23.1%	64.1%	2.6%	10.3%	0.0%
55	Dekmantel Selectors	Croatia	74	29.7%	63.5%	0.0%	5.4%	1.4%
56	L.E.V. Festival	Spain	30	23.3%	63.3%	0.0%	13.3%	0.0%
57	musikprotokoll	Austria	62	27.4%	62.9%	0.0%	9.7%	0.0%
58	Together Festival	USA	35	20.0%	62.9%	8.6%	5.7%	2.9%
59	Terraforma	Italy	24	33.3%	62.5%	0.0%	4.2%	0.0%
		,		33.370	32.070	0.0,0	/5	0.070

Rank	Festival	Country	Number of Acts	Female	Male	Non-binary	Mixed	UI*
60	Nyege Nyege	Uganda	149	25.5%	62.4%	1.3%	5.4%	5.4%
61	Lovebox	UK	79	31.6%	60.8%	0.0%	5.1%	2.5%
62	Ultrahang Fest	Hungary	36	30.6%	58.3%	0.0%	11.1%	0.0%
63	Mutek Montreal	Canada	109	29.4%	56.9%	0.0%	13.8%	0.0%
64	Melt!	Germany	120	35.0%	56.7%	1.7%	5.0%	1.7%
65	Maintenant	France	46	34.8%	56.5%	0.0%	6.5%	2.2%
66	Re-Textured	UK	48	41.7%	56.3%	0.0%	2.1%	0.0%
67	Berlin Atonal	Germany	93	26.9%	55.9%	2.2%	14.0%	1.1%
68	Heart of Noise	Austria	29	31.0%	55.2%	0.0%	13.8%	0.0%
69	Kraak Festival	Belgium	20	15.0%	55.0%	0.0%	20.0%	10.0%
70	Field Maneuvers	UK	61	36.1%	54.1%	0.0%	9.8%	0.0%
71	Norbergfestival	Sweden	54	40.7%	53.7%	0.0%	1.9%	3.7%
72	Insomnia	Norway	41	41.5%	53.7%	2.4%	2.4%	0.0%
73	Elevate	Austria	55	32.7%	52.7%	0.0%	14.5%	0.0%
74	Intonal	Sweden	63	31.7%	52.4%	0.0%	15.9%	0.0%
75	Strange Sounds From Beyond	Netherlands	25	24.0%	52.0%	0.0%	24.0%	0.0%
76	TodaysArt	Netherlands	35	40.0%	48.6%	0.0%	8.6%	2.9%
77	CTM	Germany	205	40.5%	48.3%	2.4%	8.8%	0.0%
78	Scopitone	France	56	28.6%	48.2%	0.0%	12.5%	10.7%
79	Moogfest	USA	85	29.4%	47.1%	3.5%	7.1%	12.9%
80	Novas Frequencias	Brazil	26	42.3%	46.2%	0.0%	11.5%	0.0%
81	Unsound Krakow	Poland	115	25.2%	46.1%	5.2%	23.5%	0.0%
82	Sustain-Release	USA	35	40.0%	45.7%	0.0%	5.7%	8.6%
83	Saturnalia	Italy	46	19.6%	45.7%	2.2%	13.0%	19.6%
84	Rewire	Netherlands	91	37.4%	45.1%	2.2%	14.3%	1.1%
85	FORM Arcosanti	USA	45	48.9%	44.4%	0.0%	6.7%	0.0%
86	donaufestival	Austria	59	22.0%	44.1%	3.4%	22.0%	8.5%
86	Primavera Sound	Spain	295	44.7%	44.1%	0.0%	11.2%	0.0%
87	Krake Festival	Germany	50	42.0%	44.0%	0.0%	10.0%	4.0%
88	Blue Dot	UK	141	27.7%	44.0%	0.0%	22.7%	5.7%
89	Grounded Festival	Slovenia	20	55.0%	40.0%	5.0%	0.0%	0.0%
90	Mira Festival	Spain	37	32.4%	37.8%	2.7%	24.3%	2.7%
91	New Forms Festival	Canada	59	39.0%	35.6%	3.4%	15.3%	6.8%
92	Mutek AR	Argentina	38	50.0%	34.2%	0.0%	13.2%	2.6%
93	Hyperreality	Austria	60	63.3%	30.0%	1.7%	5.0%	0.0%
94	LEM Festival	Spain	29	41.4%	27.6%	0.0%	31.0%	0.0%
95	3hd Festival	Germany	36	44.4%	22.2%	19.4%	13.9%	0.0%
96	Heroines of Sound	Germany	22	95.5%	0.0%	0.0%	4.5%	0.0%